CITY OF ASTORIA, OREGON AND ASTORIA DEVELOPMENT COMMISSION

ADOPTED BUDGET

YEAR BEGINNING JULY 1, 2019

CITY OF ASTORIA, OREGON

Adopted Budget Document

Year Beginning July 1, 2019

Prepared by:

Brett Estes City Manager Budget Officer

CITY OF ASTORIA, OREGON Adopted Budget Year Beginning July 1, 2019

TABLE OF CONTENTS

INTRODUCTORY SECTION

PAGE

Title Page	
Table of Contents	
Organizational Chart	i
List of City Officials	ii
Budget Officer's Message	

BUDGET SECTION

ALL FUNDS:	
Summary of Requirements	1

GENERAL FUND:

Resource & Requirements	4
Resources (graph)	5
Requirements (graph)	
Summary of Expenditures	
Expenditures (by department):	
City Council	10
City Manager	12

Orly Manager	
Municipal Court	14
Finance	
City Attorney	
Community Development	
City Hall	
Non-Departmental - Unallocated	
Fire	
Police	
Library	
·	

SPECIAL REVENUE FUNDS:

CAPITAL IMPROVEMENT FUND: Resources & Requirements Fund # 102	32
	02
UNEMPLOYMENT FUND: Resources & Requirements Fund # 104	34
REVOLVING LOAN FUND:	
Resources & Requirements Fund # 122	36

SPECIAL REVENUE FUNDS: (continued)

COMMUNITY DEVELOPMENT BLOCK GRANT FUND: Resources & Requirements Fund # 125
BUILDING INSPECTION FUND: Resources & Requirements Fund # 12840
EMERGENCY COMMUNICATIONS FUND: Resources & Requirements Fund # 13242
COMMUNITY POLICING FUND: Resources & Requirements Fund # 13644
PARKS PROJECT FUND: Resources & Requirements Fund # 146
MARITIME MEMORIAL FUND: Resources & Requirements Fund # 14848
PARKS OPERATION FUND: Resource & Requirements Fund # 15850 Summary of Expenditures Fund # 15851
Expenditures (by department): Aquatic
ASTORIA ROAD DISTRICT FUND: Resources & Requirements Fund # 17059
STATE TAX STREET FUND: Resources & Requirements Fund # 17261
TRAILS RESERVE FUND: Resources & Requirements Fund # 17463
PUBLIC WORKS IMPROVEMENT FUND: Resources & Requirements Fund # 17665
PUBLIC WORKS CAPITAL RESERVE FUND: Resources & Requirements Fund # 17867
COMBINED SEWER OVERFLOW (CSO) FUND: Resources & Requirements – Phase 4 Y12004 Fund #18469

SPECIAL REVENUE FUNDS: (continued)

WATERFRONT BRIDGES REPLACEMENT PROJECT FUND: Resources & Requirements Fund # 190	71
LOCAL IMPROVEMENT DEBT SERVICE FUND: Resources and Requirements Fund # 250	73
EAST ASTORIA WATERLINE DEBT SERVICE FUND: Resources & Requirements Fund # 265	75
7TH STREET DOCK LOCAL IMPROVEMENT DEBT SERVICE FUND: Resources & Requirements Fund # 267	77
COMBINED SEWER OVERFLOW (CSO) DEBT SERVICE FUND: Resources & Requirements Fund # 270	79
ENTERPRISE FUNDS:	
PUBLIC WORKS FUND: Resource & Requirements Fund # 301 Resources (graph) Requirements (graph) Summary of Expenditures	82 83
Expenditures (by department): Engineering Shop & Yard Streets Sanitation Sewer Stormwater Water	88 90 92 94 96
CEMETERY FUND: Resources & Requirements Fund # 325	100
17TH STREET DOCK FUND: Resources & Requirements Fund # 330	102

FIDUCIARY FUNDS:

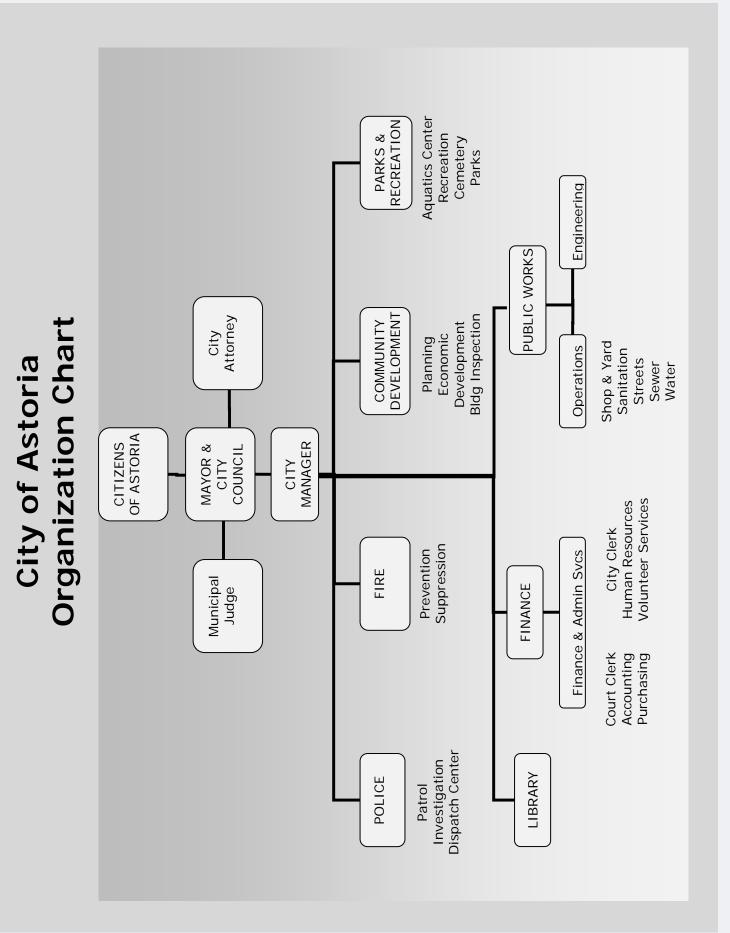
AQUATICS FACILITY TRUST FUND: Resources & Requirements Fund # 401	104
ASTORIA PUBLIC LIBRARY ENDOWMENT FUND: Resources & Requirements Fund # 403	106
CEMETERY IRREDUCIBLE FUND: Resources & Requirements Fund # 408	108
PROMOTE ASTORIA FUND: Resources & Requirements Fund # 410	110
LOGAN MEMORIAL LIBRARY FUND: Resources & Requirements Fund # 412	112
LIBRARY RENOVATION FUND: Resources & Requirements Fund # 414	114

DETAIL & STATISTICAL SECTION

Summary of Interfund Transfers	115
Schedule of Tax Levies Imposed	116
Property Tax Levies and Collections	117
The Budget Process	118
Glossary of the Division of Accounts	



(This page intentionally left blank)



CITY OF ASTORIA, OREGON

BUDGET

Year Beginning July 1, 2019

Honorable Bruce Jones, Mayor

BUDGET COMMITTEE

Bruce Jones, Mayor	Term Expiration 12/31/2022	Andrew Davis	Term Expiration 12/31/2020
Roger Rocka, Councilor	12/31/2022	Richard Hurley	12/31/2021
Thomas Brownson, Councilor	12/31/2020	Loran Mathews	12/31/2020
Joan Herman, Councilor	12/31/2022	Chris Breitmeyer	12/31/2020
Jessamyn Grace West, Councilor	12/31/2020	Andrea Mazzarella	12/31/2020
	<u>CITY N</u>	MANAGER	
	Brett Estes	s, City Manager	
	ADMINIST	RATIVE STAFF	
Blair Henningsgaar	ď	City Attorney	
Kristopher A. Kaind)	Municipal Judge	9
Susan Brooks		Director of Final	nce & Administrative Services
Brett Estes		Interim Commu	nity Development Director
Dan Crutchfield		Fire Chief	

Geoff Spalding

Timothy Williams

Jimmy Pearson

Jeff Harrington

Library Director

Police Chief

Public Works Director

Parks and Community Services Director



(This page intentionally left blank)

April 18, 2019

Honorable Mayor Bruce Jones, Councilor Joan Herman, Councilor Tom Brownson, Councilor Jessamyn Grace West, Councilor Roger Rocka, Budget Committee and Citizens:

The City of Astoria provides a broad range of services for its residents. Among the core services are public safety inclusive of fire, police, road infrastructure, safe and quality water distribution, wastewater and stormwater management, permitting, planning and other business and economic development services, a parks and recreation system which includes over 60 facilities, an aquatic center and a perpetual care cemetery and a public library. Services locations range from Oceanview Cemetery in Warrenton to a 3700 acre watershed and reservoirs located east of Astoria. The budget has been prepared to address department requirements as well as accomplishing Council goals in providing resources for daily activities while keeping an eye open for opportunities and enough capacity to be flexible for unforeseen events.

As an organization, the City enters this fiscal year with a full time workforce of 105 employees, part-time labor ranges between 100 to 120 individuals, a variety of volunteers and a total budget of \$ 44,180,951.

Revenue will cover the FY 2019-20 expenditures in the general fund and beginning fund balance will be utilized to budget for professional services to enable many long standing projects to reach completion in the coming year. Utilizing available beginning funds is attainable as the City has experienced some longer term vacancies in the current fiscal year and is projecting a contingency balance of \$3,785,400 which will provide sufficient cash flow to cover 4.5 months of straight-line budgeted expenditures in the General Fund. The General Fund requirements anticipate maintaining a transfer to Parks Operation Fund of \$971,110 and transferring the anticipated 2% transient room tax collections which were implemented January 1, 2018 and are subject to a 70% distribution to tourism. The appropriations for the General Fund have increased by \$ 535,537 with \$440,660 attributable to personnel services, \$180,655 overall in material and services and reduction in transfers in the amount of \$ 85,778. The International Association of Fire Fighters (IAFF) agreement ended June 30, 2018 and negotiations are in process. Negotiations have begun with Astoria Public Safety Association (police and dispatch) and Parks and General Teamsters contracts which will both end June 30, 2019. Evaluation of all service levels have been budgeted with a mindset toward long-term sustainability which is a constant and continual consideration for the overall budget. Increases in personnel services include current authorized positions and do not anticipate further additions at this time.

Personnel services represent a significant investment and is the largest expense a City can make to ensure assets, infrastructure and talent are maintained while constantly preparing for future trends, opportunities and challenges. To that end the City strives to never lose sight of attracting and retaining top talent. This is achieved by offering training, providing competitive benefits and celebrating the hard work and achievements achieved on behalf of the City every day. Residents should feel confident of the service and care provided at a fair and reasonable rate. This budget includes funds to address internal pay equity issues in compliance with recently enacted Oregon law and annual minimum wage increases. We look forward to negotiations and renewal of

contracts with the International Association of Fire Fighters (IAFF), Astoria Public Safety Association and Parks and General Union. The cost of materials and services vary every year as needs arise but are proposed at levels similar to FY 18-19. Notable exceptions include training costs increases which include confined space rescue training and additional offerings for newly hired staff. Additionally with the work on the Waterfront Bridges Project a Single Audit will be required in FY 18-19 and the additional cost is included in the Finance Department. Limited resources are available for the City Capital requirements. As City infrastructure and assets age and require updates it is important to note the City is not current with replacement schedules for all capital items and replacement has been deferred as available resources have been prioritized. Staff maintains a sharp eye on budgets, programs, projects and funding sources while balancing the requirements and resources on a routine basis.

The fiscal indicators for the City and the State show a continued period of recovery. Resources through state and federal grants are waning, regulatory limitations continue to be placed on avenues previously available to generate revenues, interest rates continue to slowly rise and investment oversight is complicated and limiting. These areas of fiscal concern call for strong leadership, flexibility to effectively leverage limited resources and the tenacity to manage the daily operations of the City while anticipating and preparing for challenges and opportunities in the future.

With the aforementioned in mind, the following presents some of the highlights for the 2019-2020 fiscal year budget, for the City of Astoria:

GENERAL FUND

Beginning Fund Balance / Contingency

The beginning fund balance at July 1, 2019 is projected to be in the range of \$3,835,400 or 38 % of total budgeted requirements. The proposed budget for FY 2019-20 anticipates a decrease in the ending fund balance of the year of \$50,000. The ending fund balance covers approximately four months of straight-line General Fund expenses. The available ending fund balance is critical to meet cash requirements until property tax collections begin in November.

General Fund Resources / Expenditures

The proposed budget is based on projected total resources of \$ 13,860,922. The prior year resources were \$ 12,084,375. This is an increase of \$ 1,776,547. This difference is attributable to the increases in property tax, addition of marijuana tax revenues, as well as 30% of Transient Room Tax increase, beginning fund balance increase and regular Transient Room Tax collection increases which began January 1, 2018.

The primary expenditures of General Fund departmental budgets are "Personnel Services", "Materials and Services" and "Transfers to Other Funds". Personnel Services, comprised of salary and benefit expenses, are projected to be \$ 6,592,330. The prior year personnel expenses were budgeted at \$ 6,151,670. This represents an increase of \$ 440,660 or 7.2 %. The increase relates to contractual and projected wage adjustments, including step increases, stability pay, retirement contribution increases and adjustments to address pay equity issues to comply with State requirements. "Materials and Services" are projected to be \$ 1,880,770. The prior year Materials & Services were \$ 1,700,115. This represents an increase of \$ 180,655 or approximately 10.6 %.

Each year, General Fund resources are transferred to support activities in other Funds. The transfers, budgeted under the category of "Transfers to Other Funds", are proposed as follows:

- \$ 1,111,110 to the Parks and Recreation Fund (158).
- \$ 443,912 to the Emergency Communication (911) Fund (132).
- \$ 30,000 to the Public Works Fund to offset landfill monitoring expenses (301).
- \$ 10,000 to the Public Works Fund for the Utility Assistance Program (301)
- \$ 6,000 to the Unemployment Fund for unemployment payments (104).
- \$ 1,400 to the Special Police Projects Fund (136)

The total General Fund transfers are \$ 1,602,422. This is a reduction of \$ 85,778 from the FY 18-19.

CAPITAL IMPROVEMENT FUND

The intent of the Capital Improvement Fund is to dedicate state-shared revenue and one-time proceeds, such as the sale of timber and other property related transactions, for purchase of long-lived capital items. The beginning fund balance is projected to be \$ 1,520,000. The healthy beginning fund balance is due in part to the reserve of \$ 750,000 for the Astor Library remodel. Expected revenues from timber sales and state shared revenues combine to provide for additional resources of \$ 481,000. A transfer of \$ 76,500 is budgeted to be received from the 17th Street Dock Fund and interest estimates have increased to \$ 17,700 for FY 19-20.

There are planned capital expenditures of \$ 582,720 and debt service payments for capital leases and loans amounting to \$ 148,080 for the year. It should be noted the Safeway property loan was paid off as of July, 2018. This budget provides a contingency of \$ 200,000, retaining \$ 750,000 for future support of the Library Project and providing an ending fund balance of \$ 114,050. The capital expenditure items in the 19-20 budget are as follows:

- \$ 46,500 City Hall capital expenditures
- \$ 208,000 Parks & Recreation capital expenditures.
- \$ 82,500 Library capital expenditures
- \$ 117,950 Public Safety capital expenditures.
- \$ 106,270 Technology capital expenditures.
- \$ 148,080 Lease payments for public safety vehicles, adding a lease for two new police vehicles and recognizing prior lease commitments.

PUBLIC WORKS FUND / PUBLIC WORKS IMPROVEMENT FUND / CSO PROJECT FUNDS

The Public Works Fund supports the day-to-day operations and maintenance of the City's Public Works infrastructure. The Public Works Improvement Fund is reserved for major capital repair and replacement of that infrastructure, including debt service on long term improvements. These two Funds receive their resources primarily from water and sewer rates. The CSO Project Funds budget resources for the combined sewer overflow (CSO) program. The projects are organized in phases and have been paid for through grants and loans from the Department of Environmental Quality (DEQ) and the Oregon Infrastructure Financing Authority (IFA).

Water and Sewer Rates

The fiscal year 2019-20 Public Works budget contains a 1 % increase in sewer and water rates, respectively with no increase to the CSO surcharge of 97 %. The proposed rate increase would

increase the average monthly residential bill approximately \$ 1.44 each month, based on utilization of 7,500 gallons of water.

Public Works Budget

The Public Works budget for fiscal year 19-20 projects estimated resources of \$ 7,669,585 with expenditures of \$ 7,516,580 and a contingency of \$ 153,005.

Public Works Improvement Fund

The Public Works Improvement Fund budget for FY19-20 proposes estimated resources of \$ 2,218,720 with expenditures of \$ 2,059,350, leaving a contingency and ending fund balance of \$ 159,370.

The proposed budget anticipates purchase of a new street sweeper with a five year lease schedule which is included in debt service.

Proposed expenditures for FY 19-20 are as follows:

- \$423,350 Debt Service payments (other than Combined Sewer Overflow debt)
- \$ 250,000 Water main rehabilitation/replacement projects
- \$ 250,000 Sewer main rehabilitation/ replacement projects
- \$ 210,000 Stormwater rehabilitation/replacement projects
- \$ 300,000 Transfer to Capital Reserve Fund for future capital projects
- \$ 63,000 Street Pavement Markings and Street End projects
- \$ 55,000 CSO Modeling expense
- \$ 150,000 Water System Master Plan update
- \$ 5,000 Water Rights
- \$353,000 Capital Outlay

Other Major Projects within Public Works

In addition to the above Public Works Improvement Fund projects, Public Works will also be involved in the following projects during the coming fiscal year:

- Construction management of the waterfront bridges project
- Highway 202 sidewalk project
- Planning for next CSO project
- Planning for wastewater treatment plant upgrades project

Combined Sewer Overflow (CSO) Funds

In accordance with requirements of State and Federal law the City has taken action to carry out an approved CSO Facility Plan. The City Council took specific action during fiscal year 2002-2003 to approve an agreement with the Department of Environmental Quality (DEQ) to facilitate ability of the City obtaining compliance in accordance with specified timelines under the Stipulation and Final Order governing CSO control. CSO improvements are financed with loans provided through DEQ and the Oregon Infrastructure Financing Authority (IFA). The loans are programmed to be paid back through a CSO surcharge on sewer billings. The CSO projects have been planned in seven phases running through the year 2028 and is projected at a cost range of \$ 49,500,000 to \$ 50,000,000. The two remaining areas where major projects are targeted are around Portway Street and 33rd Street. The next few years will be focused on collecting data, refining the hydraulic model and investigating disallowed discharges as well as scoping the next construction projects and researching funding options.

CSO Debt Service Fund

The total borrowing to date is approximately \$ 31,403,594. Outstanding debt as of June 30, 2018 was \$ 22,443,785. The CSO Debt Service Fund accounts for the sewer surcharge and also tracks the City's payments of principal and interest on the loans. The surcharge is the minimum needed to cover the required loan payments, fund reserves and ongoing CSO costs. The sewer surcharge was initiated in 2002 at 3.5%. It has increased in annual increments and currently stands at 97 %. City Public Works staff has worked with DEQ to extend the schedule for project completions from 2022 to 2028 and is continuing to review the future requirements and possible extensions as data is gathered and reviewed on completed sections. As a result of the initial extension, loans will be paid off before others come due and assists with smoothing both the debt and the related CSO surcharge required to meet debt obligations. Initial projections of 110% in year 2021 and 151% in 2025 should not be necessary given the current obligations and timelines. For FY 19-20 no change is proposed to the surcharge rate as sufficient funding is available to cover debt service and provide the required fund reserves.

The requirements of the surcharge include debt service of \$ 1,768,010 for FY 19-20 and \$ 44,300 is budgeted for DEQ administrative services related to monitoring.

PARKS OPERATION FUND

The Parks Operation Fund, #158 is organized into three departments: Aquatics; Recreation/Administration; and Maintenance.

For FY 19-20 the resources for these three functions are budgeted at \$ 3,320,810. Over past years, tremendous efforts have been made to analyze revenues and expenditures and to develop budgets which include necessary resources to provide robust and financially viable parks services. This budget puts forth a realistic expectation of expenditures and resources with understanding operations are still managing transition. Parks staff is closely managing actual expenditures to the current budget expectations. The current budget anticipates a beginning fund balance of \$ 510,000 which reflects the transitions of hiring staff and savings experienced due to the vacancy of the Director position. An additional \$ 50,000 was provided from the Promote Astoria Fund in FY 18-19 to ensure a realistic working budget during transition and this amount has been removed from the current resources. The anticipated resources from the 2% transient lodging tax increase comprised of \$ 320,200 from Promote Astoria and \$ 140,000 from the General Fund for a total transfer of \$ 460,200. While great strides have been made during FY 18-19, with the transition in the Parks and Recreation Director, staff continues to work on development of processes and evaluation of programs and priorities.

BUILDING INSPECTION FUND

The Building Inspection Fund was established in March, 2000. The resources of the Building Inspection program for Fiscal Year 19-20 are budgeted at \$ 418,500 which includes a beginning fund balance of \$ 214,200. The ending fund balance and contingency total \$ 128,940. Proposed expenditures for FY 19-20 include a full-time building inspector and administrative assistant. A transfer of \$ 20,800 to the General Fund is budgeted to defray the costs of General Fund services provided to the Building Inspection Program.

PROMOTE ASTORIA FUND

As specified by State law, a total of 46.1% of the City's transient room tax collections are deposited into the Promote Astoria Fund for 9% of transient room tax collection. 70% of an additional 2% imposed effective January 1, 2018 are meant to cover costs associated with Parks facility costs and are estimated to be \$ 320,200 for FY 19-20 which will be transferred to the Parks Operation Fund. The beginning fund balance is projected to be \$ 1,252,000 with an ending contingency and fund balance of \$ 917,230.

Major expenditures for FY 19-20 are as follow:

- \$ 234,160 Astoria/Warrenton Chamber of Commerce / Lower Columbia Tourist Committee
- \$185,680 Care & Maintenance of City Owned Tourism Facilities
- \$ 320,200 Transfer to Parks Operations for Tourism Related Facilities
- \$ 161,930 Astoria/Warrenton Chamber of Commerce Visitor Services.
- \$ 573,000 Riverwalk Trestles
- \$ 40,000 Astoria Historic Downtown Development Assoc.
- \$ 63,550 Arts and Cultural Fund to Promote Tourism
- \$ 25,000 Tourism Promotion
- \$ 22,000 Downtown District Parking Enforcement
- \$ 10,000 Credit Card Fees

EMERGENCY COMMUNICATIONS FUND

The City's contribution to the Emergency Communication Fund is budgeted at \$ 450,112. This represents an increase of 7.0% over the prior year. For the 19-20 budget year, the budget to defray the cost of General Fund services is \$ 25,000.

CONCLUSION

The proposed budget for FY 19-20 is adjusted to provide sustainability and cash reserves. It was designed to balance, prioritize and provide realistic service levels for our citizens while incorporating the goals adopted by the City Council for the coming year and is ready for review by the Budget Committee.

The Finance Department staff has assisted with the preparation of this budget.

Respectfully submitted,

THE CITY OF ASTORIA Brétt Estès City Mahager / Budget Officer

BUDGET SECTION

City of Astoria, Oregon

Summary of Requirements

Year Beginning July 1, 2019

Fund	Personal Services	Materials and Services	Capital Outlay	Transfers to Other Funds	Debt Service	Special Payments	Contingency	Total Expenditures	Ending Fund Balance	Total Requirements
General Fund (by department): City Council City Manager Municipal Court Finance City Attorney Community Development City Hall Non-Departmental - Unallocated Fire Police Library Other	4,440 324,330 79,520 699,580 379,060 13,960 3,900 1,849,550 2,809,170 2,809,170	10,800 16,800 81,750 98,505 89,600 115,685 47,587 750,618 233,510 234,530 151,985		1,602,422			3,785,400	15,240 341,130 161,270 798,085 89,005 89,005 89,005 61,547 61,547 2,356,940 2,133,060 3,043,700 3,043,700 3,043,700 3,785,400	'	15,240 341,130 161,270 798,000 798,000 494,745 61,547 61,547 2,356,940 2,133,060 3,043,700 580,805 33,043,700
Total General Fund	6,592,330	1,880,770		1,602,422	Ϊ		3,785,400	13,860,922		13,860,922
Capital Improvement Unemployment Revolving Loan Community Development Block Grant Building Inspection Emergency Communications Special Police Projects Parks Project Maritime Memorial	239,770	300,450 20,000 123,170 327,000 28,990 177,490 15,730 25,000 11,100	582,720 168,000	20,800 25,000	148,080		200,000 5,000 5,050 5,050 0 50,000 150,000 150,000	1,231,250 25,000 128,220 327,000 339,560 1,813,090 17,230 40,900 21,100	863,950 17,260 0 78,940 400,223	2,095,200 42,260 128,220 327,000 418,500 2,213,313 2,213,313 2,213,313 2,213,100 2,1,100
Parks Operation (by department): Aquatics Recreation/Administration Maintenance	630,010 1,074,450 410,930	305,930 208,690 232,330	"			'	100,000	935,940 1,383,140 643,260	358,470 -	935,940 1,741,610 643,260
Total Parks Operation	2,115,390	746,950			'	'	100,000	2,962,340	358,470	3,320,810
Astoria Road District State Tax Street		95,000	250,000	635,000			200,000 100,000	545,000 735,000	170,210 124,600	715,210 859,600
Irialis Keserve Public Works Improvement Deblic Works Capital Reserve		54,780 983,000 50,000	353,000 761,640	300,000	423,350		159,370 100,000	24,780 2,218,720 911,640	322,860	54,780 2,218,720 1,234,500
USU Projects Waterfront Bridge Replacement Project Local Improvement Debt Service E. Astoria Waterline Debt Service			621,935	150,450	17,000		20,000	- 638,935 170,450 -	93,400	- 638,935 263,850 -

	Dersonal	Materials	Canital	Transfers to Other	Daht	Special		Total	Ending	Total
Fund	Services	Services	Outlay	Funds	Service	Payments	Contingency	Expenditures	Balance	Requirements
7th Street Dock LID CSO Debt Service		44,300		150,000	1,768,010		50,000	- 2,012,310	600,890	- 2,613,200
Public Works (by department): Engineering Shop and Yard Streets	1,098,290 460,190 316 790	109,700 140,510 319 250	5,000 13,400 3 700					1,212,990 614,100 639.740		1,212,990 614,100 639 740
Sanitation Sewer	50,960 636,050	35,760 656,900	- 17,100	798,250				86,720 2,108,300		86,720 2,108,300
Stormwater Water Other	111,930 1,054,280 -	121,450 613,900 -	23,500 48,500 -	881,170			153,005	256,880 2,597,850 153,005	ľ	256,880 2,597,850 153,005
Total Public Works	3,728,490	1,997,470	111,200	1,679,420			153,005	7,669,585		7,669,585
Landfill Reserve Cemetery 17th Street Dock Aquatic Facility Trust Astoria Pulic Library Endowment Cemetery Irreducible	35,000	123,000 1,060 32,380	38,826 347,000 5,000	146,500	135,570		50,000	- 38,826 837,070 1,060 37,380	3,520 6,390 111,920 903 800	38,826 38,826 840,590 7,450 149,300 903,800
Promote Astoria Logan Memorial Library Library Renovation		742,320	573,000 926,400 8,000	320,200		'	350,000	1,985,520 926,400 8,000	567,230	2,552,750 926,400 8,000
TOTAL ALL FUNDS	14,003,580	7,779,960	4,746,721	5,029,792	2,502,010	•	5,495,225	39,557,288	4,623,663	44,180,951



(This page intentionally left blank)

GENERAL FUND

FUND: GENERAL

The following pages contain summary information of resources and expenditures for the budgetary departments of the General Fund. Those departments are:

City Council City Manager Municipal Court City Attorney Finance Community Development City Hall Non-Departmental Fire Police Library

For FYE June 30, 2020, the General Fund expects to receive 46.4 % of resources are derived from property taxes. Other resources include: non ad valorem taxes, license and permit fees, intergovernmental revenue, charges for services, fines and forfeits, interest earnings, transfers from other funds, and miscellaneous revenues.

The departments of the General Fund provide a variety of services both to the residents of the City, and to other departments. These activities are covered more specifically in each department's portion of the following pages.

Beginning with FYE June 30, 1998, based upon Measure 50, the Oregon Department of Revenue established permanent tax rates for local governments. The City's permanent rate is \$ 8.1738 per \$ 1,000 of assessed property valuation. This means the City's property taxes will vary from year to year, depending on the change in assessed value.

All departments within the General Fund are overseen by a director who is responsible to the City Manager. The City Manager is responsible to the City Council.

City of Astoria, Oregon Budget Document

GENERAL FUND

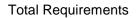
Historical	Data			Budget for	Fiscal Year 7/1/19	- 6/30/20
<u>Actual D</u> FYE 6/30/17		Adopted Budget FYE 6/30/19	Resources and Requirements	Proposed by Budget Officer	Approved by Budget Committee	Adopted by Governing Body
			Resources			-
3,104,550	3,458,303	2,557,400	Beginning Fund Balance	3,835,400	3,835,400	3,835,400
173,257	157,489	190,000	Delinquent Ad Valorem Taxes	165,000	165,000	165,00
2,132,614	2,459,638	2,407,915	Non Ad Valorem Taxes	2,534,272	2,534,272	2,534,27
25,612	43,857	17,100	Licenses and Permits	27,000	27,000	27,00
191,047	269,179	253,010	Charges for Services	262,360	262,360	262,36
142,651	120,962	104,500	Fines and Forfeits	123,500	123,500	123,50
30,699	30,589	-	Grant Funded Projects	12,000	12,000	12,00
32,807	64,451	52,200	Interest Earnings	95,000	95,000	95,00
			Transfers from Other Funds:			
379,000	414,600	414,600	Public Works Fund	414,600	414,600	414,60
21,000	25,000	25,000	Emergency Communication Fund	25,000	25,000	25,00
15,210	20,800	20,800	Building Inspection Fund	20,800	20,800	20,80
22,000	22,000	50,000	Local Improvement Debt Service Fund	101,490	101,490	101,49
18,108		-	CSO Phase 3			
-		15,145	Special Debt Service Accounts	-	-	
60,309	109,354	41,300	Miscellaneous	38,500	38,500	38,50
6,348,864	7,196,222	6,148,970	Sub-Total Resources	7,654,922	7,654,922	7,654,922
5,622,082	5,872,465	5,950,550	Current Ad Valorem Taxes	6,206,000	6,206,000	6,206,000
11,970,946	13,068,687	12,099,520	Total Resources	13,860,922	13,860,922	13,860,92
			Requirements (by department)			
12,924	12,297	13,760	City Council	15,240	15,240	15,24
288,501	275,184	315,710	City Manager	341,130	341,130	341,13
142,605	133,659	156,900	Municipal Court Finance	161,270	161,270	161,27
642,282 86,977	647,291 89,694	750,555 89,000	City Attorney	798,085 89,000	798,085 89,000	798,08 89,00
						494,74
357,077	348,473	403,510	Community Development	494,745	494,745	
53,638	50,669	54,380	City Hall	61,547	61,547	61,54
674,888	693,310	706,380	Non-Departmental - Unallocated	754,518	754,518	754,51
1,739,481	1,789,294	1,993,415	Fire	2,133,060	2,133,060	2,133,06
2,424,871	2,405,131	2,836,900	Police	3,043,700	3,043,700	3,043,70
446,816	479,399	531,275	Library	580,805	580,805	580,80
6,870,060	6,924,401	7,851,785	Transfer to Other Funds	8,473,100	8,473,100	8,473,10
5,000	5,000	6,000	Unemployment Fund	6,000	6,000	6,00
30,475	30,667	40,000	Public Works	40,000	40,000	40,00
379,900	398,550	414,479	Emergency Communications Fund	443,912	443,912	443,91
878,100	1,194,100	1,111,110	Parks Operation Fund	1,111,110	1,111,110	1,111,11
81,000	346,000	15,211	Public Works Improvement Fund	-	-	
-	1,400	1,400	Special Police Projects Fund	1,400	1,400	1,40
18,108	-	-	CSO Phase 3	-	-	
250,000	-	100,000	Capital Improvement Fund			
1,642,583	1,975,717	1,688,200	Total Transfer to Other Funds	1,602,422	1,602,422	1,602,42
<u> </u>	-	2,559,535	Contingency	3,785,400	3,785,400	3,785,400
8,512,643	8,900,118	12,099,520	Total Expenditures	13,860,922	13,860,922	13,860,922
3,458,303	4,168,569	<u> </u>	Ending Fund Balance	<u> </u>	<u> </u>	
			Total Requirements			

City of Astoria, Oregon General Fund Resources Year Beginning July 1, 2019

Segment #	Resources		Amount	Percentage
4				07.070
1	Beginning Fund Balance		3,835,400	27.67%
2 3	Delinquent Property Taxes		165,000	1.19%
	Non Ad Valorem Taxes		2,534,272	18.28%
4	Licenses and Permits		27,000	0.19%
5	Charges for Services		262,360	1.89%
6	Fines and Forfeits		123,500	0.89%
7	Grant Funded Projects		12,000	0.09%
8 9	Interest Earnings Transfers from Other Funds		95,000	0.69% 4.05%
9 10	Miscellaneous		561,890	4.05%
			38,500	
11	Estimated Current Property Taxe	es	6,206,000	<u>44.77%</u>
	Total Resources		13,860,922	<u>100.00%</u>
#11Estimated Property T #10 Miscellaned	axes		#2 V #3 Non Ac Tax	
#9 Trsfr from (Funds		7 Grant Funded Projects	#5 Charges for Services #6 Fines and For	feits

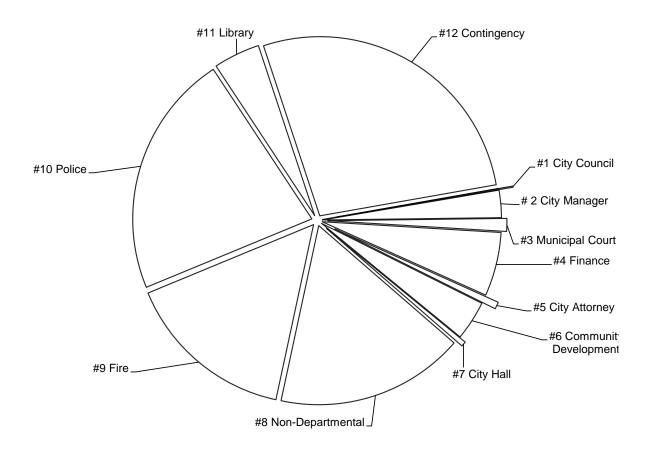
City of Astoria, Oregon General Fund Requirements Year Beginning July 1, 2019

Segment #	Requirements	Amount	Percentage
1	City Council	\$ 15,240	0.11%
2	City Manager	341,130	2.46%
3	Municipal Court	161,270	1.16%
4	Finance	798,085	5.76%
5	City Attorney	89,000	0.64%
6	Community Development	494,745	3.57%
7	City Hall	61,547	0.44%
8	Non-Departmental - Unallocated	2,356,940	17.00%
9	Fire	2,133,060	15.39%
10	Police	3,043,700	21.96%
11	Library	580,805	4.19%
12	Contingency	3,785,400	27.31%



<u>\$ 13,860,922</u>

<u>100.00%</u>



I				City of Astoria, Oregon Budget Document GENERAL FUND #001 Summary of Expenditures			
I					Budget for	Budget for Fiscal Year 7/1/19	- 6/30/20
	<u>Historical Data</u> <u>Actual Data</u> FYE 6/30/17 FYE	<u>al Data</u> <u>Data</u> FYE 6/30/18	<u>Adopted Budget</u> FYE 6/30/19	Resources and Requirements	Proposed by Budget Officer	Approved by Budget Committee	Adopted by Governing Body
l	4.240	4.412	4.460	<u>Personnel Services:</u> City Council	4.440	4.440	4,440
	273,154	261,312	299,040	City Manager	324,330	324,330	324,330
	67,312	71,604	76,200	Municipal Court	79,520	79,520	79,520
	567,956	573,715	661,220	Finance	699,580	699,580	699,580
	295,136	255,711	328,280	Community Development	379,060	379,060	379,060
	9,015	8,486	12,930	City Hall	13,960	13,960	13,960
	520	476	3,840	Non-Departmental - Unallocated	3,900	3,900	3,900
7	1,550,891	1,570,075	1,724,080	Fire	1,849,550	1,849,550	1,849,550
	2,286,495	2,276,881	2,645,620	Police	2,809,170	2,809,170	2,809,170
I	307,143	346,084	396,000	Library	428,820	428,820	428,820
	5,361,862	5,368,756	6,151,670	Total Personnel Services	6,592,330	6,592,330	6,592,330
				<u>Materials & Services:</u>			
	8,684	7,885	9,300	City Council	10,800	10,800	10,800
	15,347	13,872	16,670	City Manager	16,800	16,800	16,800
	75,293	62,055	80,700	Municipal Court	81,750	81,750	81,750
	74,326	73,576	89,335	Finance	98,505	98,505	98,505
	86,977	89,694	89,000	City Attorney	89,000	89,000	89,000
	61,941	92,762	75,230	Community Development	115,685	115,685	115,685
	44,023	42,103	4 - ,400 100 r 10	Outy nam New Development of the effective	41,001	41,007	41,007
	0/4,300 188 500	092,034 210 210	102,240 260 335	Non-Deparrmental - Unallocated Fira	783 510	783 510	783 510
	138.376	128.250	191.280	Police	234.530	234.530	234.530
I	139,673	131,044	135,275	Library	151,985	151,985	151,985
	1 508 108	1 553 374	1 700 115	Total Materials & Services	1 880 770	1 880 770	1 880 770
	000	- DOD -	500			Continu	Continued on Next Page

	- 6/30/20	Adopted by Governing Body			'		6,000 443,912 1,111,110 10,000 30,000 30,000 1,400 1,602,422 3,785,400 13,860,922	
	Budget for Fiscal Year 7/1/19 - 6/30/20	Approved by Budget Committee				ı	6,000 443,912 1,111,110 10,000 30,000 30,000 1,400 1,400 1,602,422 3,785,400 13,860,922	
	Budget for I	Proposed by Budget Officer				·	6,000 443,912 1,111,110 10,000 30,000 30,000 1,400 1,602,422 3,785,400 13,860,922	
City of Astoria, Oregon Budget Document GENERAL FUND #001 Summary of Expenditures		Resources and Requirements	Capital Outlay: City Manager - All Divisions Municipal Court	Finance Community Development Fire	Police Library	Total Capital Outlay	Transfer to Other Funds: Unemployment Fund Emergency Communications Fund Parks Operation Fund Public Works Improvement Fund Landfill Utility Assistance Program Public Works Public Works Fund Landfill Monitoring CSO Debt Service Capital Improvement Fund Special Police Projects Fund Total Transfer to Other Funds Contingency Total Expenditures	
		Adopted Budget FYE 6/30/19				ı	6,000 414,479 1,111,110 15,211 10,000 30,000 1,400 1,400 1,688,200 2,559,535 12,099,520	
		6/30/18			2,271	2,271	5,000 398,550 1,194,100 81,000 667 295,000 1,400 1,975,717 8,900,118	
		Historical Data Actual Data FYE 6/30/17 FYE			•••	' 8	5,000 379,900 878,100 81,000 30,475 18,108 250,000 1,642,583 1,642,583 8,512,643	

FUND: GENERAL

Department: City Council #1000

Basic Objectives

This department provides for the activities of the Mayor and four Councilors who comprise the City Council. The City Council is the policy making body for the City of Astoria. Members of the City Council are paid a modest stipend set by the City's Charter. Members of the Council serve as Council representatives on many boards and commissions of the City and other local governments and agencies.

Staffing

The Mayor and Councilors are elected on a non-partisan basis for four-year terms. The terms of office are staggered at two-year intervals and have the following term expiration dates:

Name	Position	Term Expires
Bruce Jones	Mayor	12/31/2022
Roger Rocka	Councilor - Ward 1	12/31/2022
Tom Brownson	Councilor - Ward 2	12/31/2020
Joan Herman	Councilor - Ward 3	12/31/2022
Jessamyn Grace West	Councilor - Ward 4	12/31/2022

City of Astoria, Oregon Budget Document General

Expenditures (by department) CITY COUNCIL # 1000

				Budget for	Fiscal Year 7/1/19	- 6/30/20
Historica	al Data					
				Proposed by	Approved by	Adopted by
Actual	Data	Adopted Budget		Budget	Budget	Governing
FYE 6/30/17	FYE 6/30/18	FYE 6/30/19	Resources and Requirements	Officer	Committee	Body
			Personnel Services:			
3,900	4,080	4,080	Regular Salaries	4,080	4,080	4,080
298	312	320	FICA Taxes	320	320	320
42	20	60	Workers' Compensation	40	40	40
4,240	4,412	4,460	Total Personnel Services	4,440	4,440	4,440
			Materials and Services:			
1,473	21	500	Office Supplies	500	500	500
-	-		Operating Supplies			
6,620	6,326	7,000	Conferences, Meetings & Travel	8,500	8,500	8,500
290	595	300	Memberships & Dues	300	300	300
301	943	1,500	Miscellaneous	1,500	1,500	1,500
8,684	7,885	9,300	Total Materials and Services	10,800	10,800	10,800
12,924	12,297	13,760	Total Expenditures	15,240	15,240	15,240

		GENERAL FUND (001)		
	JNCIL (10	000)		
		Personnel Services (410 - 415)		
410 415 415	2020 2220 2240	Straight Time - Regular FICA Workers' Compensation	4,080 320 40	
415	2240	TOTAL PERSONNEL SERVICES		4,440
		Materials and Services (510 - 675)		
510	3045	General Office Supplies	500	
		Sub-total of Office Supplies		500
615	4265	Travel, Conferences and Meetings	8,500	
		Sub-total Conferences, Meetings & Travel		8,500
630	4720	Sister Cities International Program	300	
		Sub-total Memberships & Dues		300
675	6035	Miscellaneous - General	1,500	
		Sub-total of Miscellaneous		1,500
		TOTAL MATERIALS & SERVICES		10,800
		TOTAL CITY COUNCIL		15,240



(This page intentionally left blank)

FUND: GENERAL

Department: City Manager #1101

Basic Objectives

This department provides for the activities of the City Manager's office. The City Manager is responsible for overall administration of the City organization and the supervision of the department heads of each of the seven other City functions which include: Finance and Administrative Services, Community Development, Fire, Police and Library in the General Fund; Parks Operations and Public Works.

The City Manager is responsible to the City Council.

Staffing

The staff consists of the City Manager and the Executive Assistant.

City of Astoria, Oregon Budget Document GENERAL FUND

Expenditures (by department) CITY MANAGER # 1101

				Budget for	Fiscal Year 7/1/19	- 6/30/20
<u>Historica</u>	al Data					
A stual	Data	A daw (a d Dividera)		Proposed by	Approved by	Adopted by
<u>Actual</u> FYE 6/30/17	FYE 6/30/18	Adopted Budget FYE 6/30/19	Resources and Requirements	Budget Officer	Budget Committee	Governing Body
FTE 0/30/17	FTE 0/30/10	FTE 0/30/19	Resources and Requirements	Officer	Committee	Бойу
			Personnel Services:			
193,210	178,326	184,140	Regular Salaries	205,600	205,600	205,600
1,214	-	2,300	Extra Help	2,320	2,320	2,320
14,157	12,914	14,270	FICA Taxes	15,910	15,910	15,910
32,956	29,400	47,140	Insurance	37,700	37,700	37,700
31,075	40,118	48,550	Retirement Contributions	62,500	62,500	62,500
542	554	2,640	Workers' Compensation	300	300	300
070 454	004 040	200.040	Total Davagened Comission	224 220	224 220	224 220
273,154	261,312	299,040	Total Personnel Services	324,330	324,330	324,330
2.0	2.0	2.1	FTEs	2.1	2.1	2.1
			Materials and Services:			
1,223	1,165	1,600	Office Supplies	1,600	1,600	1,600
-	-	250	Operating Supplies	250	250	250
16	-	-	Repair & Maintenance Supplies	-	-	-
3,233	3,492	3,770	Memberships & Dues	3,650	3,650	3,650
7,045	6,534	6,950	Conferences, Meetings & Travel	7,200	7,200	7,200
3,830	2,681	3,600	Miscellaneous	3,600	3,600	3,600
<u> </u>		500	Technology Services	500	500	500
15,347	13,872	16,670	Total Materials and Services	16,800	16,800	16,800
			Capital Outlay:			
-	-	-	Machinery and Equipment	-	-	-
			······································			
288,501	275,184	315,710	Total Expenditures	341,130	341,130	341,130

		GENERAL FUND (0	001)		
CITY MA	NAGER	(1101)			
		Personnel Services (410 - 415)			
410	2020	Straight Time - Regular		205,600	
410	2085	Extra Help		2,320	
415	2220	FICA		15,910	
415	2230	Insurance		37,700	
415	2235			62,500	
415	2240	Workers' Compensation		300	
		TOTAL PERSONNEL SERVICES			324,330
			TOTAL FTEs	2.1	
		Materials and Services (510 - 685)			
510	3040	Printer Cartridges and Supplies		1,200	
510	3045	General Office Supplies		400	
		Sub-total of Office Supplies			1,600
515	3310	General Operating Supplies		250	
		Sub-total of Operating Supplies			250
615	4220	League of Oregon Cities		800	
615	4225	OOČMA - Spring / Summer		750	
615	4227	ICMA		2,250	
615	4230	CCIS		400	
615	4265	Travel, Conferences and Meetings		3,000	
		Sub-total of Conferences, Meetings &	Travel		7,200
630	4730	ICMA		1,100	
630	4735	OCCMA		300	
630	4737	Local Government Personnel Institute		1,450	
630	4738	International Public Management		0	
630	4765	APA - AICP Certification		800	
		Sub-total of Memberships & Dues			3,650
675	5920	Employee Recognition		3,000	
675	6035	General - Miscellaneous		600	
		Sub-total of Miscellaneous			3,60
685	6207	Non-Contract IT Services		500	
		Sub-total of Technology Services			500
		TOTAL MATERIALS AND SERVICES			16,800
		EVE 6/30/20			Page 12-

GENERAL FUND (001)					
CITY MANAGER (1101)					
TOTAL CITY MANAGER	341,130				
CAPITAL IMPROVEMENT - CITY MANAGER					
Machinery & Equipment					
Total Capital Improvement - City Manager					
TOTAL CITY MANAGER ADMIN ALL FUNDS	341,130				

FUND: GENERAL

Department: Municipal Court #1400

Basic Objectives

The Municipal Court handles citations issued by the Astoria Police Department and Astoria Downtown Historic District Association (ADHDA) for traffic violations, misdemeanor law violations and city code violations, as well as citations for parking and animal control offenses.

Court procedures are administered by the Municipal Judge, who is an attorney licensed to practice in Oregon. The City Council appoints the Municipal Judge whose performance is reviewed annually by the Council.

<u>Staffing</u>

The Municipal Court is comprised of a part-time judge and a full time clerk. Kristopher Kaino, an area attorney, has been appointed by the City Council to serve as Municipal Judge on a contract basis.

Expenditures (by department) MUNICIPAL COURT # 1400

				Budget for	Fiscal Year 7/1/19	- 6/30/20
<u>Historica</u>	I Data					
				Proposed by	Approved by	Adopted by
Actual		Adopted Budget		Budget	Budget	Governing
FYE 6/30/17	FYE 6/30/18	FYE 6/30/19	Resources and Requirements	Officer	Committee	Body
			Personnel Services:			
43,627	45,334	46,530	Regular Salaries	47,810	47,810	47,810
3,177	3,298	3,560	FICA Taxes	3,660	3,660	3,660
14,571	15,669	18,680	Insurance	18,150	18,150	18,150
5,802	7,158	7,350	Retirement Contributions	9,830	9,830	9,830
135	145	80	Workers' Compensation	70	70	70
67,312	71,604	76,200	Total Personnel Services	79,520	79,520	79,520
1.0	1.0	1.0	FTEs	1.0	1.0	1.0
500	105	500	Materials and Services:	500	500	500
503	495	500	Office Supplies	500	500	500
-	-	500	Conferences, Meetings & Travel	500	500	500
43,734	36,081	46,800	Professional Services	45,300	45,300	45,300
175	175	200	Memberships & Dues	250	250	250
		-	Printing & Binding	-	-	-
-	-	-	Repair & Maintenance Services	-	-	
4,699	2,604	2,700	Technology Services	2,700	2,700	2,700
26,182	22,700	30,000	Miscellaneous	32,500	32,500	32,500
75,293	62,055	80,700	Total Materials and Services	81,750	81,750	81,750
			Capital Outlay			
<u> </u>	-		Machinery & Equipment			
142,605	133,659	156,900	Total Expenditures	161,270	161,270	161,270

		GENERAL FUND (001)		
MUNICI	PAL COU	<u>RT</u> (1400)		
		<u>Personnel Services</u> (410 - 415)		
410 415 415 415 415 415	2020 2220 2230 2235 2240	Straight Time - Regular FICA Insurance Retirement Contributions Workers' Compensation	47,810 3,660 18,150 9,830 70	
		TOTAL PERSONNEL SERVICES TOTAL FTEs	1.0	79,520
		Materials and Services (510 - 685)		
510	3045	General Office Supplies	500	
		Sub-total of Office Supplies		500
615	4265	Travel - Conferences and Meetings	500	
		Sub-total Conferences, Meetings & Travel		500
620 620 620 620 620	4325 4330 4335 4340 4540	Municipal Court Judge Indigent Defense Contract Pro Tem Judge Payments for Jury Trials Interpreter Fees Sub-total of Professional Services	37,700 5,000 2,000 100 500	45,300
630	4750	Memberships & Dues	250	
		Sub-total Memberships & Dues		250
675 675 675 675	5925 6040 6045 6050	VISA Fees State Assessments on Fines Jury & Witness Fees Jail Assessments	2,800 24,500 200 5,000	
		Sub-total of Miscellaneous		32,500
685	6280	Municipal Court Software Maintenance	2,700	
		Sub-total of Technology Services		2,700
		TOTAL MATERIALS & SERVICES		81,750
		TOTAL MUNICIPAL COURT		161,270
ADOPT	ED	FYE 6/30/20		Page 14-1

MUNICIPAL COURT (1400)

CAPITAL IMPROVEMENT FUND - MUNICIPAL COURT

Total Capital Improvement Fund - Municipal Court

TOTAL MUNICIPAL COURT - ALL FUNDS

161,270

Department: Finance #1600

Basic Objectives

The Finance Department offers a wide variety of services to the general public and to other departments of the City. The major activities include: utility billing, cashiering, accounts receivable, payroll, purchasing, accounts payable, data processing, financial planning, budget preparation, investing, cash management, and maintenance of official City records.

Services to other departments include financial control through the budget process, risk management, coordination of computer systems (except Public Safety Systems) with IT vendors and issuance of keys to most City owned buildings and facilities. Finance also provides accounting and other miscellaneous financial services for other departments, as needed. In 2016 the Finance Department resumed administrative support for Oceanview Cemetery. The Director of Finance and Administrative Services has been responsible for a variety of Human Resource activities since 2012 and all activities since 2016. In 2017 a part-time Human Resource Assistant was hired to assist with Human Resource activities and in 2018 a part-time clerical support was hired to assist with central files activities.

Staffing

There are 7 full-time equivalent employees in the Finance Department, including 3 accounting clerks, 2 staff accountants, a financial reporting manager, a part-time Human Resource assistant, a part-time clerical support and the Director of Finance and Administrative Services. The Finance Department is under the supervision of the Director of Finance and Administrative Services, who is responsible to the City Manager.

Expenditures (by department) FINANCE # 1600

				Budget for	Fiscal Year 7/1/19	- 6/30/20
<u>Historica</u> <u>Actual</u> FYE 6/30/17		Adopted Budget FYE 6/30/19	Resources and Requirements	Proposed by Budget Officer	Approved by Budget Committee	Adopted by Governing Body
12 0/30/17	112 0/30/10	112 0/30/13	Resources and Requirements	Onicer	Committee	Body
			Personnel Services:			
394,776	385,865	427,900	Regular Salaries	453,630	453,630	453,6
8	16	-	Overtime	-	-	
-	245	4,500	Extra Help	4,500	4,500	4,5
28,979	28,366	33,080	FICA Taxes	35,050	35,050	35,0
90,577	91,618	121,180	Insurance	106,500	106,500	106,5
52,531	66,386	73,810	Retirement Contributions	99,280	99,280	99,2
1,085	1,219	750	Workers' Compensation	620	620	
567,956	573.715	661.220	Total Personnel Services	699,580	699.580	699.5
6.0	6.9	7.4	FTEs	7.4	7.4	
			Materials and Services:			
3,549	5.060	6,500	Office Supplies	6.500	6.500	6,5
-	0,000	0,000	Operating Supplies	0,000	0,000	0,
-	15	500	Repair & Maintenance Supplies	500	500	4
324	537	1.500	Training	1.500	1.500	1.
2.237	1.527	2,500	Conferences, Meetings & Travel	4.000	4.000	4.0
38,874	34,288	41,500	Professional Services	47.150	47,150	47,
494	779	915	Memberships & Dues	935	935	,
7	80	120	Communications	120	120	
, 1,098	1,666	2,350	Advertising	2,350	2,350	2,3
1,181	1,845	3,000	Printing & Binding	3,250	3,250	3,
791	1.032	1,000	Repair & Maintenance Services	1,200	1,200	1,:
323	87	200	Miscellaneous	250	250	1,1
25,448	26.660	29,250	Technology Services	30.750	30.750	30,
23,440	20,000	29,200	Technology Services	30,730	30,730	
74,326	73,576	89,335	Total Materials and Services	98,505	98,505	98,
			Capital Outlay:			
<u> </u>	-	<u> </u>	Machinery & Equipment			
642.282	647.291	750.555	Total Expenditures	798.085	798.085	798.0

		GENERAL FUND (001)		
FINANC	E (1600)			
		Personnel Services (410 - 415)		
410 410 415 415 415 415 415	2020 2085 2220 2230 2235 2240	Straight Time - Regular Extra Help FICA Insurance Retirement Contributions Workers' Compensation	453,630 4,500 35,050 106,500 99,280 620	
		TOTAL PERSONNEL SERVICES TOTAL FTE	Es 7.4	699,580
		Materials and Services (510 - 685)		
510	3045	General Office Supplies	6,500	
		Sub-total of Office Supplies		6,500
525	3640	Other Repair & Maintenance Supplies	500	
		Sub-total of Repair & Maintenance Supplies		500
610	4055	Computer Training	1,500	
		Sub-total of Training		1,500
615	4265	Travel - Conferences and Meetings	4,000	
		Sub-total Conferences, Meetings & Travel		4,000
620 620 620 620	4345 4346 4350 4540	Audit Fee OPEB Preparation Fee State Filing Fee Professional Services - General	36,750 1,000 400 9,000	
		Sub-total of Professional Services		47,150
630 630 630 630	4740 4745 4746 4736	Other Dues and Fees OGFOA OSCPA HR Management Association (SHRMA)	160 200 325 250	
		Sub-total Memberships & Dues		935
635	4975	Postage	120	
		Sub-total of Communications		120

		GENERAL FUND (001)		
FINANC	E (1600)			
640 640	5020 5025	Advertising - Liquor Licenses Advertising - Budget Notices	600 1,750	
		Sub-total of Advertising		2,350
650	5145	Printing & Binding - General	3,250	
		Sub-total of Printing & Binding		3,250
660	5825	General Repair & Maintenance	1,200	
		Sub-total of Repair & Maintenance Services		1,200
675	6035	General-Miscellaneous	250	
		Sub-total of Miscellaneous		250
685 685 685	6205 6207 6247	Computer Software Non-Contract IT Services Financial Software Maintenance	500 750 29,500	
		Sub-total of Technology Services		30,750
		TOTAL MATERIALS & SERVICES		98,505
		TOTAL FINANCE		798,085
		CAPITAL IMPROVEMENT FUND - FINANCE		
		Machinery & Equipment Tabletop Folding/Insertion Machine	4,000	
		Total Capital Improvement - Finance & Admin Svcs		4,000
		TOTAL FINANCE DEPARTMENT - ALL FUNDS		802,085

Department: City Attorney #1800

Basic Objectives

The City Attorney provides legal advice to departments concerning routine activities, prepares and reviews documents, provides legal representation in some Municipal Court cases and other legal advice, as needed. The City Attorney is appointed by the City Council on an annual basis.

<u>Staffing</u>

This department provides for no staff positions. Services are currently provided by agreement with Attorney Blair Henningsgaard.

Expenditures (by department) CITY ATTORNEY # 1800

				Budget for	Fiscal Year 7/1/19	- 6/30/20
<u>Historica</u> <u>Actual</u> FYE 6/30/17		Adopted Budget FYE 6/30/19	Resources and Requirements	Proposed by Budget Officer	Approved by Budget Committee	Adopted by Governing Body
			Materials and Services:			
227	947	1,000	Conferences Meetings & Travel	1,000	1,000	1,000
86,750	88,592	87,000	Professional Services	87,000	87,000	87,000
<u> </u>	155	1,000	Miscellaneous	1,000	1,000	1,000
86,977	89,694	89,000	Total Expenditures	89,000	89,000	89,000
		Deta	il Information 2019-20			
_		GEN	IERAL FUND (001)			
<u> (</u>	CITY ATTORNEY	<u>′</u> (1800)				
			Materials and Services (615 - 675)			
	615	4220	League of Oregon Cities	1,000		
	620	4355	City Attorney Agreement	87,000		
	675	6035	General - Miscellaneous	1,000		
			TOTAL MATERIALS & SERVICES		89,000	
				-		

Department: Community Development # 2001

Basic Objectives

The Community Development Department is responsible for economic development, land use planning, zoning administration, building inspection, and historic preservation.

Planning Commission/ Historic Landmarks Commission/Design Review Committee

The Department provides staff support to the Planning Commission, the Historic Landmarks Commission, and Design Review Committee. In that function, the Department serves as liaison between the Commissions and the public and prepares all reports and findings of fact necessary to support land use decisions. The Department administers both the City Comprehensive Plan and the Development Code. In 2002, the Planning Commission assumed the duties of the reorganized Traffic Safety Advisory Committee. The City continues to have Certified Local Government status with the State Historic Preservation Office (SHPO). In 1998, the City established a Design Review Committee to review development in the newly formed Gateway Master Plan Area which generally encompasses the area from 16th to 29th Streets and the River to Exchange Street.

Astoria Development Commission

The Community Development Department provides staff support to the Astoria Development Commission (ADC). The ADC's responsibility is to administer the City's two urban renewal districts. The Astor-East Urban Renewal District encompasses 56.95 acres of land located east of Astoria's Central Business District and includes the Liberty Theatre and Heritage Square property in the downtown area. The objectives of the AEURD Renewal Plan are to improve the physical conditions, functional relationships, and visual quality of the area, and to eliminate blight in order to create a climate more conducive for private development of property. Approximately four acres of riverfront property east of 20th Street were purchased in 2000 by the ADC and are being held for future development. In 2002 the City established a new 205.5 acre urban renewal district on the West End of Astoria in the Uniontown & Port of Astoria areas. The new Astor-West Urban Renewal District was formed to help with the redevelopment of the Uniontown and Port of Astoria area. In 2016 an amendment was adopted to add property and projects increasing the district by 12.05 acres for a total of 217.55 acres.

Waterfront Revitalization

A Master Plan for the redevelopment of Astoria's waterfront was adopted in 1990 and an update Riverfront Vision Plan was adopted in 2009. These Plans envisioned a pedestrian walkway along the river's edge, street end river viewing piers, improved lighting and pedestrian amenities such as benches and restrooms, interpretive signage, and museum quality exhibits. Since adoption of the 1990 Plan, the City has made steady progress in implementation. In 2014, staff initiated code amendments for implementation of the Riverfront Vision Plan. Through grant funding, Astoria's River Trail has been constructed in increments over the years and was completed in 2013 extending approximately six miles from Smith Point east to the Alderbrook neighborhood. The Astoria Riverfront Trolley Association, with City support, continues to operate a trolley car along a 3-mile section of the waterfront covering the area from Smith Point to 35th Street.

Building Inspection Services

The Community Development Department (CDD) administers the Building Inspection Program for the City. The activity of the Building Inspection Division of the CDD is accounted for in the Building Inspection Fund, to comply with ORS 455.210.

Staffing

Staff consists of five full-time positions: the director, a planner, building official / code enforcement officer, an administrative assistant and a building permit technician.

Expenditures (by department) COMMUNITY DEVELOPMENT # 2001

				Budget for	Fiscal Year 7/1/19	- 6/30/20
<u>Historica</u>	<u>il Data</u>			Proposed by	Approved by	Adopted by
Actual	Data	Adopted Budget		Budget	Budget	Governing
FYE 6/30/17	FYE 6/30/18	FYE 6/30/19	Resources and Requirements	Officer	Committee	Body
			Personnel Services:			
201,974	130,108	209,830	Regular Salaries	230,420	230,420	230,420
3,605	67,925	1,130	Extra Help	3,750	3,750	3,750
15,358	15,001	16,140	FICA Taxes	17,920	17,920	17,920
38,567	20,408	56,760	Insurance	68,150	68,150	68,150
35,123	21,559	42,320	Retirement Contributions	56,720	56,720	56,720
509	710	2,100	Workers' Compensation	2,100	2,100	2,100
295,136	255.711	328,280	Total Personnel Services	379.060	379,060	379.060
3.5	2.3	3.0	FTEs	3.0	3.0	3.0
			Materials and Services:			
1,423	1.098	1,500	Office Supplies	1.750	1.750	1.750
68	143	400	Operating Supplies	500	500	500
4,846	5,873	5,000	Conferences, Meetings & Travel	5,000	5,000	5,000
1,317	59,935	41,500	Professional Services	90,605	90,605	90,605
5,718	5,295	7,100	Memberships & Dues	7,100	7,100	7,100
4,789	6,874	6,000	Advertising	8,000	8,000	8,000
-	-	· -	Postage	500	500	500
428	434	750	Printing & Binding	800	800	800
2,260	857	980	Repair & Maintenance Services	800	800	800
41,092	12,000	12,000	Projects Funded by Grants	-	-	-
	253		Technology Services	630	630	630
61,941	92,762	75,230	Total Materials and Services	115,685	115,685	115,685
			Capital Outlay:			
-	-		Machinery & Equipment	<u> </u>		
357,077	348,473	403,510	Total Expenditures	494,745	494,745	494,745

		GENERAL FUND (001)		
COMMUN		<u>LOPMENT</u> (2001)		
		<u>Personnel Services</u> (410 - 415)		
410 410 415 415 415 415 415	2020 2085 2220 2230 2235 2240	Straight Time - Regular Extra Help FICA Insurance Retirement Contributions Workers' Compensation	230,420 3,750 17,920 68,150 56,720 2,100	
		TOTAL PERSONNEL SERVICES TOTAL FTEs	3.0	379,060
			5.0	
540	0045	Materials and Services (510 - 685)	4 7 7 9	
510	3045	General Office Supplies	1,750	
		Sub-total of Office Supplies		1,750
515	3180	Fuel, Oil and Lubricants	500	
		Sub-total of Operating Supplies		500
615	4260	Conference / Meeting Expense Boards & Commission Training	4,000 1,000	
		Sub-total Conferences, Meetings & Travel		5,000
620 620	4360 4540	Planning and Economic Development Professional Services General	10,000 80,605	
		Sub-total of Professional Services		90,605
630 630 630 630 630	4750 4760 4765 4775 4780	Dues - Miscellaneous CREST OCPDA-APA Historic Preservation Columbia-Pacific Economic Development Distric	350 5,000 1,200 300 250	
		Sub-total Memberships & Dues		7,100
635	4975	Postage	500	
		Sub-total Postage		500
640	5030	Advertising - Public Notices	8,000	
		Sub-total of Advertising		8,000

		GENERAL FUND (001)		
COMMUN		ELOPMENT (2001)		
650	5145	Printing & Binding - General	800	
		Sub-total of Printing & Binding		800
660	5620	Office Machines	300	
660	5785	Vehicle Repair & Maintenance	400	
660	5825	General Repair & Maintenance	100	
		Sub-total of Repair & Maintenance Services		800
685	6207	Photocopy Machine	630	
		Sub-total of Technology Services		630
		TOTAL MATERIALS & SERVICES		115,68
		TOTAL COMMUNITY DEVELOPMENT		494,745
		CAPITAL IMPROVEMENT FUND - COMMUNITY	DEVELOPMEN	-
	Total Ca	pital Improvement Fund - Community Developme	nt	-
	τοται α	COMMUNITY DEVELOPMENT DEPARTMENT - ALI	FUNDS	494,745

Department: City Hall #2200

Basic Objectives

This department provides for the operation and maintenance of the City Hall building.

Staffing

The public works director provides oversight for maintenance of City Hall. The public works administrative assistant monitors janitorial service performance. Routine maintenance services are provided by a City Shops employee.

Expenditures (by department) CITY HALL # 2200

				Budget for	Fiscal Year 7/1/19	- 6/30/20
Historic:	al Data					
				Proposed by	Approved by	Adopted by
Actual		Adopted Budget		Budget	Budget	Governing
FYE 6/30/17	FYE 6/30/18	FYE 6/30/19	Resources and Requirements	Officer	Committee	Body
			Personnel Services:			
240	191	790	Extra Help	420	420	420
4,946	5,025	6,890	Interfund Wages	7,570	7,570	7,570
386	391	590	FICA Taxes	620	620	620
1,917	1,922	2,670	Insurance	2,900	2,900	2,900
814	917	1,700	Retirement Contributions	2,190	2,190	2,190
712	40	290	Workers' Compensation	260	260	260
9,015	8,486	12,930	Total Personnel Services	13,960	13,960	13,960
0.1	0.1	0.1	FTEs	0.1	0.1	0.1
			Materials and Services:			
1,437	1,086	1,000	Operating Supplies	1,000	1,000	1,000
4,341	5,947	4,750	Repair & Maintenance Supplies	4,750	4,750	4,750
22,603	19,493	20,800	Professional Services	26,490	26,490	26,490
15,279	14,882	14,900	Public Utility Services	15,347	15,347	15,347
963	775	<u>-</u>	Miscellaneous			
44,623	42,183	41,450	Total Materials and Services	47,587	47,587	47,587
53,638	50,669	54,380	Total Expenditures	61,547	61,547	61,547

		GENERAL FUND (001)		
СІТҮ НА	LL (2200))		
		Personnel Services (410 - 415)		
410 412 415 415 415 415 415	2085 2095 2220 2230 2235 2240	Extra Help Interfund Wages FICA Insurance Retirement Contributions Workers' Compensation	420 7,570 620 2,900 2,190 260	
		TOTAL PERSONNEL SERVICES	0.1	13,960
		TOTAL FTEs Materials and Services (515 - 675)	0.1	
515	3265	Custodial Supplies	1,000	
		Sub-total of Operating Supplies		1,000
525 525	3520 3640	Building Materials / Supplies Other Repair & Maintenance Supplies	750 4,000	
		Sub-total of Repair & Maintenance Supplies		4,750
620 620 620 620 620	4365 4370 4375 4376 4540	Janitorial Services Pest Control Elevator Maintenance Fire Alarm System Services Professional Services - General	12,390 100 9,000 2,500 2,500	
		Sub-total of Professional Services		26,490
655 656 657	5205 5475 5505	Electricity - City Hall Natural Gas- City Hall Sanitation - City Hall	10,815 2,060 2,472	
		Sub-total of Public Utility Services		15,347
		TOTAL MATERIALS & SERVICES		47,587
		<u>Capital Outlay</u> (720 - 740)		
740	6650	Machinery & Equipment		-
		TOTAL CAPITAL OUTLAY		-
		TOTAL CITY HALL		61,547

GENERAL FUND (001)		
CITY HALL (2200)		
CAPITAL IMPROVEMENT FUND - CITY HALL		
Machinery & Equipment		
HVAC for 3rd Floor Server Room	13,500	
Digital Archiving	3,000	
Boiler Upgrades	15,000	
Quick disconnect for City Hall (RESILIENCY)	15,000	
Sub-total of Machinery & Equipment		46,500
TOTAL CAPITAL OUTLAY		46,500
TOTAL CITY HALL - ALL FUNDS		108,047

Department: Non-Departmental - Unallocated # 2400

Basic Objectives:

This department accounts for appropriations that benefit all or several departments and appropriations that do not apply to any specific department. Transfers to other funds from the General Fund are budgeted in this department. A schedule of individual transfers may be found in the Detail & Statistical Section.

Community Organization Grants (Social Services – Basic Needs) are distributed from this department with the Budget sub-committee recommendations listed on the last page. A process has been established to set the distribution maximum which equals 0.5% of the previously adopted General Fund budget. The maximum distribution amount for FY 19-20 is \$ 60,420

Staffing

This department provides for no staff positions. Finance Department staff monitors expenditures.

Expenditures (by department) NON-DEPARTMENTAL - UNALLOCATED #2400

Historica	l Data			Budget for	Fiscal Year 7/1/19	- 6/30/20
Actual		Adapted Dudget		Proposed by	Approved by	Adopted by Governing
FYE 6/30/17	FYE 6/30/18	Adopted Budget FYE 6/30/19	Resources and Requirements	Budget Officer	Budget Committee	Body
			Personnel Services:			
57	52	2,220	Interfund Wages	2,070	2,070	2,070
4	4	170	FICA Taxes	160	160	160
81	25	810	Insurance	1,000	1,000	1,000
163	214	550	Retirement Contributions	600	600	600
215	181	90	Worker Compensation	70	70	70
520	476	3,840	Total Personnel Services	3,900	3,900	3,900
0.1	0.1	0.1	FTEs	0.1	0.1	0.1
			Materials and Services:			
2,836	3,091	3,750	Office Supplies	3,750	3,750	3,750
4,075	4,903	5,000	Operating Supplies	5,000	5,000	5,000
3,645	1,970	7,000	Repair & Maintenance Supplies	7,000	7,000	7,000
271,780	271,365	252,010	Professional Services	287,780	287,780	287,780
10,008	10,412	11,000	Memberships & Dues	11,050	11,050	11,050
49,481	45,611	55,100	Communications	55,100	55,100	55,100
-	576	250	Advertising	250	250	250
259,798	257,440	280,350	Insurance	294,368	294,368	294,368
306	61	-	Public Utility Services	-	-	-
5,830	5,860	9,000	Rentals	2,000	2,000	2,000
65,114	88,365	75,580	Miscellaneous	80,820	80,820	80,820
1,495	3,180	3,500	Non-Contract IT Services	3,500	3,500	3,500
674,368	692,834	702,540	Total Materials and Services	750,618	750,618	750,618
			Transfer to Other Funds:			
5,000	5,000	6,000	Unemployment Trust	6,000	6,000	6,000
379,900	398,550	414,479	Emergency Communications Fund	443,912	443,912	443,912
878,100	1,194,100	1,111,110	Parks Operation Fund	1,111,110	1,111,110	1,111,110
-	667	10,000	UAP Transfer to Public Works Fund	10,000	10,000	10,000
81,000	81,000	15,211	Public Works Improvement Fund	-	-	
-	1,400	1,400	Special Police Projects Fund	1,400	1,400	1,400
18,108	-	-	CSO Debt Service Fund	-	-	-
250,000	-	100,000	Capital Improvement Fund	-	-	-
30,475	295,000	30,000	Public Works - Landfill Monitoring	30,000	30,000	30,000
1,642,583	1,975,717	1,688,200	Total Transfer to Other Funds	1,602,422	1,602,422	1,602,422
2,317,471	2,669,027	2,394,580	Total Expenditures	2,356,940	2,356,940	2,356,940

		GENERAL FUND (001)		
NON-DEP	ARTMEN	TAL - UNALLOCATED (2400)			
		Personnel Services (412)			
410 415 415 415 415 415	2095 2220 2230 2235 2240	Interfund Wages FICA Insurance Retirement Contributions Worker Compensation		2,070 160 1,000 600 70	
		TOTAL PERSONNEL SERVICES	TOTAL FTEs	0.1	3,900
		Materials and Services (510 - 675)			
510	3030	Paper		3,750	
		Sub-total of Office Supplies			3,750
515	3310	General Operating Supplies		5,000	
		Sub-total of Operating Supplies			5,000
525	3640	Other Repair & Maintenance Supplies		7,000	
		Sub-total of Repair & Maintenance Supplies			7,000
620 620 620 620 620 620 620 620 620 620	4390 4395 4400 4402 4405 4410 4415 4440 4537 4539 4542	Network Maintenance Email Hosting Internet Connectivity Website Hosting Website Consulting Personnel Legal Services General Professional Services Post Retirement Agreement ABC Transcription Service VOIP Cisco / Obsidian Support Human Resource Contract		$\begin{array}{c} 72,550\\ 1,160\\ 22,020\\ 10,800\\ 1,000\\ 75,000\\ 23,750\\ 12,000\\ 27,000\\ 9,000\\ 33,500\end{array}$	
		Sub-total of Professional Services			287,780
630 630	4785 4796	League of Oregon Cities CEDR		7,300 3,750	
		Sub-total of Memberships & Dues			11,050
635 635 635 635	4920 4930 4975 4980	Cell Phones Telephone - Century Link Postage Postage Meter Fees		17,000 13,000 24,500 600	
		Sub-total of Communications			55,100
640	5020	Advertising - Legal Ads / Notices		250	
		Sub-total of Advertising			250

		GENERAL FUND (001)		
ON-DEF	PARTMEN	TAL - UNALLOCATED (2400)		
645	5060	Insurance - Liability	294,368	
		Sub-total of Insurance		294,36
660	5620	Office Machines	2,000	
		Sub-total of Repair and Maintenance Service		2,00
675	5275	Credit Card Fees	14,800	
675	5940	Taxes and Assessments	5,600	
675	5980	Community Organization (Social Services) Grants	60,420	
		Sub-total of Miscellaneous		80,82
685	6207	Non-Contract IT Services	1,500	
685	6209	Human Resource ApplicantPool	2,000	
		Sub-total of Technology		3,50
		TOTAL MATERIALS & SERVICES		750,61
		Transfers to Other Funds (850)		
850	7520	Unemployment Fund	6,000	
850	7522	UAP Transfer to PW	10,000	
850	7525	Emergency Communications Fund	443,912	
850	7532	Parks / Aquatic Fund	1,111,110	
850	7534	Special Police Projects	1,400	
850	7550	Public Works Fund Landfill Monitoring	30,000	
		Sub-total Transfers to Other Funds		1,602,42
		TOTAL TRANSFERS TO OTHER FUNDS		1,602,42
		TOTAL NON-DEPARTMENTAL - UNALLOCATED		2,356,94
		CAPITAL IMPROVEMENT FUND - NON-DEPARTMENTA	L - UNALLOCATED	
		Software Support Renewals	15,000	
		Computer Replacements	20,000	
		Hardware, Server Replacements & Backup	71,270	
		Total Capital Improvement Fund - Non-Departmental - Un	nallocated	106,27
		TOTAL NON-DEPARTMENTAL - UNALLOCATED ALL FU	JNDS	2,463,21

NON-DEPARTMENTAL - UNALLOCATED (2400)

FY 19-20 COMMUNITY ORGANIZATION (SOCIAL SERVICES - BASIC NEEDS)

Organization	<u>Requested</u>	Recommended <u>Distribution</u>
Astoria Warming Center	8,000	5,500
Clatsop CASA Program	5,000	5,000
Clatsop Comm Action - Food Program	18,000	9,000
The Harbor /Clatsop County Women's Resource Center	12,000	10,000
Helping Hands	25,000	15,000
Lower Columbia Hispanic Center	10,000	6,920
North Coast Food Web	4,000	1,000
Seaside Hall	1,000	-
Senior Citizens Services of Astoria	8,000	8,000
Total Community Organizations (Basic Need Grants)	91.000	60,420



(This page intentionally left blank)

Department: Fire # 2600

Basic Objectives

The fire department is responsible for fire suppression, hazards to life safety, and the treatment of persons with serious medical emergencies. Emergency medical transportation is provided by Medix Ambulance Company. The department houses a regional hazardous materials response team through a contract with the Oregon State Fire Marshals' Office. Six of the team's ten members are provided by the department. In addition to responding within the city limits, the department provides response for the Tongue Point Job Corps Center through a contract for services with the Department of Labor. The department supports the US Coast Guard by providing response to property at Tongue Point as well as the USCG Cutters Alert and Steadfast through memorandums of agreement. A volunteer firefighter program has been in place since 1993 with varying levels of participation/staffing. A student/intern firefighter program was created in 2001 which offers college tuition and sleeping accommodations for three individuals. During "off" time, interns reside at Station 2 in Uniontown. Each intern is assigned to one of the three normal department work shifts. Department personnel have participated in a variety of regional programs including fire cause investigations, the Clatsop County Juvenile Fire Setter Network, the Clatsop County Firefighters Association and is active in assisting with providing firefighter training county-wide. The department provides public fire safety education programs, concentrating on school children regarding proper actions to be taken during a fire emergency. The department also provides portable fire extinguisher training to local businesses upon request. The department participates in a county-wide Mutual Aid system for response to greater alarm fires, both structural and wildland, as well as mass casualty incidents through established mutual aid agreements with all county departments and fire districts. The department also participates as one of 12 lower Columbia River fire agencies in the Maritime Fire Safety Association (MFSA) and the Fire Protection Agency Advisory Council. Consequently, department personnel have been specially trained in shipboard firefighting, and can receive the same from all participants should a shipboard fire emergency occur in Astoria.

Staffing

Fire Department staff currently includes a fire chief position, a deputy chief/training officer, three lieutenants, three driver/engineers, three firefighters, a half-time administrative assistant, three student/intern firefighters and several volunteer firefighters. There is a minimum of two career firefighters on duty at all times. When fully staffed, including intern firefighters, there can be as many as four persons on duty with varying levels of training, expertise and experience.

The department continues to work towards recruiting, training and maintaining a volunteer firefighter contingent to support and supplement career staff. At the present time, the mutual aid agreements with neighboring county departments and districts as well as MFSA agencies are essential to providing adequate emergency services to our community.

Expenditures (by department) FIRE # 2600

Historica	l Data			Budget for	Fiscal Year 7/1/19	- 6/30/20
<u>Actual</u> FYE 6/30/17		Adopted Budget FYE 6/30/19	Resources and Requirements	Proposed by Budget Officer	Approved by Budget Committee	Adopted by Governing Body
			Personnel Services:			
968,417	936,955	976,010	Regular Salaries	1,026,940	1,026,940	1,026,94
53,146	81,913	50,000	Overtime	55,800	55,800	55,8
15,660	18,900	18,900	Department Funded Intern Stipends	18,900	18,900	18,9
12,325	15,238	20,640	Volunteer Wages	20,640	20,640	20,6
14,267	16,021	28,060	Interfund Wages	20,970	20,970	20,9
80,171	80,391	83,660	FICA Taxes	87,460	87,460	87,4
171,088	185,338	242,820	Insurance	267,880	267,880	267,8
196,882	202,206	245,530	Retirement Contributions	306,080	306,080	306,0
38,936	33,113	58,460	Workers' Compensation	44,880	44,880	44,8
1,550,891	1,570,075	1,724,080	Total Personnel Services	1,849,550	1,849,550	1,849,5
12.0	11.5	12.4	FTEs	12.4	12.4	12
			Materials and Services:			
819	1.149	1,400	Office Supplies	2.005	2.005	2.0
55.377	65.067	73.550	Operating Supplies	76.835	76,835	76.8
4,309	5.570	9,300	Repair & Maintenance Supplies	15.010	15.010	15.0
3,054	4.559	6.000	Small Tools & Minor Equipment	6.000	6.000	6.0
7,289	10,213	12,000	City Shop Expenses	19,600	19,600	19.6
6,466	8,860	16.000	Training	25.500	25,500	25.5
5,832	4,789	5.000	Conferences, Meetings & Travel	5.000	5.000	5.0
9,552	9,237	11,600	Professional Services	11,600	11,600	11.6
4,443	3.376	6.600	Volunteer Services	6.600	6.600	6.6
18,764	24,919	26,960	Fire Intern Expense	26,960	26,960	26,9
920	819	1,200	Memberships & Dues	1,200	1.200	20,8
920	019	1,200	Insurance	325	325	1,2
- 826	476	-		325 750	750	7
826 44.186	476 40.556	750	Advertising	750 32.110		
,	- /	50,800	Public Utility Services	- , -	32,110	32,1 44,2
25,156	38,027	45,925	Repair & Maintenance Services	44,215	44,215	,
- 1,597	- 1,602	- 2,250	Rentals/Leasing Technology Services	3,000 6,800	3,000 6,800	3,0 6,8
400 500	010 010	000 005	Tatal Matarials and Osmissa	000 540	000 540	000
188,590	219,219	269,335	Total Materials and Services	283,510	283,510	283,5
			Capital Outlay:			
-	-		Buildings			
-	-		Improvements Other Than Bldgs Machinery & Equipment			
-	-		Total Capital Outlay			
1,739,481	1,789,294	1,993,415	Total Expenditures	2,133,060	2,133,060	2,133,0

		GENERAL FUND (001)		
FIRE DEP	ARTMEN	<u>T</u> (2600)		
		<u>Personnel Services</u> (410 - 415)		
410 410 410	2020 2045 2055	Straight Time - Regular Overtime Department Funded Intern Stipends	1,026,940 55,800 18,900	
410 412 415	2059 2095 2220	Volunteer Wages Interfund Wages FICA	20,640 20,970 87,460	
415 415 415	2230 2235 2240	Insurance Retirement Contributions Workers' Compensation	267,880 306,080 44,880	
		TOTAL PERSONNEL SERVICES TOTAL FTES	12.4	1,849,550
		Materials and Services (510 - 685)		
510	3045	General Office Supplies	2,005	
		Sub-total of Office Supplies		2,005
515 515 515	3180 3185 3190	Fuel, Oil & Lubricants Emergency Medical Supplies Firefighting Equipment	15,000 5,500 5,500	
515 515 515	3195 3200 3205	Fire Prevention/Public Relations Supplies HazMat Supplies Clothing / Uniforms	2,200 900 8,200	
515 515 515	3210 3215 3220	Annual Turnout Purchase Annual Radio / Pager Purchase Annual Hose Purchase	13,500 3,000 4,600	
515 515 515	3225 3230 3240	Annual Nozzle Applications SCBA Maintenance Supplies Wildland / Interface	4,000 2,750 2,000	
515 515	3242 3310	Structural Personal Protective Equipment General Operating Supplies	2,700 6,985	
		Sub-total of Operating Supplies		76,835
525 525 525 525	3510 3520 3530 3535	Building Materials / Supplies Station 2 Building Materials / Supplies Headquarters General - Repair & Maintenance Supplies Radio / Pagers	3,900 7,400 2,210 1,500	
		Sub-total of Repair & Maintenance Supplies		15,010
530	3720	Small Tools	6,000	
		Sub-total of Small Tools		6,000
545 545	3825 3820	Tires - City Shops Vehicle Parts - City Shops	2,000 17,600	
ADOPT		Sub-total of City Shop Expenses FYE 6/30/20		19,600 Page 26-1

		GENERAL FUND (001)		
FIRE DEP	PARTMEN	T (2600)		
<u></u>		<u> (</u>		
610	4075	Outside Training & Schools	18,500	
610	4080	Resource Materials	3,500	
610	4090	Career Development/Career Tuition Reimbursement	3,500	
		Sub-total of Training		25,500
615	4265	Conferences / Meetings / Travel Expenses	5,000	
		Sub-total of Conferences, Meetings & Travel		5,000
620	4420	Physician Adviser Services	3,300	
620	4540	General - Professional Services	1,500	
620	4515	Annual Medical Exams	6,500	
620	4520	Finger Printing/ Screening	300	
		Sub-total of Professional Services		11,600
625	4650	Valuntaar Eirofighter Ingurange	2 000	
625 625	4650 4660	Volunteer Firefighter Insurance Volunteer Awards & Program	3,000 3,600	
020	4000		0,000	
		Sub-total of Volunteer Services		6,600
625	463	5 Department Funded Intern Tuition & Fees	26,960	
		Sub-total of Fire Intern Expense		26,960
630	4750	Various Dues	1,200	
		Sub-total of Memberships & Dues		1,200
640	5020	Advertising - Legal Ads / Notices	750	
		Sub-total of Advertising		750
645	5060	EAP Insurance for volunteers	325	
		Sub-total Insurance Services		325
655	5211	Electricity - Public Safety Building	16,240	
655	5212	Electricity - Fire Station 2	2,700	
656	5450	Natural Gas - Fire Station 2	3,000	
656	5455	Natural Gas - Public Safety Building	7,250	
657	5508	Sanitation - Public Safety Building	2,320	
657	5509	Sanitation - Fire Station 2	600	
		Sub-total of Public Utility Services		32,110
660	5620	Office Machine (Copier Machine)		
660	5710	Radio / Pagers	2,200	
660	5715	Annual SCBA & Breathing Air Compressor Maint	6,500	
660	5716	Quarterly Breathing Air Quality Testing	500	
660	5717	Porta-Count Annual Calibration	1,200	
ADOPT		FYE 6/30/20	,	Page 26-2

		GENERAL FUND (001)		
FIRE DEP	PARTMEN	<u>T</u> (2600)		
660	5720	Defibrillator Maintenance	1,900	
660	5721	Personal Protective Equipment Maintenance	2,700	
660	5725	Eq other than Vehicles/Include Fire Extingushers	1,000	
660	5726	Public Safety Bay Door Maintenance	3,700	
660	5727	Annual Hose Testing	3,600	
660	5728	Annual Ground Ladder Testing	825	
660	5729	Annual Aerial Device/Ladder Testing	2,150	
660	5750	Buildings-Public Safety	4,640	
660	5751	Buildings-Station 2	6,800	
660	5752	Annual Pump Testing - 4 Apparatus	1,500	
660	5785	Motor Vehicles / Auto Body Shop	1,000	
660	5825	General - Repair & Maintenance Services	4,000	
		Sub-total of Repair & Maintenance Services		44,215
665	5860	Photocopy Machines	3,000	
		Sub-total of Rentals/Leasing		3,000
685	6245	Firefighter Response System (FFRS)	1,400	
685	6250	Firehouse Software Maintenance	5,400	
		Sub-total of Technology Services		6,800
		TOTAL MATERIALS & SERVICES		283,510
		TOTAL FIRE DEPARTMENT		2,133,060
		CAPITAL IMPROVEMENT FUND - FIRE DEPT		
		Machinery and Equipment:		
		Overhead Radio/Paging System Upgrade	5,000	
		Truck	40,000	
		iPads/phones for engines	2,000	
		Weight / Cardio Training Eqpt	2,000	
		Subtotal of Machinery and Equipment		49,000
		Pumper Truck Lease Payment 5 of 7		
		Principal Payment	72,250	
		Interest Payment	4,250	
		Subtotal Debt Service		76,500
		TOTAL CAPITAL IMPROVEMENT FUND - FIRE DEPT		125,500
		TOTAL FIRE DEPARTMENT - ALL FUNDS		2,258,560



(This page intentionally left blank)

Department: Police # 2800

Basic Objectives

The members of the Astoria Police Department (APD) provide law enforcement services for the City's residents and visitors, 24 hours every day. The department places particular emphasis on responding to calls for service, investigating crimes and providing for traffic enforcement. The department relies heavily on the community policing method to achieve their goals. The Police Department's motto, developed by Department members, is:

Dedicated to Duty – Committed to Community

Community Policing

The department has been committed to community policing since 1996. Community policing activities are embedded in the actions of the department and enhanced by the Citizen Police Academy, Coffee with a Cop, Social Media and other activities that bring residents into direct involvement with the police during routine conversations instead of during crisis. In 2013, CERT (Community Emergency Response Team) was transferred from the Fire Department to APD. The Team is currently led by a police officer. Funding for CERT activities moved to the Police Special Projects Fund # 136 in 2017.

Technology

The department has made technology a priority to help the agency manage response in the most cost effective manner possible. The department is one of the first agencies in the country to replace the vehicle-mounted mobile computer with an inexpensive tablet technology solution which is completely integrated with the records management, dispatch and criminal justice information systems. The department is the only one in the North Coast using electronic ticket writers and in 2015 invested in a body camera system that integrates completely with their existing vehicle cameras.

<u>Staffing</u>

This budget provides for a Chief of Police, deputy chief, three sergeants, two detectives, ten patrol officers, one administrative services manager and two records specialists.

When fully staffed, the three sergeants and nine patrol officers are assigned to patrol duties. This staffing provides a consistent two officers on duty 24 hours a day, seven days a week. The highest routine staffing level for patrol activities is three officers.

Expenditures (by department) POLICE # 2800

Historica	l Data			Budget for	Fiscal Year 7/1/19	- 6/30/20
		Adapted Duda (Proposed by	Approved by	Adopted by
<u>Actual </u> FYE 6/30/17	FYE 6/30/18	Adopted Budget FYE 6/30/19	Resources and Requirements	Budget Officer	Budget Committee	Governing Body
			Personnel Services:			
1,398,570	1,410,822	1,593,720	Regular Salaries	1,662,680	1,662,680	1,662,680
96,900	102,522	88,510	Overtime	93,180	93,180	93,180
10,660	13,972	10,040	Extra Help	5,490	5,490	5,49
22,274	20,036	30,950	Interfund Wages	21,500	21,500	21,50
114,491	112,955	131,830	FICA Taxes	136,390	136,390	136,39
315,525	303,991	379,870	Insurance	401,000	401,000	401,00
279,916	261,780	348,600	Retirement Contributions	432,130	432,130	432,130
48,159	50,803	62,100	Workers' Compensation	432,130 56,800	432,130 56,800	432,130 56,800
40,109	50,605	02,100	Workers Compensation	30,000	30,000	50,000
2,286,495	2,276,881	2,645,620	Total Personnel Services	2,809,170	2,809,170	2,809,170
19.2	19.2	21.6	FTEs	21.3	21.3	21.3
			Materials and Services:			
6,723	8,044	8.000	Office Supplies	8,850	8,850	8,85
35,345	36,301	58,150	Operating Supplies	60,550	60,550	60,55
9,093	8,495	8,600	Repair & Maintenance Supplies	10,200	10,200	10,20
1,983	1,512	2,500	Small Tools & Minor Equipment	2,500	2,500	2,50
11,449	12,552	14,500	City Shop Expenses	14,500	14,500	14,500
22,643	10,008	26,900	Training	26,900	26,900	26,90
4,271	2,268	3,000	Conferences, Meetings & Travel	3,000	3,000	3,00
2,823	5,497	2,800	Professional Services	8,800	8,800	8,80
625	0,107	2,000	CERT	0,000	0,000	0,00
1,649	200	1.580	Memberships & Dues	1,580	1,580	1.58
636	773	1,400	Communications	1,400	1,400	1,400
85	391	1,400	Advertising	1,000	1,000	1,000
2.229	1.124	1,000	Printing & Binding	4,100	4,100	4,10
2,223	223	300	Public Utility Services	18,990	18,990	18,990
16,644	15,056	21,000	Repair & Maintenance Services	25,400	25,400	25,400
4,724	5,275	7,650	Miscellaneous	7,650	7,650	7,650
17,230	20,531	32,200	Technology Services	39,110	39,110	39,11
138,376	128,250	191,280	Total Materials and Services	234,530	234,530	234,530
	0,200	,200		20 .,000	20.,000	201,00
<u> </u>	-		Capital Outlay: Machinery & Equipment		<u> </u>	
<u> </u>		<u> </u>	Total Capital Outlay			
2,424,871	2,405,131	2,836,900	Total Expenditures	3,043,700	3,043,700	3,043,70

		GENERAL FUND (001)			
	DEPARTM	ENT (2800)			
		Personnel Services (410 - 415)			
410	2020	Straight Time - Regular		1,662,680	
410	2045	Overtime		93,180	
410	2085	Extra Help		5,490	
412	2095	Interfund Wages		21,500	
415	2220	FICA		136,390	
415	2230	Insurance		401,000	
415	2235	Retirement Contributions		432,130	
415	2240	Workers' Compensation		56,800	
		TOTAL PERSONNEL SERVICES	FTEs	21.3	2,809,170
		Materials and Services (510 - 685)	1123	21.5	
- 1 0					
510	3045	General Office Supplies		8,850	
		Sub-total of Office Supplies			8,850
515	3120	Books / Periodicals		800	
515	3125	Clothing / Uniforms / Boots / Gloves		14,500	
515	3130	Photography Supplies		750	
515	3135	Food and Local Meetings		2,400	
515	3180	Fuel, Oil & Lubricants		40,000	
515	3310	General Operating Supplies		2,100	
		Sub-total of Operating Supplies			60,550
525	3520	Building Materials / Supplies		4,600	
525	3640	Other Repair & Maintenance Supplies		5,600	
		Sub-total of Repair & Maintenance Supplies			10,200
530	3720	Small Tools		2,500	
		Sub-total of Small Tools			2,500
545	3820	Vehicle Parts - City Shops		6,500	
545	3825	Tires - City Shops		5,000	
545	3830	General Repair Supplies - City Shops		3,000	
		Sub-total of City Shop Expenses			14,500
610	4055	Computer Training		500	
610	4060	Career Development		18,900	
610	4085	Travel Expenses - Training		2,500	
610	4086	Ammo Training		5,000	
		Sub-total of Training			26,900
615	4260	Conference / Meeting Expense		1,500	
615	4265	Travel - Conferences and Meetings		1,500	
		Sub-Total Conferences, Meetings & Travel			3,000
ADOPT	ED	FYE 6/30/20			Page 28-1

POLICE DEPARTMENT (2800) 620 4425 Medical / Psychological Exams 3,000 620 4430 OSHA Mandated Hearing Tests 800 620 4467 RV Disposals 5,000 Sub-total of Professional Services 8,8 630 4750 Various Dues 1,580 Sub-total Memberships & Dues 1,580 635 4935 Satellite Phones 1,200 635 4975 Postage 200 Sub-total of Communications 1,4 640 5020 Advertising - Legal Ads / Notices 600 640 5022 Advertising - Recruitment 400 Sub-total of Advertising 1,0 650 5135 650 5135 Commercial Printing 800 650 5135 General - Printing & Binding 3,300 Sub-total of Printing and Binding 4,1 655 5217			GENERAL FUND (001)		
6204430OSHA Mandated Hearing Tests8006204467RV Disposals5,000Sub-total of Professional Services8,86304750Various Dues1,580Sub-total Memberships & Dues1,5806354935Satellite Phones1,2006354975Postage200Sub-total of Communications1,46405020Advertising - Legal Ads / Notices6006405022Advertising - Recruitment400Sub-total of Advertising1,051356505135Commercial Printing General - Printing & Binding3,300Sub-total of Printing and Binding4,1			MENT (2800)	DEPARTM	
6204430OSHA Mandated Hearing Tests8006204467RV Disposals5,000Sub-total of Professional Services8,86304750Various Dues1,580Sub-total Memberships & Dues1,5806354935Satellite Phones1,2006354975Postage200Sub-total of Communications1,46405020Advertising - Legal Ads / Notices6006405022Advertising - Recruitment400Sub-total of Advertising1,051356505135Commercial Printing8006505145General - Printing & Binding3,300Sub-total of Printing and Binding4,1					
6204467RV Disposals5,000Sub-total of Professional Services8,86304750Various Dues1,580Sub-total Memberships & Dues1,5806354935Satellite Phones1,2006354975Postage200Sub-total of Communications1,46405020Advertising - Legal Ads / Notices6006405022Advertising - Recruitment400Sub-total of Advertising1,06505135Commercial Printing8006505145General - Printing & Binding3,300Sub-total of Printing and Binding4,1		3,000	Medical / Psychological Exams	4425	620
Sub-total of Professional Services 8,8 630 4750 Various Dues 1,580 Sub-total Memberships & Dues 1,5 635 4935 Satellite Phones 1,200 635 4975 Postage 200 Sub-total of Communications 1,4 640 5020 Advertising - Legal Ads / Notices 600 640 5022 Advertising - Recruitment 400 Sub-total of Advertising 1,0 650 5135 Commercial Printing & Binding 3,300 650 5145 General - Printing & Binding 3,300 Sub-total of Printing and Binding 4,1		800	OSHA Mandated Hearing Tests	4430	620
6304750Various Dues1,580Sub-total Memberships & Dues1,5006354935Satellite Phones1,2006354975Postage200Sub-total of Communications1,46405020Advertising - Legal Ads / Notices6006405022Advertising - Recruitment400Sub-total of Advertising1,06505135Commercial Printing8006505145General - Printing & Binding3,300Sub-total of Printing and Binding4,1		5,000	RV Disposals	4467	620
Sub-total Memberships & Dues1,56354935Satellite Phones1,2006354975Postage200Sub-total of Communications1,46405020Advertising - Legal Ads / Notices6006405022Advertising - Recruitment400Sub-total of AdvertisingRecruitment400Sub-total of Advertising1,06505135Commercial Printing8006505145General - Printing & Binding3,300Sub-total of Printing and Binding4,1	300	;	Sub-total of Professional Services		
6354935Satellite Phones1,2006354975Postage200Sub-total of Communications1,46405020Advertising - Legal Ads / Notices6006405022Advertising - Recruitment400Sub-total of Advertising1,06505135Commercial Printing8006505145General - Printing & Binding3,300Sub-total of Printing and Binding4,1		1,580	Various Dues	4750	630
6354975Postage200Sub-total of Communications1,46405020Advertising - Legal Ads / Notices6006405022Advertising - Recruitment400Sub-total of AdvertisingRecruitment4006505135Commercial Printing8006505145General - Printing & Binding3,300Sub-total of Printing and Binding4,1	580		Sub-total Memberships & Dues		
6354975Postage200Sub-total of Communications1,46405020Advertising - Legal Ads / Notices6006405022Advertising - Recruitment400Sub-total of AdvertisingRecruitment4006505135Commercial Printing8006505145General - Printing & Binding3,300Sub-total of Printing and Binding4,1		4 000		1005	
Sub-total of Communications1,46405020Advertising - Legal Ads / Notices6006405022Advertising - Recruitment400Sub-total of Advertising1,06505135Commercial Printing8006505145General - Printing & Binding3,300Sub-total of Printing and Binding4,1					
640 6405020 5022Advertising - Legal Ads / Notices Advertising - Recruitment600 400Sub-total of Advertising1,0650 6505135 5145Commercial Printing General - Printing & Binding800 3,300Sub-total of Printing and Binding3,3004,1		200	Postage	4975	635
6405022Advertising - Recruitment400Sub-total of Advertising1,06505135Commercial Printing General - Printing & Binding800 3,300Sub-total of Printing and Binding3,3004,1	100		Sub-total of Communications		
6405022Advertising - Recruitment400Sub-total of Advertising1,06505135Commercial Printing General - Printing & Binding800 3,300Sub-total of Printing and Binding3,3004,1		600	Advertising - Legal Ads / Notices	5020	640
6505135Commercial Printing8006505145General - Printing & Binding3,300Sub-total of Printing and Binding4,1					
6505145General - Printing & Binding3,300Sub-total of Printing and Binding4,1	000		Sub-total of Advertising		
6505145General - Printing & Binding3,300Sub-total of Printing and Binding4,1		800	Commercial Printing	5135	650
			-		
655 5217 Electricity - Shooting Range 300	00		Sub-total of Printing and Binding		
1 000 0217 Lieuticity - Shouting Nange 500		300	Electricity Shooting Pange	5017	655
655 5211 Electricity - Public Safety Building 11,760					
656 5450 Natural Gas - Public Safety Building 5,250		-			
657 5508 Sanitation - Public Safety Building 1,680		-	• •		
	000		, ,		
Sub-total of Public Utility Services18,9	190	1	Sub-total of Public Othing Services		
660 5620 Office Machines 3,100		3 100	Office Machines	5620	660
660 5710 Radio / Pagers 2,000		-			
660 5725 Eqpt Other than Veh/Includes Fire extinguishers 1,200		-			
660 5745 Janitorial Services Agreement 11,400		-			
660 5785 Motor Vehicles / Auto Body Shop 5,600		5,600	Motor Vehicles / Auto Body Shop	5785	660
6605825General - Repair & Maintenance Services2,100		2,100	General - Repair & Maintenance Services	5825	660
Sub-total of Repair & Maintenance Services 25,4	100	2	Sub-total of Repair & Maintenance Services		
675 5985 County Drug Enforcement Program 2,250		2.250	County Drug Enforcement Program	5985	675
675 5995 Special Investigation 2,500					
675 6000 Towing 1,000		1,000	Towing	6000	675
675 6035 General - Miscellaneous 900					
675 6035 General -Veterinary Costs 1,000		1,000	General -Veterinary Costs	6035	675
Sub-total of Miscellaneous 7,6	50		Sub-total of Miscellaneous		
6856245Computer Hardware3,500		3,500	Computer Hardware	6245	685
Software Maintenance					
685 6250 Lexipol / Lexipol DTB 6,250			Software Maintenance		

		TOTAL POLICE DEPARTMENT - ALL FUNDS		3,184,230
				140,53
		-		71,58
		Advance Pmt 19-20 Lease + document fees	-	
		Pmt # 2 of Lease # 2830 Pmt 18-19 Lease # 2852	1,000 1,680	
		Interest Payments - Police Vehicle Leases	4 000	
			-0,000	
		Pmt 18-19 Lease # 2852 Advance Pmt 19-20 Lease + document fees	13,800 40,000	
		Pmt # 2 of Lease # 2830	15,100	
		Principal Payments - Police Vehicle Leases		
		Debt Services		00,95
				68,95
		Public Safety Space Needs Study	12,000	
		Squad Room/Evidence Station Updates 1 Shield Replacement	3,100 2,500	
		200 Traffic Cones \$8 ea	1,600	
		3 Taser Replacements \$1500 ea	4,500	
		4 Body Armor Replacements \$1200 ea 3 Patrol Radios \$2000 ea	4,800 6,000	
		1 Workstation replacement for Records Specialist	4,000	
		Kyocera Copy Machince	10,000	
		Machinery and Equipment - Police Department 1 iFocus/Justice conversion fee part 2	20,450	
		CAPITAL IMPROVEMENT FUND - POLICE DEPARTMEI	ΝΤ	
		TOTAL POLICE DEPARTMENT		3,043,70
		TOTAL MATERIALS & SERVICES TOTAL CAPITAL OUTLAY		234,53 -
		Sub-total of Technology Services		39,11
685	6250	Other	15,310	
685	6250	WatchGuard; Cellebrite	7,650	
685 685	6250 6250	File On Q Evidence Recorder Maintenance	3,000 1,500	
685	6250	Saltus	1,900	
OLICE D	EPARTM	ENT (2800)		



(This page intentionally left blank)

Department: Library # 3200

Basic Objectives: Explore Ideas, Engage Minds, Excite Imagination...at the Astoria Library

The Astoria Library is an active and responsive part of the community. Its service priorities are: to create young readers through early childhood literacy, to create comfortable virtual and physical space for its citizens, to provide resources that enable residents of all ages and backgrounds to explore topics of personal interest, to provide access to technology and tools to help residents find, evaluate and use information resources, to stimulate imagination through reading, viewing and listening for pleasure and to work with supporters to maintain adequate financial resources. The Library's activities are guided by the goals and objectives of the Astoria Public Library strategic plan.

With the cooperation of the Astor Library Friends Association and other volunteers, the library offers programs and activities for all ages.

The Library Advisory Board, appointed by the Mayor, assists with the development of library policies. The City Council approves these policies and the library staff implements them.

Staffing

The Library staff consists of a director, two full time senior library assistants, and a pool of temporary part-time library assistants. Volunteers are recruited to serve in capacities to enhance core services.

City of Astoria, Oregon Budget Document GENERAL FUND

Expenditures (by department) LIBRARY # 3200

					Duuget Ioi	Fiscal Year 7/1/19	- 0/30/20
<u>Historical Data</u> <u>Actual Data</u> FYE 6/30/17 FYE	6/30/18	Adopted Budget FYE 6/30/19	Resources and Requireme	nts	Proposed by Budget Officer	Approved by Budget Committee	Adopted by Governing Body
			· · · · · · · · · · · · · · · · · · ·				-
139,157	173,113	186,290	Personnel Services: Regular Salaries		196.240	196,240	196.240
-	-	350	Overtime		360	360	360
86.227	75.437	92.600	Extra Help		99,080	99.080	99,080
7,792	1,066	3,890	Interfund Wages		3,360	3,360	3,360
17,609	18,839	21,660	FICA Taxes		22,880	22,880	22,880
27,587	32,015	38,670	Insurance		37,660	37,660	37,660
28,186	44,891	52,100	Retirement Contributions		68,810	68,810	68,810
585	723	440	Workers' Compensation		430	430	430
307,143	346,084	396,000	Total Personnel Services		428,820	428,820	428,820
5.6	5.9	6.3		FTEs	6.3	6.3	6.3
			Materials and Services:				
3,702	3,821	3,550	Office Supplies		3,550	3,550	3,550
6,236	9,180	7,320	Operating Supplies		7,820	7,820	7,820
53,560	49,364	50,940	Library Materials		54,700	54,700	54,700
2,106	584	2,400	Repair & Maintenance Supplies		6,250	6,250	6,250
1,021	2,897	2,500	Conferences, Meetings & Trave	l	2,500	2,500	2,500
6,024	5,192	3,300	Professional Services		4,800	4,800	4,800
454	765	755	Memberships & Dues		855	855	855
31	17	500	Communications		500	500	500
314	1,068	1,700	Advertising		1,700	1,700	1,700
-	172	100	Printing & Binding		600	600	600
13,437	13,882	16,300	Public Utility Services		16,300	16,300	16,300
23,284	15,510	20,100	Repair & Maintenance Services		22,800	22,800	22,800
3,484	169	1,000	Miscellaneous		1,000	1,000	1,000
1,087	3,277	1,200	Projects Funded by Grants		1,200	1,200	1,200
24,933	25,146	23,610	Technology		27,410	27,410	27,410
139,673	131,044	135,275	Total Materials and Services		151,985	151,985	151,985
			Capital Outlay:				
	2,271		Machinery & Equipment		<u> </u>	<u> </u>	
446,816	479,399	531,275	Total Expenditures		580,805	580,805	580,805

		General Fund (001)		
LIBRARY	(3200)			
		Personnel Services (410 - 415)		
410	2020	Straight Time - Regular	196,240	
410	2045	Overtime	360	
410	2085	Extra Help	99,080	
412	2095	Interfund Wages	3,360	
415	2220 2230	FICA	22,880	
415 415	2230	Insurance Retirement Contributions	37,660 68,810	
415	2233	Workers' Compensation	430	
		TOTAL PERSONNEL SERVICES		
		TOTAL PERSONNEL SERVICES TOTAL FTES	6.3	428,820
		Materials and Services (510 - 685)		
510	3025	Stationery Envelopes	150	
510	3030	Paper	150	
510	3040	Printer Cartridges and Supplies	1,750	
510	3045	General Office Supplies	1,500	
		Sub-total of Office Supplies		3,550
515	3165	Volunteer Program - General	1,000	
515	3308	Barcodes/Book Jackets/Processing Supply	3,500	
515	3310	General Operating Supplies	3,320	
		Sub-total of Operating Supplies		7,820
520	3420	Book Collections, non-fiction	3,600	
520	3421	Book Collections, fiction	5,600	
520	3422	Book Collections, large print	5,000	
520	3423	Audio Books on CD	3,000	
520	3424	Adult/Family/Teen Programs	3,620	
520	3430	DVD Collection	5,000	
520	3435	Magazines	3,000	
520	3440	Newspapers / Review Sources	1,000	
520	3441	Children's collections-birth to age 5	4,600	
520	3442	Children's collections-K-3rd grade	4,250	
520 520	3443 3444	Children's collections- 4th to 6th Children's collections- 7th to 12th	3,500 3,000	
520	3444 3445	Children's Programs	3,500	
520	3443 3450	ODLC-Library2Go Consortium	4,800	
520	3453	Sanborn Maps	730	
520	3457	Fundraising Research Materials	500	
		Sub-total of Library Materials		54,700
525	3520	Building Materials / Supplies	900	
525 525	3520	Flooring and Lighting	900 750	
525	3640	Other Repair & Maintenance Supplies	4,600	
		Sub-total of Repair & Maintenance Supplies		6,250
				Page 30-1

		General Fund (001)		
LIBRARY	(3200)			
615	4265	Travel - Conferences and Meetings	2,500	
		Sub-total of Conferences, Meetings & Travel		2,500
620 620	4432 4445	Background Checks Staff Development	300 500	
620	4540	Professional Services - General	4,000	
		Sub-total of Professional Services		4,800
630 630 630 630	5805 4810 4815 4820	Various Dues American Library Association Public Library Association Oregon Library Association	175 350 80 250	
		Sub-total of Memberships & Dues		855
635	4975	Postage	500	
		Sub-total of Communications		500
640	5030	Advertising	1,700	
		Sub-total of Advertising		1,700
650	5145	Printing & Binding - General	600	
		Sub-total of Printing & Binding		600
655 656 657	5283 5470 5514	Electricity Natural Gas Sanitation	10,500 5,100 700	
		Sub-total of Public Utility Services		16,300
660 660 660 660 660	5620 5635 5745 5760 5770	Office Equipment Microfilm Reader/Printer Maintenance Janitorial Services Agreement Heating Systems Lighting	200 1,200 14,900 3,000 3,500	
		Sub-total of Repair & Maintenance Services		22,800
675	6035	General - Miscellaneous	1,000	
		Sub-total of Miscellaneous		1,000
680	6130	Oregon State Library	1,200	
		Sub-total of Projects Funded by Grants		1,200

		General Fund (001)		
LIBRARY	(3200)			
685	6205	Computer Software / Mobile Hot Spot	5,755	
685	6210	Annual Technical Repair / Replacement	5,000	
685	6260	Library TLC Software Maintenance	16,400	
			255	
		Sub-total of Technology		27,410
		TOTAL MATERIALS & SERVICES		151,985
		TOTAL LIBRARY		580,805
		CAPITAL IMPROVEMENT FUND - LIBRARY		
		Workstations - Public Access	6,000	
		Clean Furniture and Carpets	2,000	
		Renovation Projects	74,500	
		Total Capital Improvement Fund - Library		82,500

SPECIAL REVENUE FUNDS

FUND: CAPITAL IMPROVEMENT # 102

Basic Objectives

This fund was established by Resolution No. 87-32, adopted May 4, 1987, with the proceeds from several sales of City-owned assets including real estate, timber, buildings, improvements, machinery and equipment. The purpose of the fund is to account for monies reserved for capital equipment and projects.

For several years, because of the constraints of the property tax limitation measure, all of the General Fund Capital Outlay was budgeted in this fund.

Oregon Housing Authority – Community Incentive Fund Loan # 2028 is a 15 year loan with 3% interest. Payments began December 31, 2005 and are made annually. This loan was paid in full on July 6, 2018.

Outstanding housing rehabilitation receivables include nine (9) housing rehabilitation loans in the amount of \$77,103, as of June 30, 2018.

Staffing

This fund provides for no staff positions. The Finance Department provides oversight of the expenditures and fund balance.

CAPITAL IMPROVEMENT FUND # 102

Historical Data		_			Fiscal Year 7/1/	0/00/20
Actual	Data	Adopted Budget		Proposed by Budget	Approved by Budget	Adopted by Governing
YE 6/30/17	FYE 6/30/18	FYE 6/30/19	Resources and Requirements	Officer	Committee	Body
			Resources			
1,402,540	1,848,279	1,390,000	Beginning Fund Balance Prior Period Adjustment	1,520,000	1,520,000	1,520,00
294,781	270,000	280,000	Intergovernmental	301,000	301,000	301,00
15,108	28,808	15,000	Interest Earnings	17,700	17,700	17,70
287,855	251,471	220,000	Timber Sale	180,000	180,000	180,00
1,082,785	65,381	-	Gifts, Bequests & Grants	-	-	
5,598	27,370	-	Miscellaneous	-	-	
			Transfer from Other Funds			
250,000	-	100,000	General Fund	-	-	
76,500	76,500	76,500	17th Street Dock Fund	76,500	76,500	76,50
3,415,167	2,567,809	2,081,500	Total Resources	2,095,200	2,095,200	2,095,20
			Requirements			
			Materials & Services:			
			Professional Services			
105,798	69,458	162,000	Public Works	155,250	155,250	155,25
7,690	-	14,000	Parks	14,000	14,000	14,00
11,115	16,311	13,000	Professional Services-Unallocated	60,000	60,000	60,00
		700	Advertising-Unallocated Repair and Maintenance Services	700	700	70
29,580	32,863	80,500	Public Works	70,500	70,500	70,50
		~~ ~~~	Projects Funded by Grants			
		89,500	Community Development	-	-	
<u> </u>			Unallocated	<u> </u>		
154,183	118,632	359,700	Total Materials & Services	300,450	300,450	300,45
			Capital Outlay:			
-	-	10,000	Buildings-Unallocated	10,000	10,000	10,00
			Improvements Other Than Bldgs			
-	3,522	7,500	Unallocated	7,500	7,500	7,50
			Machinery and Equipment			
99,584	86,780	98,000	Network Appropriation-Unallocated	106,270	106,270	106,27
226,867	197,709	179,870	Parks	208,000	208,000	208,00
13,396	88,024	108,000	Library	82,500	82,500	82,50
36,239	56,881	72,900	Police	68,950	68,950	68,95
62,629	21,462	18,700	Fire	49,000	49,000	49,00
804,915	-	-	Public Works	-	-	
-	48,477	14,000	City Hall	46,500	46,500	46,50
<u> </u>	25,657		Finance	4,000	4,000	4,00
1,243,630	528,512	508,970	Total Capital Outlay	582,720	582,720	582,72
			Debt Service			
48,318	49,141	45,020	Principal-Police	68,900	68,900	68,90
66,319	68,215	70,250	Principal-Fire	72,250	72,250	72,25
35,953	37,032	77,500	Principal-Unallocated	-	-	
3,931	3,606	4,010	Interest-Police	2,680	2,680	2,68
10,042	8,145	6,250	Interest-Fire	4,250	4,250	4,25
4,512	3,434	1,600	Interest-Unallocated			
169,075	169,573	204,630	Total Debt Service	148,080	148,080	148,08
<u> </u>	-	150,000	Contingency	200,000	200,000	200,00
1,566,888	816,717	1,223,300	Total Expenditures	1,231,250	1,231,250	1,231,25
1,848,279	1,751,092	108,200	Fund Balance	113,950	113,950	113,95
	- 1 751 002	750,000	Reserved for Future Expenditures	750,000	750,000	750,00
1,848,279	1,751,092	858,200	Ending Fund Balance	863,950	863,950	863,95
3,415,167	2,567,809	2,081,500	Total Requirements	2,095,200	2,095,200	2,095,20
			30			

CAPITAL IMPROVEMENT FUND (102 0000)								
	Materials & Services (620 - 680) FY 19							
620	4450	Property Appraisals	3,500					
620	4455	Forest Management Plan Activities	80,000					
620	4460	Hazardous Tree Removal - Public Works City Properties	35,000					
620	4460	Hazardous Tree Removal - Parks	14,000					
620	4465	Forest Fire Protection	13,750					
620	4466	Millpond Taxes and HOA Dues	13,000					
620	4467		10,000					
620	4540	Professional Services - General	60,000					
		Sub-total of Professional Services		229,250				
640	5030	Advertising - Public Notices	700					
		Sub-total of Advertising		700				
660	5800	Watershed Road Repairs	45,500					
660	5825	•	25,000					
		Sub-total of Repair and Maintenance Services		70,500				
		TOTAL MATERIALS & SERVICES		300,450				
		<u>Capital Outlay (720 - 740)</u>						
		GENERAL FUND:						
720	6400	Buildings	10,000					
		Sub-total Buildings		10,000				
730	6500	Improvements Other Than Buildings	7,500					
		Sub-total Improvements Other Than Buildings		7,500				

740	6650	Machinery & Equipment		
		iFocus Recommended Expenditures	106,270	
		Parks and Recreation	208,000	
		Library	82,500	
		Police Department	68,950	
		Fire Department	49,000	
		Finance Department	4,000	
		City Hall Department	46,500	
l		Sub-total Machinery & Equipment		565,220
		TOTAL CAPITAL OUTLAY		582,720
		Debt Service (810)		
040	<u> </u>	Dringing L. Daliga Makiela Lagona	<u> </u>	
810	6026	Principal - Police Vehicle Leases Interest - Police Vehicle Leases	68,900	
810	6027	Interest - Police Venicle Leases	2,680	
810	6028	Principal - Fire Pumper Truck Lease		
810	6029	Interest - Fire Pumper Truck Lease	72,250	
			4,250	
		Sub-total of Debt Service		148,080
		Contingent Expenditures (910)		
910	8020	Contingency	200,000	
		Sub-total of Contingency		200,000
		Ending Fund Balance (950)		
950	8520	Unappropriated Ending Fund Balance	113,950	
950 950	8520	Reserve for Library Project	750,000	
		Sub-total Ending Fund Balance		863,950
		TOTAL CAPITAL IMPROVEMENT FUND		2,095,200

FUND: UNEMPLOYMENT # 104

Basic Objectives

This fund is maintained for the payment of unemployment claims. The revenue resources are provided by transfers from other operating funds.

Staffing

There is no provision for staff within this fund. The Finance Department supervises payments from this fund.

UNEMPLOYMENT FUND # 104

Historica	l Data		Budget for Fiscal Year 7/1/19 - 6/30/20			
<u>Actual</u> FYE 6/30/17		<u>Adopted Budget</u> FYE 6/30/19	Resources and Requirements	Proposed by Budget Officer	Approved by Budget Committee	Adopted by Governing Body
			Resources			
38,583 382	38,696 568	38,000 600	Beginning Fund Balance Interest Earnings Transfers from Other Fund:	35,560 700	35,560 700	35,560 700
5,000	5,000	5,000	General Fund	6,000	6,000	6,000
43,965	44,264	43,600	Total Resources	42,260	42,260	42,260
			Requirements			
5,269	10,708	10,600	Material and Services: Unemployment claims	20,000	20,000	20,000
-	-	1,000	Contingency	5,000	5,000	5,000
38,696	33,556	32,000	Ending Fund Balance	17,260	17,260	17,260
43,965	44,264	43,600	Total Requirements	42,260	42,260	42,260

2019 / 20 Budget Detail Information

UNEMPLOYMENT FUND (104 0000)						
		Materials and Services (675)				
675	6055	Services-Miscellaneous Unemployment Claims	20,000			
		Contingency	5,000			
		Ending Fund Balance	<u>17,260</u>			
		TOTAL UNEMPLOYMENT FUND	42,260			

FUND: REVOLVING LOAN # 122

Basic Objectives

This fund was created by Resolution No. 86-25, adopted by the City Council on June 2, 1986, to receive loan payments made by the Astoria Dairy Queen, which was the recipient of a Community Development Block Grant received by the City. The grant proceeds were loaned to finance a major expansion and remodeling project. The fund is intended for use as a revolving loan program for other business developments benefiting the community.

On June 1, 1998, by the adoption of Resolution No. 98-20, the City Council transferred the administration of the loan program and \$ 113,450 for use in financing business loans to Enterprise Cascadia, now Craft 3. The amount transferred to the bank is retained as a receivable from Craft 3 on the City financial statements and as a payable to the City of Astoria on Craft 3 financial statements.

Resolution No. 01-30, adopted by the City Council on November 5, 2001 replaced Resolution No. 98-20 and continues the relationship with Craft 3.

Resolution 15-24, adopted by the City Council on July 20, 2015, clarified the name change to Craft 3 and the use and management relationships previously adopted.

City Council approved a loan guarantee using Revolving Loan Funds for the renovation of the Astoria Armory on May 16, 2016. The loan guarantee is not a grant to the Armory and the guarantee amount will scale down over five years. Craft3 provided additional support for the Armory project with a \$45,000 capacity building grant.

<u>Staffing</u>

This fund provides for no staff positions. The Finance Department provides expenditure and fund balance oversight for the fund.

REVOLVING LOAN FUND # 122

Historica	al Data		Budget fo	r Fiscal Year 7/1/19	9- 6/30/20	
<u>Actual</u> FYE 6/30/17		Adopted Budget FYE 6/30/19	Resources and Requirements	Proposed by Budget Officer	Approved by Budget Committee	Adopted by Governing Body
			Resources			
273,602 1,732 20,000	294,754 3,276 57,047	181,700 2,000 -	Beginning Fund Balance Interest on Investments Miscellaneous Income	114,000 2,280 11,940	114,000 2,280 11,940	114,000 2,280 11,940
295,334	355,077	183,700	Total Resources	128,220	128,220	128,220
			<u>Requirements</u>			
580	2,637	130,000	Materials & Services Miscellaneous	123,170	123,170	123,170
-	-	19,500	Contingency	5,050	5,050	5,050
294,754	352,440	34,200	Ending Fund Balance			
295,334	355,077	183,700	Total Requirements	128,220	128,220	128,220
295,334	355,077	183,700	Total Requirements	128,220	128,220	128,220

2019 / 20 Budget Detail Information

REVOLVING LOAN FUND (122 0000)

		Materials and Services (675)		
675 675	6025 6035	Miscellaneous Economic Development Projects Derelict Building Program Support	43,170 80,000	
		Total Materials & Services		123,170
910	8020	Contingency		5,050
950	8520	Ending Fund Balance		0
		TOTAL REVOLVING LOAN FUND		128,220

FUND: COMMUNITY DEVELOPMENT BLOCK GRANT FUND # 125

Basic Objectives

The Community Development Block Grant Fund was established by the adoption of City Council Resolution 18-08, on May 7, 2018. This fund was created to account for the proceeds of Community Development Block Grants (CDBG) the City has been awarded in the amount of \$ 400,000 to provide 0% interest, deferred payment loans to homeowners whose incomes are at or below 80% of median income. The funds are to be used for the repair or renovation of homes to meet health, safety and security standards with a concentrated effort on handicap accessibility modifications. CDBG funds will also be matched with Weatherization Funds received by Community Action Team who will be the certified sub grantee assisting the City with the block grants. The areas to be served will include Clatsop, Columbia and Tillamook counties. The City is required to account for these resources in a separate fund.

<u>Staffing</u>

The budget provides for no staff positions.

COMMUNITY DEVELOPMENT BLOCK GRANT FUND # 125

Budget for Fiscal Year 7/1/19- 6/30/						- 6/30/20
Historic	al Data					
Actual	Data			Proposed by	Approved by	Adopted by
FYE 6/30/17	FYE 6/30/18	Adopted Budget FYE 6/30/19	Resources and Requirements	Budget Officer	Budget Committee	Governing Body
112 0/30/17	112 0/30/10	112 0/30/19	Resources and Requirements	Onicer	Committee	Body
			<u>Resources</u>			
-	-	-	Beginning Fund Balance	-	-	-
		400,000	CDBG	-	-	-
			Loan Repayments	327,000	327,000	327,000
-	-	-	Interest	-	-	-
			Miscellaneous Revenue			
-	-	400,000	Total Resources	327,000	327,000	327,000
			<u>Requirements</u>			
			Materials & Services			
		320,000	Loan Disbursements	261,600	261,600	261,600
		80,000	Program Management Fees	65,400	65,400	65,400
-		400,000	Total Materials & Services	327,000	327,000	327,000
-	-	-	Contingent Expenditures	-	-	-
<u> </u>			Ending Fund Balance	<u> </u>		
<u> </u>		400,000	Total Requirements	327,000	327,000	327,000
			Detail Dudget Information 2040 / 2	•		

Detail Budget Information 2019 / 20

COMMUNITY DEVELOPMENT BLOCK GRANT FUND (125 0000)	
Materials and Services (515 - 660)	

675-6025	Loan Disbursements	261,600	
620-4470	Program Management Fees	65,400	
		_	327,000
	TOTAL HOUSING REHABILITATION LOAN	FUND	327,000

FUND: BUILDING INSPECTION # 128

Basic Objectives

This fund accounts for the activity of the City's building inspection program. This fund was established by City Council Resolution No. 00-11, adopted on March 20, 2000. The activity of the Building Inspection Division is overseen by the Community Development Department of the General Fund and is accounted for as the Building Inspection fund in compliance with ORS 455.210. Maintaining a separate fund provides measurement of the costs of the program as they relate to revenue from charges for services.

<u>Staffing</u>

The Community Development Director oversees the expenditures of this fund. Personal Services provide for a building inspector and a building permit coordinator. These positions are listed in the Community Development Department staffing numbers.

BUILDING INSPECTION FUND # 128

Historica				Budget for	Fiscal Year 7/1/19	- 6/30/20
<u>Actual</u> FYE 6/30/17		Adopted Budget FYE 6/30/19	Resources and Requirements	Proposed by Budget Officer	Approved by Budget Committee	Adopted by Governing Body
			Resources			
350,583	326,528	290,000	Beginning Fund Balance	214,200	214,200	214,200
180,630	161,918	205,000	Charges for Services Miscellaneous Income	200,000	200,000	200,000
3,339	4,689	4,500	Interest on Investments	4,300	4,300	4,300
534,552	493,135	499,500	Total Resources	418,500	418,500	418,50
			Requirements			
			Personnel Services:			
91,640	111,442	119,450	Regular Salaries	130,290	130,290	130,290
11,350	16,700	20,400	Extra Help	20,600	20,600	20,600
7,550	9,462	10,700	FICA Taxes	11,550	11,550	11,55
30,437	33,778	39,000	Insurance	37,060	37,060	37,06
12,450	24,852	23,110	Retirement Contributions	37,670	37,670	37,67
1,659	967	2,590	Workers' Compensation	2,600	2,600	2,60
155,086	197,201	215,250	Total Personnel Services	239,770	239,770	239,77
1.0	2.0	2.0	FTEs	2.2	2.2	2.2
			Materials and Services:			
799	1,934	2,000	Office Supplies	2,000	2,000	2,00
689	825	650	Operating Supplies	650	650	65
1,475	2,055	2,500	Conferences, Meetings & Travel	2,500	2,500	2,50
27,526	3,182	3,450	Professional Services	14,450	14,450	14,45
375	350	350	Memberships & Dues	350	350	35
198	196	500	Communications	500	500	50
143	-	250	Printing & Binding	250	250	25
1,898	384	300	Repair & Maintenance Services	1,230	1,230	1,23
4,625	5,380	7,000	Miscellaneous	7,060	7,060	7,06
37,728	14,306	17,000	Total Materials and Services	28,990	28,990	28,99
			Transfers to Other Funds			
15,210	20,800	20,800	General Fund	20,800	20,800	20,80
15,210	20,800	20,800	Total of Transfer to Other Funds	20,800	20,800	20,80
-	-	75,000	Contingency	50,000	50,000	50,00
208,024	232,307	328,050	Total Expenditures	339,560	339,560	339,56
326,528	260,828	171,450	Ending Fund Balance	78,940	78,940	78,94
534,552	493,135	499,500	Total Requirements	418,500	418,500	418,50

		BUILDING INSPECTION FUND (12	8 3300)		
		Personnel Services (410 - 415)			
410 415 415	2020 2085 2220	Straight Time - Regular Extra Help FICA Taxes		130,290 20,600 11,550	
415 415	2230 2235	Insurance Retirement Contributions		37,060 37,670	
415	2240	Workers' Compensation		2,600	
		TOTAL PERSONNEL SERVICES	FTEs	2.2	239,770
		Materials and Services (510 - 675)			
510	3045	General Office Supplies Code Books and Periodicals		1,000 1,000	
		Sub-total of Office Supplies			2,000
515 515	3180 3310	Fuel, Oil and Lubricants General Operating Supplies		400 250	
		Sub-total Operating Supplies			650
615 615	4260 4265	Conference / Meeting Expense Travel - Conferences / Meetings		2,000 500	
		Sub-total Conferences, Meetings & Travel			2,500
620 620 620	4485 4490 4539	Contract Building Inspection Services Microfilming VOIP Cisco		13,000 1,000 450	
		Sub-total of Professional Services			14,450
630	4750	Various Dues		350	
		Sub-total Memberships & Dues			350
635	4930	Communications		500	
		Sub-total Communications			500
645	5060	EAP Insurance		60	
		Sub-total Insurance			60

		BUILDING INSPECTION FUND (128 3300)	
650	5145	General - Printing and Binding	250	
		Sub-total of Printing and Binding		250
660	5620	Office Machines	300	
660	5825	General - Repair & Maintenance Services	300	
		Sub-total of Repair & Maintenance Services		600
675	5925	VISA Fees	6,500	
675	6035	General - Miscellaneous Services	500	
		Sub-Total of Miscellaneous-Services		7,000
685	6207	Photocopy Machine	630	
		Sub-Total Technology Services		630
		TOTAL MATERIALS & SERVICES		28,990
		Capital Outlay (740)		
740	6650	Machinery & Equipment		-
		TOTAL CAPITAL OUTLAY		-
		Transfer to Other Funds (850)		
850	7555	General Fund	20,800	
		Sub-total Transfer to Other Funds		20,800
		Contingent Expenditures (910)		
910	8020	Contingency	50,000	
		Sub-total Contingency		50,000
		Fund Balance (950)		
950	8520	Unappropriated Ending Fund Balance	78,940	
		Sub-total Ending Fund Balance		78,940
		TOTAL BUILDING INSPECTION FUND		418,500

BUILDING INSPECTION FUND (128 3300) CAPITAL IMPROVEMENT FUND - BUILDING INSPECTION

Total Capital Improvement Fund - Building Inspection

TOTAL BUILDING INSPECTION - ALL FUNDS

418,500

-



(This page intentionally left blank)

FUND: EMERGENCY COMMUNICATIONS # 132

Basic Objectives

This fund was established by Resolution No. 82-14, adopted on July 19, 1982. It supports a Regional Communications Center, which provides emergency and non- emergency call answering and dispatching services for 16 public safety agencies, including the Astoria Police and Fire Departments. Revenues, which are received through the 9-1-1 Emergency Communications System and the agency subscribers to the Center, are deposited into this fund because their use is restricted to development and maintenance of the 9-1-1 emergency telephone system. During FYE June 30, 2000, the 9-1-1 telephone system was upgraded to Enhanced 9-1-1, which adds to the capability of a dispatcher to send appropriate police, fire or medical emergency assistance to an accurate location. All emergency communications costs are reflected in this fund, allowing consistent management of expenditures and realistic fees for the subscribers.

Staffing

This budget provides for a Center manager, a supervisor, six full-time dispatchers, three regular part-time dispatchers and temporary part-time dispatchers as needed. The Communications Center functions within the organizational structure of the Police Department.

EMERGENCY COMMUNICATIONS FUND #132

<u>Historical</u>	<u>Data</u>					<u>- 6/30/20</u>
<u>Actual D</u> YE 6/30/17	<u>ata</u> FYE 6/30/18	Adopted Budget FYE 6/30/19	Resources and Requirements	Proposed by Budget Officer	Approved by Budget Committee	Adopted by Governing Body
			Resources			
709,117	858,778	650,000	Beginning Fund Balance Prior Period Adjustment	750,000	750,000	750,000
277,081	286,697	275,000	Intergovernmental	280,000	280,000	280,000
586,480	595,565	596,736	Charges for Services	719,694	719,694	719,69
6,987	13,084	9,000	Interest on Investments Transfer From Other Funds	13,507	13,507	13,50
379,900	398,550	414,479 <u>6,166</u>	General Fund Public Works	443,912 <u>6,200</u>	443,912 <u>6,200</u>	443,912 6,20
1,959,565	2,152,674	1,951,381	Total Resources	2,213,313	2,213,313	2,213,31
			<u>Requirements</u>			
			Personnel Services:			
518,755	562,904	695,500 89,600	Regular Salaries Overtime	733,800 89.600	733,800 89.600	733,80 89,60
115,200 22,945	96,120 1,867	89,600	Extra Help	89,600	89,600	89,60
49,523	49,752	60,100	FICA Taxes	63.000	63,000	63,00
139,481	135,703	203,900	Insurance	213,700	213,700	213,700
89,699	115,939	145,800	Retirement Contributions	191,100	191,100	191,100
1,756	1,910	1,400	Workers' Compensation	1,400	1,400	1,400
937,359	964,195	1,196,300	Total Personnel Services	1,292,600	1,292,600	1,292,60
11.0	11.0	12.0	FTEs	12.0	12.0	12.0
			Materials and Services:			
1,305	825	4,500	Office Supplies	4,500	4,500	4,500
2,906	1,135	6,000	Operating Supplies	6,000	6,000	6,00
4,482	1,164	3,500	Small Tools & Minor Equipment	3,500	3,500	3,50
3,042 1,914	- 1,620	3,500 2,200	General Repairs / City Shops Training	3,500 3,200	3,500 3,200	3,50 3,20
6,420	9,628	12,000	Conferences, Meetings & Travel	12,000	12,000	3,20 12,00
9,217	3,987	12,800	Professional Services	42,800	42,800	42,80
782	1,097	2,500	Memberships & Dues	2,500	2,500	2,50
6,827	7,429	7,000	Communications	7,000	7,000	7,00
-	165	500	Advertising	500	500	50
3,588	4,251	5,240	Public Utility Services	5,240	5,240	5,24
23,112	24,770	26,250	Repair & Maintenance Services	26,250	26,250	26,25
24,269	32,225	41,200	Technology	58,000	58,000	58,00
75	710	2,500	Miscellaneous	2,500	2,500	2,50
87,939	89,006	129,690	Total Materials and Services	177,490	177,490	177,49
			Capital Outlay:			
22,967	21,734	20,000	Buildings	20,000	20,000	20,00
31,522	25,291	261,000	Machinery & Equipment	148,000	148,000	148,00
54,489	47,025	281,000	Total Capital Outlay	168,000	168,000	168,00
21,000	25,000	25,000	Transfer to Other Fund General Fund	25,000	25,000	25,00
<u> </u>		150,000	Contingency	150,000	150,000	150,00
1,100,787	1,125,226	1,781,990	Total Expenditures	1,813,090	1,813,090	1,813,09
858,778	1,027,448	96,391	Ending Fund Balance	300,223	300,223	300,223
<u> </u>	<u> </u>	73,000	Reserved for Future Capital Expenditure	100,000	100,000	100,000
858,778	1,027,448	169,391	Total Ending Fund Balance	400,223	400,223	400,223

NCY COMMUNICATIONS (132 3400)	EMERGENCY COMMUN		
<u>ices</u> (410 - 415)	ersonnel Services (410 - 415)		
		0000	440
5	traight Time - Regular	2020	410
89,600 63,000	vertime	2045	410
curity 63,000 213,700	ICA - Social Security Isurance	2220 2230	415 415
•	etirement Contributions	2230	415
	/orkers' Compensation	2240	415
.,			
NNEL SERVICES 1,292,	OTAL PERSONNEL SERVICE		
FTEs 12.0			
<u>ervices</u> (510 - 685)	laterials and Services (510 - 6		
opes 500	tationery Envelopes	3025	510
500	aper	3030	510
	rinter Cartridges and Supplies	3040	510
	eneral Office Supplies	3045	510
ce Supplies 4,	ub-total of Office Supplies		
ints 6,000	uel and Lubricants	3180	515
rating Supplies 6,	ub-total of Operating Supplies		
inor Equipment 3,500	mall Tools & Minor Equipment	3720	530
III Tools & Minor Equipment 3,	ub-total of Small Tools & Minor		
/ Vehicle Supplies City Shops 3,500	eneral Repairs / Vehicle Suppl	3830	545
Shops Supplies 3,	ub-total of City Shops Supplies		
100	ertification	4095	610
	ispatch Training	4110	610
ning 3,	ub-total of Training		
eeting Expenses / Recognition10,000ces and Meetings2,000	onferences / Meeting Expense ravel-Conferences and Meeting	4260 4265	615 615
ferences, Meetings & Travel 12,	ub-total of Conferences, Meeti		
rating Supplies 6 inor Equipment 3,500 III Tools & Minor Equipment 3 / Vehicle Supplies City Shops 3,500 Shops Supplies 3 g 100 100 3,000 ming 3,000 eeting Expenses / Recognition 10,000 ces and Meetings 2,000	ub-total of Operating Supplies mall Tools & Minor Equipment ub-total of Small Tools & Minor eneral Repairs / Vehicle Suppl ub-total of City Shops Supplies ertification MD ispatch Training ub-total of Training onferences / Meeting Expense ravel-Conferences and Meeting	3720 3830 4095 4100 4110 4260	530 545 610 610 610

		EMERGENCY COMMUNICATIONS (132 3	400)	
		EMERGENCI COMMUNICATIONS (132 3	400)	
620 620	4495 4539	APCO Frequency Coordination VOIP Cisco/Obsidian Support	3,500 1,800	
620	4540	Professional Services-General	37,500	
		Sub-total of Professional Services		42,800
630	4750	Various Dues	2,500	
		Sub-Total of Memberships & Dues		2,500
635	4940	911 Lines/Non Emergency	6,000	
635	4955		1,000	
		Sub-total of Communications		7,000
640	5030	Advertising - Public Notices	500	
		Sub-total of Advertising		500
655	5215	Electricity - 2210 Coxcomb Drive	2,640	
655	5218	•	500	
655	5219	Electricity - L&C BLDNG	1,200	
655	5216	Electricity - 2195 Coxcomb Drive	900	
		Sub-total of Public Utility Services		5,240
660	5705	Server - Ifocus	26,250	
		Sub-total of Repair & Maintenance Services		26,250
675	6035	General - Miscellaneous	2,500	
		Sub-total of Miscellaneous		2,500
685	6205	911 Web Site Maintenance	1,500	
685	6225	Eventide	3,000	
685	6230	Web based Communication Software	5,000	
685	6235	Computer Hardware Maintenance	8,700	
685	6240	Justice License	6,000	
685	6245	•	1,500	
685	6265	Subscriber reimbursed expenses	31,300	
685	6275	Tailored Solutions	1,000	
		Sub-total of Technology Services		58,000
		TOTAL MATERIALS & SERVICES		177,490
APPRO\	/ED	FYE 6/30/20		Page 42-2

		EMERGENCY COMMUNICATIONS (132 340)	0)	
		<u>Capital Outlay</u> (740)		
720	6400	Communication System Network Maintenance Radio Site Maintenance	20,000	
		Sub-total of Buildings		20,000
740	6650	Machinery & Equipment PC's UPS Batteries Radio Site Cameras Voting Receivers Maintenance Contract Simulcast System GTR Repeater (3) Office Furn Ops Sup	1,000 7,000 2,500 40,000 0 4,500	
		Fire Simulcast	93,000	
		Sub-total of Machinery & Equipment		148,000
		TOTAL CAPITAL OUTLAY		168,000
850	7555	<u>Transfer to Other Funds (850)</u> General Fund	25,000	05 000
		Sub-total Transfers to Other Funds <u>Contingent Expenditures</u> (910)		25,000
910	8020	Contingent Expenditures	150,000	
		Sub-total of Contingent Expenditures		150,000
		Ending Fund Balance (950)		
950 950	8520 8520	Unappropriated Ending Fund Balance Reserved for Future Capital Expenditures	300,223	
300	0020	- Dispatch Consoles	100,000	
		Sub-total of Ending Fund Balance		400,223
		TOTAL EMERGENCY COMMUNICATIONS FUND		2,213,313



(This page intentionally left blank)

FUND: SPECIAL POLICE PROJECTS # 136

Basic Objectives

This fund was established by Resolution No. 94-21, adopted on April 18, 1994. Since the passage of the tax limitation law in 1990, the Astoria Police Department has sought grants and alternate funding sources.

Resolution No. 16-17, adopted on August 1, 2016 changed the fund name to Special Police Project Fund to more closely describe the function and purpose of the fund. The fund may receive contributions from private individuals, organizations and businesses as well as certain grant funds and moneys from court ordered assessments. The Police Department uses these monies to achieve the intended purpose of the resources.

Community Emergency Response Team (CERT) activities are administrated through this fund.

Staffing

This fund operates within the organizational structure of the Police Department. No staff positions are paid from this fund.

SPECIAL POLICE PROJECTS #136

				Budget for	Fiscal Year 7/1/19	- 6/30/20
<u>Historica</u> <u>Actual</u> FYE 6/30/17		Adopted Budget FYE 6/30/19	Resources and Requirements	Proposed by Budget Officer	Approved by Budget Committee	Adopted by Governing Body
			Resources			
10,394	21,804	16,940	Beginning Fund Balance Intergovernmental Revenue	15,520	15,520	15,520
213 12,257	262 1,198	300	Interest Earnings Gifts & Beguests	310 -	310	310
	1,400	1,400	Transfers from Other Funds	1,400	1,400	1,400
22,864	24,664	18,640	Total Resources	17,230	17,230	17,230
			<u>Requirements</u>			
1,060	8,077	15,730	Materials and Services: Operating Supplies Projects Funded by Grants	15,730	15,730	15,730
1,060	8,077	15,730	Total Materials and Services	15,730	15,730	15,730
-	-	2,910	Contingency	1,500	1,500	1,500
1,060	8,077	18,640	Total Expenditures	17,230	17,230	17,230
21,804	16,587		Ending Fund Balance		<u> </u>	
22,864	24,664	18,640	Total Requirements	17,230	17,230	17,230

2019 / 20 Budget Detail Information

		SPECIAL POLICE PROJECTS FUND (136 0000)		
		Materials and Services		
515	3310	Operating Supplies	15,730	
		Total Materials and Services		15,730
		Contingency	_	1,500
		Ending Fund Balance	_	<u> </u>
		TOTAL SPECIAL POLICE PROJECTS FUND		17,230

FUND: PARKS PROJECT FUND # 146

Basic Objectives

The Parks and Recreation Fund was established by Resolution No. 93-52, adopted on December 6, 1993. Resolution No. 12-07, adopted June 4, 2012 revised the name to Parks Project Fund to recognize expanded scope of park related projects. The major resource for this fund is grants and donations, specifically for parks related programs as gifts or in memory of a person. Private individuals, organizations and businesses may contribute by donation to fund park improvements or program enhancements. It is envisioned the fund will grow to a substantial size to help subsidize programs the community wishes to maintain. This fund is the focal point for the development of the Garden of Surging Waves, a park in tribute to the Chinese heritage in Astoria. The Garden of Surging Waves was dedicated on April 19, 2014. The Parks Project Fund will continue to receive gifts and other resources for park related projects, including the Garden of Surging Waves.

Staffing

The Finance Department provides accounting services to this fund.

PARKS PROJECT FUND #146

				Budget for F	iscal Year 7/1/19 ·	- 6/30/20
<u>Historica</u>	al Data					
Actual	Data	Adopted Budget		Proposed by Budget	Approved by Budget	Adopted by Governing
FYE 6/30/17	FYE 6/30/18	FYE 6/30/19	Resources and Requirements	Officer	Committee	Body
			Resources			<u>.</u>
273,913	267,546	77,160	Beginning Fund Balance	40,100	40,100	40,100
-	-		Prior Period Adjustment			
727	9,733	750	Gifts & Bequests	-	-	-
1,175	1,169	1,000	Interest Earnings	800	800	800
275,815	278,448	78,910	Total Resources	40,900	40,900	40,900
			Requirements			
4.000	0.005	05 000	Materials & Services:	05.000	05 000	05 000
4,200	9,665	25,000	Professional Services	25.000	25,000	25,000
4,200	9,665	25,000	Total Materials & Services	25,000	25,000	25,000
			Capital Outlay:			
4,069	-	53,910	Improvements Other Than Bldgs	15,900	15,900	15,900
<u> </u>		<u> </u>	Contingent Expenditures			<u> </u>
8,269	9,665	78,910	Total Expenditures	40,900	40,900	40,900
267,546	268,783	<u> </u>	Ending Fund Balance			
275,815	278,448	78,910	Total Requirements	40,900	40,900	40,900
275,615	270,440	78,910	i otal Requirements	40,900	40,900	40,900

2019 /20 Budget Detail Information

PARKSPROJECT FUND (146 0000)

620	4540	Materials & Services Professional Services	25,000	
		TOTAL MATERIALS & SERVICES		25,000
730	6500	Capital Outlay Improvements Other Than Buildings	15,900	
		TOTAL CAPITAL OUTLAY		15,900
910	8020	Contingency		-
950	8,520	Ending Fund Balance		-
		TOTAL PARKS PROJECT FUND		40,900

FUND: MARITIME MEMORIAL # 148

Basic Objectives

This fund was established by City Council Resolution No. 88-07, adopted on February 16, 1988, in recognition of a strong community desire to construct and maintain a maritime memorial. The resources from this fund come from donations of private citizens, businesses, and organizations to memorialize those lost at sea or to commemorate those with strong ties to the maritime industry.

<u>General</u>

Sited beside the Columbia River, phase one of the Maritime Memorial construction was completed with a dedication ceremony held in October, 1993. During FYE June 30, 1998, donations in the name of one individual were sufficient to construct the second phase of the memorial. There has been steady interest in the memorial with engravings completed in October and May each year. A memorial service, sponsored by the Uniontown Neighborhood Association, is held annually on Memorial Day. The memorial has received nation-wide recognition with donations received from various parts of the country commemorating individuals with Pacific Northwest maritime connections. The memorial continues to receive contributions and requests for new plaques and an expansion began in March, 2019.

Staffing

The Parks and Recreation Director coordinates donations to and expenditures from this fund. The Finance Department provides accounting services for the fund.

MARITIME MEMORIAL FUND # 148

Budget for Fiscal Year 7/1/19 - 6/30/20

L Bartania	al Data			<u>augotion</u>		
<u>Historic</u>	al Data					
A ete	Data			Proposed by	Approved by	Adopted by
Actual		Adopted Budget		Budget	Budget	Governing
FYE 6/30/17	FYE 6/30/18	FYE 6/30/19	Resources and Requirements	Officer	Committee	Body
			<u>Resources</u>			
89,213	100,284	109,900	Beginning Fund Balance	1,000	1,000	1,000
20,175	23,430	15,000	Gifts and Bequests	20,000	20,000	20,000
		50,000	Loan Proceeds	-	-	-
944	1,689	1,200	Interest Earnings	100	100	100
110,332	125,403	176,100	Total Resources	21,100	21,100	21,100
			<u>Requirements</u>			
			Materials & Services:			
-	-	500	Office Supplies	-	-	-
10,048	10,881	7,000	Professional Services	11,100	11,100	11,100
<u>-</u>		7,500	Repair & Maintenance Services			
10,048	10,881	15,000	Total Materials & Services	11,100	11,100	11,100
			Capital Outlay:			
-	-	161,100	Improvements Other Than Bldgs	-	-	-
-	-	-	Contingent Expenditures	-	-	-
			Debt Service:- Principal Only Loan	10,000	10,000	10,000
10,048	10,881	176,100	Total Expenditures	21,100	21,100	21,100
100,284	114,522		Ending Fund Balance			<u> </u>
110,332	125,403	176,100	Total Requirements	21,100	21,100	21,100

2019 / 20 Budget Detail Information

MARITIME MEMORIAL FUND (148 0000)

		Materials and Services		
620	4540	Professional Services - General	11,100	
		TOTAL MATERIALS & SERVICES		11,100
		Capital Outlay		
730	6500	Improvements Other Than Buildings		
		TOTAL CAPITAL OUTLAY		-
		Contingency		-
		Debt Service	10.000	
		Principal Only Loan from Astor West URD	10,000	10,000
		Ending Fund Balance		-
		TOTAL MARITIME MEMORIAL FUND		21,100

FUND: PARKS OPERATION # 158

Basic Objectives

This fund was established by City Council Resolution 12-07 adopted on June 4, 2012 to consolidate parks functions into one fund.

The following pages contain summary information of resources and expenditures for the departments of the Parks Operation Fund. Those departments are:

Aquatics	# 4100
Parks Recreation and Administration	# 4200
Parks Maintenance	# 4300

The Parks Operation Fund is a governmental fund. It operates from program fees and a transfer from the City's General Fund. This fund accounts for the activities involved in providing recreational services to the residents of the City including operation of Astoria Aquatic Center; maintenance of City parks and operation of Oceanview Cemetery.

Staffing

All of the employees of this fund are under the supervision of the Parks and Recreation Director. Full time staffing includes: Parks and Recreation Director; one manager; three recreation coordinators; one maintenance supervisor; one pool supervisor; two full time maintenance workers; one administrative assistant; and, part-time employees, as needed.

PARKS OPERATION FUND #158

Historica				Budget for Fiscal Year 7/1/19- 6/30/20		
Actual FYE 6/30/17		Adopted Budget FYE 6/30/19	Resources and Requirements	Proposed by Budget Officer	Approved by Budget Committee	Adopted by Governing Body
			Resources			
6,197	102,450	-	Beginning Fund Balance Charges for Services	510,000	510,000	510,000
394,696	479,382	520,000	Aquatic Fees	510,000	510,000	510,000
664,604	628,275	625,100	Recreation Fees	700,000	700,000	700,000
84,300	81,569	90,000	Maintenance Fees	99,500	99,500	99,500
			Transfers from Other Funds:			
878,100	1,194,100	1,111,110	General Fund	1,111,110	1,111,110	1,111,11
-	116,700	360,350	Promote Astoria	320,200	320,200	320,20
70,000	70,000	70,000	17th Street Dock	70,000	70,000	70,00
2,097,897	2,672,476	2,776,560	Total Resources	3,320,810	3,320,810	3,320,810
			Requirements (by department)			
706,475	836,710	920,410	Aquatic	935,940	935,940	935,940
902,957	1,045,636	1,212,620	Parks-Recreation / Administration	1,183,140	1,183,140	1,183,140
386,015	392,917	643,530	Maintenance	643,260	643,260	643,260
	-		Contingency	100,000	100,000	100,000
1,995,447	2,275,263	2,776,560	Total Expenditures	2,862,340	2,862,340	2,862,34
102,450	397,213		Ending Fund Balance	358,470	358,470	358,47
2,097,897	2,672,476	2,776,560	Total Requirements	3,220,810	3,220,810	3,220,81

This fund (#158) is set up to account for all parks related functions: Aquatics; Recreation/Administration; Maintenance; and, Cemetery operations. The Aquatic function is designated as Department 4100; the Recreation/Administration as Department 4200; Maintenance and Cemetery operations are combined as Department 4300.

City of Astoria, Oregon Budget Document PARKS OPERATION FUND # 158 Summary of Expenditures

Historic	al Data			Budget for	Budget for Fiscal Year 7/1/19 - 6/30/2		
<u>Actual</u> YE 6/30/17		Adopted Budget FYE 6/30/19	Resources and Requirements	Proposed by Budget Officer	Approved by Budget Committee	Adopted by Governing Body	
			Personnel Services:				
439,596	575,456	588,350	Aquatic Facility	630,010	630,010	630,01	
752,589	832,890	989,130	Recreation / Administration	1,074,450	1,074,450	1,074,45	
238,395	234,892	381,780	Maintenance	410,930	410,930	410,930	
1,430,580	1,643,238	1,959,260	Total Personal Services	2,115,390	2,115,390	2,115,390	
			Materials & Services:				
266,879	261,254	332,060	Aquatic Facility	305,930	305,930	305,93	
150,368	202,657	223,490	Recreation / Administration	208,690	208,690	208,69	
147,620	158,025	261,750	Maintenance	232,330	232,330	232,33	
564,867	621,936	817,300	Total Materials & Services	746,950	746,950	746,950	
			Capital Outlay:				
-	-	-	Aquatic Facility	-	-		
-	10,089	-	Recreation / Administration	-	-		
<u> </u>			Maintenance				
-	10,089	-	Total Capital Outlay	-	-		
		<u> </u>	Contingency	100,000	100,000	100,00	
102,450	397,213	. <u> </u>	Ending Fund Balance	358,470	358,470	358,47	
2,097,897	2,672,476	2,776,560	Total Expenditures	3,320,810	3,320,810	3,320,81	

This fund (#158) is set up to account for all parks related functions: Aquatics; Recreation/Administration; Maintenance; and, Cemetery operations. The Aquatic function is designated as Department 4100; the Recreation/Administration as Department 4200; Maintenance and Cemetery operations are combined as Department 4300. Prior year history, budget and actual, is retained in the respective budget presentations for these departments.



(This page intentionally left blank)

FUND: PARKS OPERATION

Department: Aquatics # 4100

Basic Objectives

The indoor Astoria Aquatic Center became operational on June 13, 1998. It offers a 6-lane lap pool, a warm water recreation pool with therapy swim apparatus, a river current channel, a splash fountain, a large slide, a wading pool and a spa. Dry land components include a large fitness room and a concession stand. The center attracts users from a large area around Astoria. Resources of the fund are from charges for services provided by the facility.

Staffing

Staffing consists of two full-time employee. Temporary employees fill the function of life guards and support staff.

City of Astoria, Oregon Budget Document PARKS OPERATION FUND

Expenditures (by department) PARKS OPERATION-AQUATICS # 4100

Historic	al Data			Budget for	Fiscal Year 7/1	/19 - 6/30/20
Actual		Adopted Budget		Proposed by Budget	Approved by Budget	Adopted by Governing
FYE 6/30/17	FYE 6/30/18	FYE 6/30/19	Resources and Requirements	Officer	Committee	Body
			Personnel Services:			
58,896	91,863	116,970	Regular Salaries	119,100	119,100	119,10
-	537	-	Overtime	-	-	
296,723	355,764	321,780	Extra Help	349,020	349,020	349,02
26,958	33,811	33,570	FICA Taxes	35,820	35,820	35,82
20,684	36,747	43,310	Insurance	45,220	45,220	45,22
30,869	48,320	53,600	Retirement Contributions	61,840	61,840	61,84
5,466	8,414	19,120	Workers' Compensation	19,010	19,010	19,01
439,596	575,456	588,350	Total Personal Services	630,010	630,010	630,01
9.9	12.7	14.0	FTEs	14.0	14.0	14.
			Materials and Services:			
1.660	1.637	1,700	Office Supplies	1,900	1.900	1.90
1,533	456	1,000	Concession Supplies	1,000	1,000	1,00
5,533	3,191	6,500	Retail Supplies	6,500	6,500	6,50
64,874	56,406	66,400	Operating Supplies	59,500	59,500	59,50
9,090	6,002	7,900	Repair & Maintenance Supplies	6,770	6,770	6,77
10,160	11,882	15,300	Training	12,300	12,300	12,30
1,982	2,611	1,500	Conferences, Meetings & Travel	2,500	2,500	2,50
13,534	18,990	32,540	Professional Services	31,940	31,940	31,94
- 10,00		350	Memberships & Dues	-	-	01,04
1,289	1,306	3,120	Communications	3,220	3,220	3,22
624	547	2,000	Advertising	1,000	1,000	1,00
- 024		500	Printing & Binding	500	500	50
126,495	116,418	154,550	Public Utility Services	143.600	143.600	143.60
19,578	28,418	19,800	Repair & Maintenance Services	18,800	18,800	18,80
2,737	1,476	2,500	Rentals	1,500	1,500	1,50
7,790	7,843	8,800	Miscellaneous	7,300	7,300	7,30
-	4,071	7,600	Technology Services	7,600	7,600	7,60
266,879	261,254	332,060	Total Materials and Services	305,930	305,930	305,93
			Capital Outlay:			
-			Machinery & Equipment			
		<u> </u>	Total Capital Outlay	<u> </u>		
706,475	836,710	920,410	Total Expenditures	935,940	935,940	935,94

This fund (#158) is set up to account for all parks related functions: Aquatics; Recreation/Administration; Maintenance; and, Cemetery operations. The Aquatic function is designated as Department 4100; the Recreation/Administration as Department 4200; Maintenance and Cemetery operations are combined as Department 4300. Prior year history, budget and actual, is retained in the respective budget presentations for these departments.

		PARKS OPERATION FUND (158	3)		
PARKS	OPERAT	ION-AQUATICS (4100)			
		<u>Personnel Services</u> (410 - 415)			
410	2020	Straight Time - Regular	119	9,100	
410	2045	Overtime			
410	2085	Extra Help	349	9,020	
412	2095	Interfund Wages			
415	2220	FICA - Social Security	3	5,820	
415	2225	Insurance	4	5,220	
415	2235	Retirement Contributions	6	1,840	
415	2240	Workers' Compensation	19	9,010	
		TOTAL PERSONNEL SERVICES			630,010
			FTEs	14.4	
		Materials and Services (510 - 685)			
510	3045	General Office Supplies		1,900	
		Sub-total of Office Supplies			1,900
515	3140	First Aid Supplies		500	
515	3160	Program Supplies	Į	5,000	
515	3170	Concession Stand Supplies		1,000	
515	3175	Retail Item Supplies		5,500	
515	3265	Custodial Supplies		3,000	
515	3270	Chemicals		9,000	
515	3310	General Operating Supplies		7,000	
		Sub-total of Operating Supplies			67,000
525	3520	Building Materials / Supplies		1,300	
525	3540	Paint and Paint Supplies		700	
525	3545	Plumbing Supplies		2,000	
525	3550	Electrical Supplies		270	
525	3640	Other Repair and Maintenance Supplies		2,500	
		Sub-total Repair and Maintenance Supplies			6,770
610	4085	Travel Expense - Training		3,000	
610	4105	Life Guard Services	8	8,800	
610	4115	Workshops		500	
		Sub-total of Training			12,300
ED		EVE 6/20/20			Page 53-1

	PARKS OPERATION FUND (158)						
PARKS	OPERAT	ION-AQUATICS (4100)					
615 615	4260 4265	Conferences / Meeting Expense Travel - Conferences and Meeting	500 2,000				
		Sub-total of Conferences, Meetings & Travel		2,500			
620 620	4432 4540	Background Checks Professional Services - General	1,000 30,940				
		Sub-total of Professional Services		31,940			
635 635	4920 4965	Cell Phones Charter Cable	1,920 1,300				
		Sub-total of Communications		3,220			
640	5030	Advertising - Public Notices	1,000				
		Sub-total of Advertising		1,000			
650	5145	General - Printing & Binding	500				
		Sub-total of Printing & Binding		500			
655 656 657	5289 5479 5517	Electricity Natural Gas Sanitation	85,600 50,000 8,000				
		Sub-total of Public Utility Services		143,600			
660 660 660 660 660	5750 5755 5760 5765 5825	Buildings Electrical Heating Systems Plumbing General Repair & Maintenance Services	500 300 8,000 4,000 6,000				
		Sub-total of Repair & Maintenance Services		18,800			
665	5865	Rental Equipment	1,500				
		Sub-total of Rentals		1,500			

		PARKS OPERATION FUND (158)		
		ION-AQUATICS (4100)	4 0 0 0	
675	5925	Credit Card Fees	4,800	
675		Licenses and Permits	1,500	
675	6035	General - Miscellaneous	1,000	
		Sub-total of Miscellaneous		7,300
685	6255	Software Maintenance Agreement	7,600	
		Sub-total of Technology Services		7,600
		TOTAL MATERIALS & SERVICES		305,930
		<u>Capital Outlay (720 - 740)</u>		
		TOTAL CAPITAL OUTLAY		-
		TOTAL PARKS OPERATION-AQUATICS		935,940
		CAPITAL IMPROVEMENT FUND - AQUATICS		
		Aquatic Center Capital Repairs	30,000	
		Aquatic Center Facility Equipment	15,000	
		Total Capital Improvement Fund - Aquatics		45,000
	TOTAL	AQUATICS - ALL FUNDS		980,940



(This page intentionally left blank)

FUND: PARKS OPERATION

Department: Recreation / Administration # 4200

Basic Objectives

This department oversees parks and recreation activities for the City. The department coordinates recreational sporting activities throughout the year, including softball, track meets, volleyball, basketball, football, and tennis. The department also coordinates a full program of classes and a variety of special events. Daycare services are provided through this department as well.

<u>Staffing</u>

The full-time staff for this department consists of a director, a manager, two recreation coordinators and an administrative assistant. Temporary employees are hired at various times throughout the year as recreation support staff.

City of Astoria, Oregon Budget Document PARKS OPERATION FUND

Expenditures (by department) RECREATION / ADMINSTRATION # 4200

l linterio e	Dete			Budget for	Fiscal Year 7/1/19	- 6/30/20
Actual	Historical Data <u>Actual Data</u> Adopted Budget		Proposed by Budget	Approved by Budget	Adopted by Governing	
FYE 6/30/17	FYE 6/30/18	FYE 6/30/19	Resources and Requirements	Officer	Committee	Body
			Personnel Services:			
229,348	269,305	320,170	Regular Salaries	329,770	329,770	329,770
2,578	219	730	Overtime	770	770	770
354,347	376,259	417,150	Extra Help	460,350	460,350	460,350
44,383	48,907	56,460	FICA Taxes	60,510	60,510	60,510
46,565	58,259	64,250	Insurance	92,020	92,020	92,020
68,057	63,830	113,130	Retirement Contributions	113,810	113,810	113,810
7,311	16,111	17,240	Workers' Compensation	17,220	17,220	17,220
752,589	832,890	989,130	Total Personal Services	1,074,450	1,074,450	1,074,450
19.9	22.1	20.9	FTEs	20.9	20.9	20.9
			Materials and Services:			
4,048	10,178	10,140	Office Supplies	10,140	10,140	10,140
62,261	66,015	79,280	Operating Supplies	66,350	66,350	66,350
1,728	10,175	4,290	Repair & Maintenance Supplies	4,290	4,290	4,290
15	-	-	Small Tools & Minor Equipment	-	-	
1,707	4,315	13,800	Training	2,000	2.000	2,000
3,996	5,942	12,330	Conferences, Meetings & Travel	12,330	12,330	12,330
24,617	44,648	27,990	Professional Services	38,800	38,800	38,800
800	1,050	-	Memberships & Dues	1,050	1,050	1,050
2,811	2,679	4,930	Communications	6,640	6,640	6,640
6,922	8,555	7,000	Advertising	9,600	9,600	9,600
1,374	-	10,130	Printing & Binding	10,130	10,130	10,130
6,543	8,305	6,580	Repair & Maintenance Services	6,580	6,580	6,580
2,469	-	2,380	Rentals	2,380	2,380	2,380
23,004	27,937	28,270	Fee & Charge Programs	28,270	28,270	28,270
6,048	6,297	6,490	Miscellaneous / VISA Fees	6,490	6,490	6,490
2,025	6,561	9,880	Technology Services	3,640	3,640	3,640
150,368	202,657	223,490	Total Materials and Services	208,690	208,690	208,690
			Capital Outlay:			
-	10,089		Machinery & Equipment	-	-	-
<u> </u>	10.089	<u> </u>	Total Capital Outlay		<u> </u>	
<u> </u>		<u> </u>	Ending Fund Balance	358,470	358,470	358,470
902,957	1,045,636	1,212,620	Total Expenditures	1,641,610	1,641,610	1,641,610

This fund (#158) is set up to account for all parks related functions: Aquatics; Recreation/Administration; Maintenance; and, Cemetery operations. The Aquatic function is designated as Department 4100; the Recreation/Administration as Department 4200; Maintenance and Cemetery operations are combined as Department 4300. Prior year history, budget and actual, is retained in the respective budget presentations for these departments.

		PARKS OPERATION FUND (158)		
PARKS	OPERAT	ION-RECREATION / ADMINISTRATION (4200))		
		Personnel Services (410 - 415)			
410	2020	Straight Time - Regular		329,770	
410	2045	Overtime		770	
415	2085	Extra Help		460,350	
415	2220	FICA -Social Security		60,510	
415	2230	Insurance		92,020	
415	2235	Retirement Contributions		113,810	
415	2240	Workers' Compensation		17,220	
		TOTAL PERSONNEL SERVICES			1,074,450
			FTEs	20.9	
		Materials and Services (510 - 685)			
510	3030	Paper		550	
510	3035	Special Paper		70	
510	3040	Printer Cartridges and Supplies		2,000	
510	3045	General Office Supplies		7,520	
		Sub-total of Office Supplies			10,140
515	3125	Clothing / Uniforms / Boots / Gloves		5,500	
515	3135	Food and Local Meetings		2,750	
515	3140	First Aid Supplies		1,300	
515	3150	Awards		1,000	
515	3155	Sports Equipment		5,000	
515	3160	Program Supplies		50,800	
		Sub-total of Operating Supplies			66,350
525	3520	Building Materials / Supplies		3,590	
525	3640	Other Repair & Maintenance Supplies		700	
		Sub-total Repair & Maintenance Supplies			4,290
610	4085	Travel Expenses - Training		1,000	
610	4115	Workshops		1,000	
		Sub-total of Training			2,000

		PARKS OPERATION FUND (158)		
PARKS		ION-RECREATION / ADMINISTRATION (4200)		
615	4260	Conference / Meeting Expense	5,880	
615	4265	Travel - Conferences and Meetings	6,450	
010	1200	Traver Conferences and Meetings	0,100	
		Sub-total of Conferences, Meetings & Travel		12,330
620	4390	Network Maintenance	5,000	
620	4432	Background Checks	4,870	
620	4435	Sports Officials	810	
620	4540	General Professional Services	28,120	
		Sub-total of Professional Services		38,800
630	4800	National Recreation and Parks Association	650	
630	4800		400	
030	4000	Oregon Recreation and Parks Associaition	400	
		Sub-total of Memberships and Dues		1,050
635	4920	Cell Phones	3,740	
635	4975	Postage	2,900	
		Sub-total of Communications		6,640
640	5030	Advertising Dublis Notices	800	
640 640	5030 5035	Advertising - Public Notices Advertising - Recreation Promotion	8,800	
040	3033	Advertising - Recreation Fromotion	0,000	
		Sub-total of Advertising		9,600
650	5135	Commercial Printing	8,370	
650	5145	General - Printing & Binding	1,760	
		Sub-total of Printing & Binding		10,130
660	5620	Office Machines	3,780	
660	5725	Equipment other than Vehicles	270	
660	5730	Sports Equipment	2,530	
		Sub-total of Repair & Maintenance Services		6,580
665	5865	Rental Equipment	2,380	
		Sub-total of Rentals		2,380

PARKS OPERATION FUND (158)						
PARKS	ΟΡΕΒΔΤ	ION-RECREATION / ADMINISTRATION (4200)				
670	5890	Parks & Recreation Fee & Charge Programs	28,270			
		Sub-total of Fee & Charge Programs		28,270		
675	5925	Visa Fees	6,490			
		Sub-total of Miscellaneous		6,490		
685	6205	Computer Software	3,000			
685	6245	Computer Hardware	310			
685	6207	Non Contract IT Services	330			
		Sub-total of Technology Services		3,640		
		TOTAL MATERIALS & SERVICES		208,690		
		Capital Outlay (740)	-			
740	6650	Machinery & Equipment				
		Sub-total of Machinery & Equipment		-		
		TOTAL CAPITAL OUTLAY		-		
		Ending Fund Balance (950)				
950	8520	Unappropriated Ending Fund Balance		358,470		
		TOTAL PARKS OPERATION - RECREATION / ADMINI	STRATION	1,641,610		
	CAPITA	L IMPROVEMENT FUND - PARKS AND RECREATION -		ON		
		Occonview Compton Master Planning	100.000			
		Oceanview Cemetery Master Planning RecTrac Module Migration and Tracking Upgrades	100,000 10,000			
		Recreation Facility Capital Repairs	30,000			
		Recreation Facility Equipment	15,000			
		Total Capital Improvement Fund - Recreation / Admin	istration	155,000		
		TOTAL RECREATION / ADMINISTRATION - ALL FUND	19	1,796,610		



(This page intentionally left blank)

FUND: PARKS OPERATION

Department: Maintenance # 4300

Basic Objectives

The Parks Maintenance Department oversees parks and cemetery maintenance. The City maintains over sixty park sites, trails, community halls and Oceanview Cemetery. In addition, the department also provides maintenance for the aquatic facility, three tennis courts, eight playgrounds, ten ball fields, four basketball courts and one boat launch ramp/fishing dock. Employees of this department prepare graves as required and provide cemetery maintenance.

<u>Staffing</u>

The full-time staff for this department consists of a park maintenance supervisor and two park maintainers. Temporary employees are hired at various times throughout the year, to help maintain the parks and recreation facilities.

Budget Document PARKS OPERATION FUND

Expenditures (by department) MAINTENANCE # 4300

Historica	al Data			Budget fo	r Fiscal Year 7/1/18	- 6/30/19
Actual		Adopted Budget		Proposed by Budget	Approved by Budget	Adopted by Governing
FYE 6/30/17	FYE 6/30/18	FYE 6/30/19	Resources and Requirements	Officer	Committee	Body
			Personnel Services:			
121,571	122,130	179,340	Regular Salaries	185,980	185,980	185,980
1,023	79	260	Overtime	400	400	400
22,740	32,675	61,200	Extra Help	74,920	74,920	74,920
10,607	3,880	11,180	Interfund Wages	4,470	4,470	4,470
11,610	11,851	19,280	FICA Taxes	20,330	20,330	20,330
43,165	40,185	63,880	Insurance	63,740	63,740	63,740
17,962	17,937	33,140	Retirement Contributions	47,830	47,830	47,830
9,717	6,155	13,500	Workers' Compensation	13,260	13,260	13,260
238,395	234,892	381,780	Total Personnel Services	410,930	410,930	410,930
4.1	4.2	5.1	FTEs	5.2	5.2	5.2
			Materials and Services:			
1,083	415	1,590	Office Supplies	700	700	700
30,230	27,186	56,040	Operating Supplies	46,600	46,600	46,600
31,407	32,463	70,210	Repair & Maintenance Supplies	54,100	54,100	54,100
4,905	3,524	8,390	Small Tools & Minor Equipment	5,500	5,500	5,500
3,584	6,292	6,120	City Shop Expenses	5,200	5,200	5,200
6,530	1,477	8,360	Training	7,500	7,500	7,500
25,629	38,390	40,740	Professional Services	40,500	40,500	40,500
756	-	1,150	Membership & Dues	1,150	1,150	1,150
57	2,062	4,510	Communications	4,000	4,000	4,000
-	_,	-	Printing & Binding	100	100	100
614	-	1,000	Advertising	1,000	1,000	1.000
27,190	25,680	30,420	Public Utility Services	30,250	30,250	30,250
8,230	10,955	23,540	Repair & Maintenance Services	26,030	26,030	26,030
3,220	4,020	5,430	Rentals	4,900	4,900	4,900
4,185	1,544	4,250	Miscellaneous	4,800	4,800	4,800
	4,017		Technology Services			
147,620	158,025	261,750	Total Materials and Services	232,330	232,330	232,330
			Capital Outlay:			
-	-	-	Buildings	-	-	-
-	-	-	Improvements Other Than Buildings	-	-	-
		<u> </u>	Machinery & Equipment		<u> </u>	
<u> </u>		<u> </u>	Total Capital Outlay		<u>-</u> .	
386,015	392,917	643,530	Total Expenditures	643,260	643,260	643,260

This fund (#158) is set up to account for all parks related functions: Aquatics; Recreation/Administration; Maintenance; and, Cemetery operations. The Aquatic function is designated as Department 4100; the Recreation/Administration as Department 4200; Maintenance and Cemetery operations are combined as Department 4300. Prior year history, budget and actual, is retained in the respective budget presentations for these departments.

		PARKS OPERATION FU	ND (158)		
PARKS	OPERAT	ION-MAINTENANCE (4300)			
		Personnel Services (410 - 415)			
410	2020	Straight Time - Regular		185,980	
410	2045	Overtime		400	
415	2085	Extra Help		74,920	
415	2095	Interfund Wages		4,470	
415	2220	FICA -Social Security		20,330	
415	2230	Insurance		63,740	
415	2235	Retirement Contributions		47,830	
415	2240	Workers' Compensation		13,260	
		TOTAL PERSONNEL SERVICES			410,930
			FTEs	5.2	
l		Materials and Services (510 - 685)			
510	3030	Paper		300	
510	3045	General Office Supplies		400	
		Sub-total of Office Supplies			700
515	3118	Cemetery Liners		2,000	
515	3125	Clothing / Uniforms / Boots / Gloves		2,500	
515	3140	First Aid Supplies		300	
515	3155	Sports Equipment		1,300	
515	3180	Fuel, Oil & Lubricants		8,000	
515	3235	Seed / Top Dressing Fields		2,000	
515	3240	Trees / Shrubs / Flowers		2,000	
515	3245	Fertilizers / Pesticides		2,000	
515	3250	Bark Mulch / Top Soil / Sawdust		4,000	
515	3255	Gypsum and Field Line Paint		500	
515	3260	Playground Chips		4,500	
515	3265	Custodial Supplies		2,500	
515	3290	Heating Oil - Cemetery		500	
515	3295	Heating Oil - Shively Hall		1,000	
515	3310	General Operating Supplies		13,500	
		Sub-total of Operating Supplies			46,600
525	3520	Building Materials / Supplies		20,000	
525	3525	Motor Vehicle Repair Parts		5,000	
525	3530	Tires		2,000	
525	3540	Paint & Paint Supplies		2,500	
525	3545	Plumbing Supplies		3,500	

		PARKS OPERATION FUND (158)		
PARKS	OPERAT	ION-MAINTENANCE (4300)		
525	3550	Electrical Supplies	1,500	
525	3560	Trails Maintenance	5,000	
525	3565	Vandalism Repair	1,000	
525	3580	Signs	1,000	
525	3620	Heating System Maintenance	1,000	
525	3625	Plumbing & Irrigation Supplies	1,000	
525	3630	Water and Sewer Repair	2,600	
525	3640	Other Repair & Maintenance Supplies	8,000	
		Sub-total Repair & Maintenance Supplies		54,100
530	3720	Small Tools	4,500	
530	3725	Irrigation Equipment	1,000	
		Sub-total of Small Tools & Minor Equipment		5,500
545	3820	Vehicle Parts - City Shops	2,400	
545	3830	General Repair Supplies - City Shops	2,800	
		Sub-total of City Shop Expenses		5,200
610	4085	Travel Expenses - Training	5,500	
610	4090	Registration	2,000	
		Sub-total of Training		7,500
620	4432	Background Checks	500	
620	4540	General Professional Services	40,000	
		Sub-total of Professional Services		40,500
630	4880	Oregon Cemetery Association	250	
630	4885	State Cemetery Board	900	
		Sub-total of Memberships & Dues		1,150
635	4920	Cell Phones	4,000	
635	5145	General Printing and Binding	100	
		Sub-total of Communications		4,100
640	5030	Advertising - Public Notices	1,000	
		Sub-total of Advertising		1,000
		Sub-total of Advertising		1,000

PARKS OPERATION FUND (158)

PARKS OPERATION-MAINTENANCE (4300)

655 5223 Electricity - Tennis Courts 500 655 5226 Electricity - Columbia Field 300 655 5228 Electricity - 32nd & Lief Erikson 500 655 5238 Electricity - 32nd & Lief Erikson 500 655 5238 Electricity - Custom House 300 655 5241 Electricity - Adstria 300 655 5244 Electricity - Parks Shop 2,000 655 5262 Electricity - Parks Shop 4,500 655 5262 Electricity - Tapiola Ball Field Lights 1,000 655 5274 Electricity - Tapiola Baseball Lights 1,000 655 5277 Electricity - Tapiola Baseball Lights 1,000 655 5274 Electricity - Cemetery 1,200 655 5282 Electricity - Sola Park Lights / Skatepark 350 655 5292 Electricity - Tansfer Station Fees 3,000 656 541 Natural Gas - Alderbrook Hall 500 657 Sanitation - Trans					
655 5229 Electricity - 1300 Klaskanine (Evergreen Park) 5,000 655 5236 Electricity - 32nd & Lief Erikson 500 655 5238 Electricity - 32nd & Lief Erikson 300 655 5238 Electricity - Fort Astoria 300 655 5241 Electricity - Alderbrook Hall 800 655 5256 Electricity - Parks Shop 2,000 655 5265 Electricity - Shively Hall 1,200 655 5262 Electricity - Tapiola Ball Field Lights 1,000 655 5277 Electricity - Tapiola Baseball Lights 1,000 655 5280 Electricity - Tapiola Park Lights / Skatepark 350 655 5292 Electricity - Cemetery 1,200 655 5312 Electricity - Station Fees 3,000 655 5322 Electricity - Station Fees 3,000 655 5332 Electricity - Station Fees 3,000 656 5461 Natural Gas - Alderbrook Hall 500 657 55	655	5223	Electricity - Tennis Courts	500	
655 5235 Electricity - 32nd & Lief Erikson 500 655 5238 Electricity - Custom House 300 655 5241 Electricity - Castom House 300 655 5244 Electricity - Astoria 300 655 5244 Electricity - Parks Shop 2,000 655 5259 Electricity - Parks Shop 4,500 655 5265 Electricity - Tapiola Ball Field Lights 1,000 655 5274 Electricity - Tapiola Baseball Lights 1,000 655 5277 Electricity - Tapiola Baseball Lights 1,000 655 5280 Electricity - Tapiola Baseball Lights 1,000 655 5280 Electricity - Tapiola Park Lights / Skatepark 350 655 5282 Electricity - Tanside Baseball Lights 300 655 5316 Electricity - Tanside Baseball 500 655 5322 Electricity - Tapiola Park Lights / Skatepark 350 655 5332 Electricity - Tansfer Station Fees 3,000 <td< td=""><td>655</td><td>5226</td><td>Electricity - Columbia Field</td><td>300</td><td></td></td<>	655	5226	Electricity - Columbia Field	300	
655 5238 Electricity - Custom House 300 655 5244 Electricity - Fort Astoria 300 655 5244 Electricity - Fort Astoria 300 655 5244 Electricity - Parks Shop 2,000 655 5265 Electricity - Parks Shop 4,500 655 5262 Electricity - Shively Hall 1,200 655 5265 Electricity - Tapiola BastFoom 800 655 5271 Electricity - Tapiola BastFoom 800 655 5277 Electricity - Tapiola Park Lights 1,000 655 5280 Electricity - Cometery 1,200 655 5292 Electricity - Cometery 1,200 655 5316 Electricity - First Maint General 200 655 5322 Electricity - First Maint General 200 656 5461 Natural Gas - Alderbrook Hall 500 657 5535 Cem water and sewer 2,500 660 5735 Infield Maintenance 2,600	655	5229	Electricity - 1300 Klaskanine (Evergreen Park)	5,000	
655 5241 Electricity - Fort Astoria 300 655 5244 Electricity - Alderbrook Hall 800 655 5256 Electricity - Parks Shop 2,000 655 5259 Electricity - Parks Shop 4,500 655 5262 Electricity - Parks Shop 4,500 655 5262 Electricity - Tapiola Ball Field Lights 1,000 655 5271 Electricity - Tapiola Restroom 800 655 5271 Electricity - Tapiola Restroom 800 655 5271 Electricity - Tapiola Park Lights / Skatepark 350 655 5202 Electricity - Cemetery 1,200 655 5216 Electricity - Parks Maint General 200 655 5316 Electricity - Parks Maint General 200 657 5541 Sanitation - Other Locations 3,500 657 5555 Cem water and sewer 2,500 506 5755 Electrical 3,000 660 5735 Infield Maintenance	655	5235	Electricity - 32nd & Lief Erikson	500	
655 5244 Electricity - Alderbrook Hall 800 655 5256 Electricity - Parks Shop 2,000 655 5259 Electricity - Parks Shop 4,500 655 5262 Electricity - Parks Shop 4,500 655 5262 Electricity - Tapiola Ball Field Lights 1,000 655 5274 Electricity - Tapiola Baselal Lights 1,000 655 5277 Electricity - Tapiola Baselal Lights 1,000 655 5277 Electricity - Tapiola Baselal Lights 1,000 655 5277 Electricity - Tapiola Park Lights / Skatepark 350 655 5280 Electricity - Tapiola Park Lights / Skatepark 350 655 5292 Electricity - Cemetery 1,200 655 5316 Electricity - Parks Maint General 200 656 5461 Natural Gas - Alderbrook Hall 500 657 5535 Sanitation - Other Locations 3,500 658 5555 Cem water and sewer 2,500 Sub-total of Public	655	5238	Electricity - Custom House	300	
655 5256 Electricity - Parks Shop 2,000 655 5259 Electricity - Parks Shop 4,500 655 5262 Electricity - Shively Hall 1,200 655 5265 Electricity - Tapiola Ball Field Lights 1,000 655 5271 Electricity - Tapiola Baseball Lights 1,000 655 5277 Electricity - Tapiola Baseball Lights 1,000 655 5277 Electricity - Tapiola Park Lights / Skatepark 350 655 5280 Electricity - Cemetery 1,200 655 5316 Electricity - 15th Street Triangle 300 655 5322 Electricity - 15th Street Triangle 300 656 5411 Natural Gas - Alderbrook Hall 500 657 5535 Sanitation - Transfer Station Fees 3,000 658 5555 Cem water and sewer 2,500 506 5740 Field Light Maintenance 2,500 660 5735 Infield Maintenance 2,000 660 5765 <	655	5241	Electricity - Fort Astoria	300	
655 5259 Electricity - Parks Shop 4,500 655 5262 Electricity - Shively Hall 1,200 655 5265 Electricity - Tapiola Ball Field Lights 1,000 655 5271 Electricity - Tapiola Baseball Lights 1,000 655 5274 Electricity - Tapiola Baseball Lights 1,000 655 5277 Electricity - Tapiola Park Lights / Skatepark 350 655 5280 Electricity - Tapiola Park Lights / Skatepark 350 655 5292 Electricity - Parks Maint General 200 655 5316 Electricity - Parks Maint General 200 656 5461 Natural Gas - Alderbrook Hall 500 657 5535 Sanitation - Transfer Station Fees 3,000 658 5555 Cern water and sewer 2,500 Sub-total of Public Utility Services 30,250 660 5725 Equipment other than Vehicles 3,000 660 5755 Electrical 3,000 660 5760 Heating Sy	655	5244	Electricity - Alderbrook Hall	800	
655 5262 Electricity - Shively Hall 1,200 655 5265 Electricity - Tapiola Ball Field Lights 1,000 655 5271 Electricity - Tapiola Baseball Lights 1,000 655 5277 Electricity - Tapiola Baseball Lights 1,000 655 5277 Electricity - Tapiola Baseball Lights 300 655 5280 Electricity - Tapiola Park Lights / Skatepark 350 655 5282 Electricity - Tapiola Park Lights / Skatepark 350 655 5282 Electricity - Tapiola Park Lights / Skatepark 300 655 5282 Electricity - Tapiola Park Lights / Skatepark 300 655 5282 Electricity - 15th Street Triangle 300 655 5316 Electricity - Parks Maint General 200 656 5461 Natural Gas - Alderbrook Hall 500 657 5535 Sanitation - Other Locations 3,500 658 5555 Cem water and sewer 2,500 660 5725 Equipment other than Vehicles 5,000 <td>655</td> <td>5256</td> <td>Electricity - Parks Shop</td> <td>2,000</td> <td></td>	655	5256	Electricity - Parks Shop	2,000	
655 5265 Electricity - Tapiola Ball Field Lights 1,000 655 5271 Electricity - Tapiola Restroom 800 655 5274 Electricity - Tapiola Restroom 800 655 5274 Electricity - Tapiola Restroom 800 655 5277 Electricity - Tapiola Pask Lights / Skatepark 350 655 5280 Electricity - Cometery 1,200 655 5232 Electricity - Parks Maint General 200 655 5316 Electricity - Parks Maint General 200 656 5461 Natural Gas - Alderbrook Hall 500 657 5535 Sanitation - Transfer Station Fees 3,000 657 5541 Sanitation - Other Locations 3,500 658 5555 Cem water and sewer 2,500 660 5725 Equipment other than Vehicles 5,000 660 5725 Equipment other than Vehicles 2,000 660 5760 Heating Systems 2,500 660 5785 Moto	655	5259	Electricity - Parks Shop	4,500	
655 5271 Electricity - Tapiola Restroom 800 655 5274 Electricity - Tapiola Baseball Lights 1,000 655 5277 Electricity - Tapiola Park Lights / Skatepark 350 655 5280 Electricity - Tapiola Park Lights / Skatepark 350 655 5292 Electricity - Cemetery 1,200 655 5316 Electricity - Parks Maint General 200 655 5332 Electricity - Parks Maint General 200 656 5461 Natural Gas - Alderbrook Hall 500 657 5535 Sanitation - Transfer Station Fees 3,000 658 5555 Cem water and sewer 2,500 Sub-total of Public Utility Services 30,250 660 5725 Equipment other than Vehicles 5,000 660 5735 Infield Maintenance 1,500 660 5755 Electricity Auto Body Shop 533 660 5785 Motor Vehicles / Auto Body Shop 533 660 5825	655	5262	Electricity - Shively Hall	1,200	
655 5274 Electricity - Tapiola Baseball Lights 1,000 655 5277 Electricity - Doughboy Monument 500 655 5280 Electricity - Tapiola Park Lights / Skatepark 350 655 5282 Electricity - Cemetery 1,200 655 5316 Electricity - I5th Street Triangle 300 655 5332 Electricity - Parks Maint General 200 656 5461 Natural Gas - Alderbrook Hall 500 657 5535 Sanitation - Transfer Station Fees 3,000 658 5555 Cem water and sewer 2,500 Sub-total of Public Utility Services 30,250 660 5725 Equipment other than Vehicles 5,000 660 5755 Electrical 3,000 660 5765 Electrical 3,000 660 5755 Electrical 3,000 660 5765 Electrical 3,000 660 5765 Electrical 3,000 660 5785 <td>655</td> <td>5265</td> <td>Electricity - Tapiola Ball Field Lights</td> <td>1,000</td> <td></td>	655	5265	Electricity - Tapiola Ball Field Lights	1,000	
655 5277 Electricity - Doughboy Monument 500 655 5280 Electricity - Tapiola Park Lights / Skatepark 350 655 5292 Electricity - Cemetery 1,200 655 5316 Electricity - Cemetery 300 655 5322 Electricity - Parks Maint General 200 655 5332 Electricity - Parks Maint General 200 656 5461 Natural Gas - Alderbrook Hall 500 657 5535 Sanitation - Transfer Station Fees 3,000 658 5555 Cem water and sewer 2,500 Sub-total of Public Utility Services 30,250 660 5725 Equipment other than Vehicles 5,000 660 5740 Field Light Maintenance 2,500 660 5755 Electrical 3,000 660 5760 Heating Systems 2,500 660 5785 Motor Vehicles / Auto Body Shop 530 660 5825 General - Repair & Maintenance Services 5,000	655	5271	Electricity - Tapiola Restroom	800	
6555280Electricity - Tapiola Park Lights / Skatepark3506555292Electricity - Cemetery1,2006555316Electricity - Cemetery3006555332Electricity - 15th Street Triangle3006555332Electricity - Parks Maint General2006565461Natural Gas - Alderbrook Hall5006575535Sanitation - Transfer Station Fees3,0006585555Cem water and sewer2,500500Sub-total of Public Utility Services30,2506605725Equipment other than Vehicles5,0006605735Infield Maintenance1,5006605740Field Light Maintenance2,0006605755Electrical3,0006605785Motor Vehicles / Auto Body Shop5306605825General - Repair & Maintenance Services5,0006605825General - Repair & Maintenance Services6,5005855Sub-total of Repair & Maintenance Services5,0006655867Rental Equipment1,5006655870Rental Equipment3,4006655870Rental Chemical Toilets3,4006755925Credit Card Processing Fees1,2006756005Licenses & Permits3,000	655	5274	Electricity - Tapiola Baseball Lights	1,000	
6555292Electricity - Cemetery1,2006555316Electricity - 15th Street Triangle3006555332Electricity - Parks Maint General2006565461Natural Gas - Alderbrook Hall5006575535Sanitation - Transfer Station Fees3,0006575541Sanitation - Other Locations3,5006585555Cem water and sewer2,500Sub-total of Public Utility Services30,2506605725Equipment other than Vehicles5,0006605735Infield Maintenance1,5006605740Field Light Maintenance2,0006605755Electricial3,0006605765Heating Systems2,5006605785Motor Vehicles / Auto Body Shop5306605825General - Repair & Maintenance Services5,0006605825General - Repair & Maintenance Services6,5005865Rental Equipment1,5006655870Rental Chemical Toilets3,4006655870Rental Chemical Toilets3,4006655925Credit Card Processing Fees1,2006756005Licenses & Permits3,000	655	5277	Electricity - Doughboy Monument	500	
6555316Electricity - 15th Street Triangle3006555332Electricity - Parks Maint General2006565461Natural Gas - Alderbrook Hall5006575535Sanitation - Transfer Station Fees3,0006575541Sanitation - Other Locations3,5006585555Cem water and sewer2,500Sub-total of Public Utility Services30,2506605725Equipment other than Vehicles5,0006605735Infield Maintenance1,5006605755Electrical3,0006605760Heating Systems2,5006605785Motor Vehicles / Auto Body Shop5306605825General - Repair & Maintenance Services5,0006605825General - Repair & Maintenance Services6,5006655865Rental Equipment1,5006655865Rental Equipment3,4006655870Rental Chemical Toilets3,4006755925Credit Card Processing Fees1,2006756005Licenses & Permits3,000	655	5280	Electricity - Tapiola Park Lights / Skatepark	350	
6555332Electricity - Parks Maint General2006565461Natural Gas - Alderbrook Hall5006575535Sanitation - Transfer Station Fees3,0006575541Sanitation - Other Locations3,5006585555Cem water and sewer2,500Sub-total of Public Utility Services30,2506605725Equipment other than Vehicles5,0006605735Infield Maintenance1,5006605740Field Light Maintenance2,0006605755Electrical3,0006605760Heating Systems2,5006605824RPR SVCS Contract Services5,0006605825General - Repair & Maintenance Services6,5006605825Rental Equipment1,5006655865Rental Equipment3,4006655870Rental Chemical Toilets3,4006755925Credit Card Processing Fees1,2006756005Licenses & Permits3,000	655	5292	Electricity - Cemetery	1,200	
6565461Natural Gas - Alderbrook Hall5006575535Sanitation - Transfer Station Fees3,0006575541Sanitation - Other Locations3,5006585555Cem water and sewer2,500Sub-total of Public Utility Services30,2506605725Equipment other than Vehicles5,0006605735Infield Maintenance1,5006605740Field Light Maintenance2,0006605755Electrical3,0006605765Motor Vehicles / Auto Body Shop5306605824RPR SVCS Contract Services5,0006605825General - Repair & Maintenance Services6,5006605825Rental Equipment1,5006655865Rental Equipment3,4006655870Rental Chemical Toilets3,4006755925Credit Card Processing Fees1,2006756005Licenses & Permits3,000	655	5316	Electricity - 15th Street Triangle	300	
6575535Sanitation - Transfer Station Fees3,0006575541Sanitation - Other Locations3,5006585555Cem water and sewer2,500Sub-total of Public Utility Services30,2506605725Equipment other than Vehicles5,0006605735Infield Maintenance1,5006605740Field Light Maintenance3,0006605755Electrical3,0006605785Motor Vehicles / Auto Body Shop5306605824RPR SVCS Contract Services5,0006605825General - Repair & Maintenance Services6,500Sub-total of Repair & Maintenance Services6655865Rental Equipment1,5006655870Rental Equipment3,4006655870Rental Chemical Toilets3,4006755925Credit Card Processing Fees1,2006756005Licenses & Permits3,000	655	5332	Electricity - Parks Maint General	200	
657 6585541 5555Sanitation - Other Locations Cem water and sewer3,500 2,500Sub-total of Public Utility Services30,2506605725Equipment other than Vehicles 1,5005,000 1,5006605735Infield Maintenance 1,5001,500 2,0006605740Field Light Maintenance 2,0002,0006605755Electrical 8,0003,0006605785Motor Vehicles / Auto Body Shop 5305306605824RPR SVCS Contract Services 6,5005,0006605825General - Repair & Maintenance Services 3,4006,5006655865Rental Equipment Rental Chemical Toilets1,500 3,4006755925Credit Card Processing Fees Licenses & Permits1,200 3,000	656	5461	Natural Gas - Alderbrook Hall	500	
6585555Cem water and sewer2,500Sub-total of Public Utility Services30,2506605725Equipment other than Vehicles5,0006605735Infield Maintenance1,5006605740Field Light Maintenance2,0006605755Electrical3,0006605760Heating Systems2,5006605785Motor Vehicles / Auto Body Shop5306605824RPR SVCS Contract Services5,0006605825General - Repair & Maintenance Services6,5006655865Rental Equipment1,5006655870Rental Chemical Toilets3,4006755925Credit Card Processing Fees1,2006756005Licenses & Permits3,000	657	5535	Sanitation - Transfer Station Fees	3,000	
Sub-total of Public Utility Services30,2506605725Equipment other than Vehicles5,0006605735Infield Maintenance1,5006605740Field Light Maintenance2,0006605755Electrical3,0006605760Heating Systems2,5006605785Motor Vehicles / Auto Body Shop5306605824RPR SVCS Contract Services5,0006605825General - Repair & Maintenance Services6,5006605825General - Repair & Maintenance Services26,0306655865Rental Equipment1,5006655870Rental Equipment3,4006655970Rental Chemical Toilets3,4006755925Credit Card Processing Fees1,2006756005Licenses & Permits3,000	657	5541	Sanitation - Other Locations	3,500	
6605725Equipment other than Vehicles5,0006605735Infield Maintenance1,5006605740Field Light Maintenance2,0006605755Electrical3,0006605760Heating Systems2,5006605785Motor Vehicles / Auto Body Shop5306605824RPR SVCS Contract Services5,0006605825General - Repair & Maintenance Services6,5006605825General - Repair & Maintenance Services26,0306655865Rental Equipment1,5006655870Rental Chemical Toilets3,4006755925Credit Card Processing Fees1,2006756005Licenses & Permits3,000	658	5555	Cem water and sewer	2,500	
660 5735 Infield Maintenance 1,500 660 5740 Field Light Maintenance 2,000 660 5755 Electrical 3,000 660 5760 Heating Systems 2,500 660 5785 Motor Vehicles / Auto Body Shop 530 660 5785 Motor Vehicles / Auto Body Shop 530 660 5785 General - Repair & Services 6,500 660 5825 General - Repair & Maintenance Services 6,500 665 5865 Rental Equipment 1,500 665 5870 Rental Equipment 3,400 665 5925 Credit Card Processing Fees 1,200 675 5925 Credit Card Processing Fees 1,200 675 6005 Licenses & Permits 3,000			Sub-total of Public Utility Services		30,250
660 5735 Infield Maintenance 1,500 660 5740 Field Light Maintenance 2,000 660 5755 Electrical 3,000 660 5760 Heating Systems 2,500 660 5785 Motor Vehicles / Auto Body Shop 530 660 5785 Motor Vehicles / Auto Body Shop 5,000 660 5824 RPR SVCS Contract Services 5,000 660 5825 General - Repair & Maintenance Services 6,500 Sub-total of Repair & Maintenance Services 26,030 665 5865 Rental Equipment 1,500 665 5870 Rental Chemical Toilets 3,400 Sub-total of Rentals 4,900 675 5925 Credit Card Processing Fees 1,200 675 5005 Licenses & Permits 3,000	660	5725	Equipment other than Vehicles	5,000	
6605740Field Light Maintenance2,0006605755Electrical3,0006605760Heating Systems2,5006605785Motor Vehicles / Auto Body Shop5306605824RPR SVCS Contract Services5,0006605825General - Repair & Maintenance Services6,5006655865Rental Equipment1,5006655870Rental Equipment1,5006655870Rental Chemical Toilets3,4006755925Credit Card Processing Fees1,2006756005Licenses & Permits3,000				,	
6605760Heating Systems2,5006605785Motor Vehicles / Auto Body Shop5306605824RPR SVCS Contract Services5,0006605825General - Repair & Maintenance Services6,5006605825General - Repair & Maintenance Services26,0306655865Rental Equipment1,5006655870Rental Equipment3,4006655925Credit Card Processing Fees1,2006755925Credit Card Processing Fees3,000	660	5740	Field Light Maintenance	2,000	
6605785Motor Vehicles / Auto Body Shop5306605824RPR SVCS Contract Services5,0006605825General - Repair & Maintenance Services6,500Sub-total of Repair & Maintenance Services26,0306655865Rental Equipment1,5006655870Rental Chemical Toilets3,4006755925Credit Card Processing Fees1,2006756005Licenses & Permits3,000	660	5755	Electrical	3,000	
6605824 660RPR SVCS Contract Services5,000 6,5006605825General - Repair & Maintenance Services6,500Sub-total of Repair & Maintenance Services26,0306655865 5870Rental Equipment Rental Chemical Toilets1,500 3,4006755925 6005Credit Card Processing Fees Licenses & Permits1,200 3,000	660	5760	Heating Systems	2,500	
6605825General - Repair & Maintenance Services6,500Sub-total of Repair & Maintenance Services26,0306655865Rental Equipment1,5006655870Rental Chemical Toilets3,400Sub-total of Rentals4,9006755925Credit Card Processing Fees1,2006756005Licenses & Permits3,000	660	5785	Motor Vehicles / Auto Body Shop	530	
Sub-total of Repair & Maintenance Services26,0306655865Rental Equipment Rental Chemical Toilets1,500 3,4006655870Rental Chemical Toilets3,400Sub-total of Rentals4,9006755925 6005Credit Card Processing Fees Licenses & Permits1,200 3,000	660	5824	RPR SVCS Contract Services	5,000	
6655865Rental Equipment1,5006655870Rental Chemical Toilets3,400Sub-total of Rentals6755925Credit Card Processing Fees1,2006756005Licenses & Permits3,000	660	5825	General - Repair & Maintenance Services	6,500	
6655870Rental Chemical Toilets3,400Sub-total of Rentals4,9006755925Credit Card Processing Fees1,2006756005Licenses & Permits3,000			Sub-total of Repair & Maintenance Services		26,030
Sub-total of Rentals4,9006755925Credit Card Processing Fees1,2006756005Licenses & Permits3,000	665	5865	Rental Equipment	1,500	
6755925Credit Card Processing Fees1,2006756005Licenses & Permits3,000	665	5870	Rental Chemical Toilets	3,400	
675 6005 Licenses & Permits 3,000			Sub-total of Rentals		4,900
675 6005 Licenses & Permits 3,000	675	5925	Credit Card Processing Fees	1,200	
675 6060 Random Drug Screens 600	675	6005	-	3,000	
	675	6060	Random Drug Screens	600	

PARKS OPERATION FUND (158)		
PARKS OPERATION-MAINTENANCE (4300)		
Sub-total of Miscellaneous		4,800
TOTAL MATERIALS & SERVICES		232,330
Capital Outlay (720 - 740)		
TOTAL CAPITAL OUTLAY		-
TOTAL PARKS OPERATION-MAINTENANCE		643,260
CAPITAL IMPROVEMENT FUND - PARKS MAINTENANCE		
Historic Site Improvements	8,000	
Total Capital Improvement Fund - Parks Maintenance		8,000
TOTAL MAINTENANCE - ALL FUNDS		651,260

FUND: ASTORIA ROAD DISTRICT # 170

Basic Objectives

This fund accounts for the local gas tax and prior year property tax collections of the Astoria Road District.

Significant Budget Information

In past years, the road maintenance and improvements were paid by a tax levy. The most recent tax levy was approved on November 5, 2002. Ordinance No 07-02 was adopted on August 20, 2007 by the City Council approving a fuel tax of \$.03 per gallon. The collections for this tax are administered by the Oregon Department of Transportation. Ordinance No 16-06, re-adopted provisions of Ordinance 07-02 on October 3, 2016 extending the gas tax indefinitely unless amended or repealed. Projected revenues for FY 2019-2020 are estimated at \$ 205,000. Street projects were appropriated at \$ 700,000 in FY 2018-19. Paving projects occur every other year with repairs and maintenance projects accomplished during the alternate year.

Staffing

This fund provides for no staff positions. The Public Works Director oversees the projects appropriated in this fund. The Finance Department provides expenditure and fund balance oversight.

ASTORIA ROAD DISTRICT FUND #170

Historic	al Data			Budget for	r Fiscal Year 7/1/19	- 6/30/20
<u>Actual</u> FYE 6/30/17		Adopted Budget FYE 6/30/19	Resources and Requirements	Proposed by Budget Officer	Approved by Budget Committee	Adopted by Governing Body
			Resources			
460,972 57 224,472 200,000 3,753	453,686 28 223,938 300,000 10,947	899,600 20 205,000 - 9,000	Beginning Fund Balance Delinquent Ad Valorem Taxes Local Gas Tax Transfer from State Tax Street Fund Interest on Investments	500,200 10 205,000 - 10,000	500,200 10 205,000 - 10,000	500,200 10 205,000 - 10,000
889,254	988,599	1,113,620	Sub-Total Resources	715,210	715,210	715,210
889,254	988,599	1,113,620	Total Resources	715,210	715,210	715,210
			Requirements			
-	36,502	95,000	Materials & Services Repair & Maintenance Supplies	95,000	95,000	95,000
435,568	11,328	700,000	Capital Outlay Improvements Other Than Buildings	250,000	250,000	250,000
-	-	-	Contingent Expenditures	200,000	200,000	200,000
435,568	47,830	795,000	Total Expenditures	545,000	545,000	545,000
453,686	940,769	318,620	Ending Fund Balance	170,210	170,210	170,210
889,254	988,599	1,113,620	Total Requirements	715,210	715,210	715,210

2019 / 20 Budget Detail Information

		ASTORIA ROAD DISTRICT FUND (170 0000)	
		Materials and Services (515 - 660)	
660	5825	Repair & Maintenance Supplies	95,000
730	6500	Improvements Other Than Buildings	250,000
910	8020	Contingency	200,000
950	8520	Ending Fund Balance	170,210
		TOTAL ASTORIA ROAD DISTRICT FUND	715,210

FUND: STATE TAX STREET # 172

Basic Objectives

This fund accounts for monies received from a 99% portion of the City's state fuel tax allocation. The Oregon Constitution (Article IX, Section 3a) dedicates revenues to construction, improvement, maintenance, operation and use of public highways, roads, streets and roadside rest areas. Resources are transferred to the Street Department of the Public Works Fund for expenditures incurred by the Street Department.

<u>Staffing</u>

This budget provides for no staff positions. The Public Works Director oversees work done which will be paid for by this fund. The Finance Department provides expenditure and fund balance oversight.

STATE TAX STREET FUND #172

				Budget for	Fiscal Year 7/1/19	- 6/30/20
<u>Historica</u>	al Data			-		
Actual		Adopted Budget		Proposed by Budget	Approved by Budget	Adopted by Governing
FYE 6/30/17	FYE 6/30/18	FYE 6/30/19	Resources and Requirements	Officer	Committee	Body
			Resources			
306,132	232,562	55,100	Beginning Fund Balance	147,000	147,000	147,000
573,761	622,432	559,080	Intergovernmental-Gas Tax	550,000	550,000	550,000
		140,000	Intergovernmental-Transportation Package	160,000	160,000	160,000
2,169	1,656	1,080	Interest on Investments	2,600	2,600	2,600
882,062	856,650	755,260	Total Resources	859,600	859,600	859,600
			Requirements			
-	-	-	Materials and Services Repair and Maintenance Services	-	-	
449,500 200,000	424,500 300,000	615,000	Transfer To Other Funds: Public Works Fund Astoria Road District Fund	635,000	635,000	635,000
649,500	724,500	615,000	Total Transfer to Other Funds	635,000	635,000	635,000
-	-	100,000	Contingent Expenditures	100,000	100,000	100,000
649,500	724,500	715,000	Total Expenditures	735,000	735,000	735,000
232,562	132,150	40,260	Ending Fund Balance	124,600	124,600	124,600
882,062	856,650	755,260	Total Requirements	859,600	859,600	859,600

2019 / 20 Budget Detail Information

STATE TAX STREET FUND (172 0000)						
		Transfers to Other Funds (850)				
850 850	7550 7560	Public Works Fund Astoria Road District Fund	635,000			
		Sub-total of Transfers to Other Funds		635,000		
910	8020	Contingent Expenditures		100,000		
950	8520	Ending Fund Balance		124,600		
		TOTAL STATE TAX STREET FUND		859,600		

FUND: TRAILS RESERVE # 174

Basic Objectives

The purpose of this fund is to account for the receipt of a 1% portion of the City's state gasoline tax allocation, Per ORS 366-514. Funds are restricted for the construction and maintenance of walkways and bikeways, including curb cuts or ramps as part of the project which is within the highway, road or street right-of-way. A 1980 Constitutional Amendment (Article IX, section 3a) prohibits expenditure of highway funds in parks and recreation areas. A subsequent Oregon Supreme Court opinion supports continued use for construction and maintenance of walkways and bikeways but only within the highway right-of-way

Staffing

This budget provides for no staff positions. The Public Works Director oversees work completed utilizing Trails Reserve funds. The Finance Department provides expenditure and fund balance oversight.

TRAILS RESERVE FUND #174

Historic	al Data			Budget for	Fiscal Year 7/1/19	- 6/30/20
Actual		Adopted Budget		Proposed by Budget	Approved by Budget	Adopted by Governing
FYE 6/30/17	FYE 6/30/18	FYE 6/30/19	Resources and Requirements	Officer	Committee	Body
			Resources			
29,342 5,795 321	35,458 6,190 <u>602</u>	41,460 5,650 <u>360</u>	Beginning Fund Balance Intergovernmental-Gas Tax Interest on Investments	48,830 5,500 450	48,830 5,500 450	48,830 5,500 450
35,458	42,250	47,470	Total Resources	54,780	54,780	54,780
			Requirements			
		47,470	Materials and Services: Repair & Maintenance Supplies		<u> </u>	
-	-	47,470	Total Materials and Services	-	-	-
<u> </u>	<u> </u>	<u> </u>	Capital Outlay: Improvements Other Than Bldgs	54,780	54,780	54,780
		47,470	Total Expenditures	54,780	54,780	54,780
35,458	42,250		Ending Fund Balance			
35,458	42,250	47,470	Total Requirements	54,780	54,780	54,780

2019 / 20 Budget Detail Information

	TRAILS RESERVE FUND (174 0000)						
660	5820	Materials and Services (620) Repair & Maintenance Supplies	-				
730	6500	Capital Outlay (730) Improvements Other Than Buildings	54,780				
910	8020	Contingency	-				
950	8250	Ending Fund Balance	<u> </u>				
		TOTAL TRAILS RESERVE FUND	54,780				

FUND: PUBLIC WORKS IMPROVEMENT #176

Basic Objectives

This fund was established by Resolution No. 83-17, adopted by the City Council on June 6, 1983. This fund is designated to provide funding to plan, budget for, and accomplish major public works construction and improvement projects. Resolution No. 83-17 directs a portion of the water and sewer rates be designated, annually, for capital repairs and improvements for the public works system.

Long-Term Debt

IFA Loan # L04001 is for the Skyline Water Tank and is a 20 year loan with an interest rate of 4.62%. Payments began December, 2007 and are made annually, with the final payment due December, 2026.

IFA Loan # S08003 is for the Reservoir Covers and is a 20 year loan with an interest rate of 1.00%. Payments began December 1, 2009 and are made annually, with the final payment due December 1, 2029.

IFA Loan # Y10002 is for the Bear Creek Dam - Waterline Replacement, is a 20 year loan with a 4.04% interest rate. Payments began December 1, 2011 and are made annually, with the final payment due December 1, 2031.

IFA Loan # Y12006 is for Wastewater Treatment Plant - Upgrade, is a 25 year loan with a 2.03% interest rate. Payments began December 1, 2014 and are made annually with the final payment due December 1, 2038.

A five year lease has been budgeted in anticipation of authorization to secure bids in FY 19-20. The lease estimate is based on a purchase price of \$ 280,000, interest rate of 3.790% with one payment at loan closing and four additional payments. Interest rates and the final purchase price are subject to fluctuations in the market.

Staffing

This budget provides for no staff positions. The Public Works Director directs the planning, improvements and programs funded by this budget. The City Engineer and Engineering staff provides engineering, design and contract administration services. Construction of improvement projects are accomplished primarily through contract work and, in part, by the Public Works Shops staff. The Finance Department provides expenditure and fund balance oversight.

PUBLIC WORKS IMPROVEMENT FUND # 176

Historical Data				Budget for Fiscal Year 7/1/19 - 6/30/20		
<u>Actual</u> YE 6/30/17		Adopted Budget FYE 6/30/19	Resources and Requirements	Proposed by Budget Officer	Approved by Budget Committee	Adopted by Governing Body
			Resources			
1,167,761	1,538,237	880,200	Beginning Fund Balance	869,100	869,100	869,100
-	-		Grant/Loan Proceeds Charges for Services			
752,610	614,401		Water			
763,510	623,295		Sewer			
-			Sewer Surcharge	-		-
1,516,120	1,237,696	-	Total Charges for Services	-	-	-
			Transfer from Other Fund			
81,000	346,000	15,211	General Fund			
-		1,258,620	Public Works Fund	1,258,620	1,258,620	1,258,62
-	75,000	75,000	Combined Sewer Overflow Debt Service Fund	75,000	75,000	75,00
81,000	421,000	1,348,831	Total Transfers	1,333,620	1,333,620	1,333,62
95,643	30,979		Miscellaneous			
7,573	14,291	12,000	Interest on Investments	16,000	16,000	16,00
2,868,097	3,242,203	2,241,031	Total Resources	2,218,720	2,218,720	2,218,72
			<u>Requirements</u>			
			Materials and Services:			
65,642	144,018	133,000	Professional Services	210,000	210,000	210,00
340,994	225,641	800,000	Repair & Maintenance Services	773,000	773,000	773,00
406,636	369,659	933,000	Total Materials and Services	983,000	983,000	983,00
			Capital Outlay:			
		-	Improvements Other Than Bldgs	-	-	-
24,640	258,806	374,000	Machinery & Equipment	353,000	353,000	353,00
24,640	258,806	374,000	Total Capital Outlay	353,000	353,000	353,00
			Debt Service:			
560,700	846,785	275,740	Principal	343,000	343,000	343,00
129,054	112,783	86,410	Interest	80,350	80,350	80,35
689,754	959,568	362,150	Total Debt Service	423,350	423,350	423,35
			Transfer to Other Funds			
200,000	200,000	300,000	Public Works Capital Reserve Fund	300,000	300,000	300,00
3,970 4,860	4,000 31,990	-	E Astoria Waterline Debt Service Fund 7th Street Dock Debt Service Fund	-	-	-
208,830	235,990	300,000	Total Transfers to Other Funds	300,000	300,000	300,00
200,000	200,000	,				
-		256,670	Contingency	159,370	159,370	159,37
1,329,860	1,824,023	2,225,820	Total Expenditures	2,218,720	2,218,720	2,218,72
1,538,237	1,418,180	15,211	Ending Fund Balance			-
2,868,097	3,242,203	2,241,031	Total Requirements	2,218,720	2,218,720	2,218,72

Historical Data is presented on a budgetary basis as compared to the financial presentation which is accrual basis.

PUBLIC WORKS IMPROVEMENT FUND (176 0000)

Materials and Services (620 - 660)6204540CSO Modeling55,0006204540Water System Master Plan150,0006204540Water System Master Plan150,0006204540Water System Master Plan5,0006204540Water Rights5,0006204540Water Rights5,0006204540Water System Master Plan150,0006205793Sewer Rights50,0006605793Sewer Main Rehabilitation250,0006605793Stornwater210,0006605793Stornwater Projects210,0006605795Stornwater Projects250,0006605795Stornwater Projects250,0006605795General Repair & Maintenance Services Street Pavement Markings50,0006605825General Repair & Maintenance Services Street Pavement Markings50,0006605825General Repair & Maint. Services63,0006605825General Repair & Maint. Services63,0007406650Machinery and Equipment 3yd Dump/ChlorineTruck (Replace#6031994 Chevrolet) Public Works Shops Roof Public Works Shops Roof 4 x 4 Ford Pickup Reservice #3 House Roof Sub, 50,000 4 x 4 Ford Pickup32,0007406650Machinery and Equipment 3yd Dump/ChlorineTruck (Replace#6031994 Chevrolet) Shops Mechanics Truck (Replace #522 1989 Dodge) Sikid Steer for Drying Bed 4 x 4 Ford Pickup Reservice #3 House Roof Sub, 50,00014			PUBLIC WORKS IMPROVEMENT FUND (176 000	(0)	
620 4540 CSO Modeling 55,000 620 4540 Water System Master Plan 150,000 620 4540 Water Rights 5,000 Sub-total Professional Services 210,000 660 5790 Sewer Rights 250,000 660 5790 Sewer Projects 250,000 660 5793 Stormwater: 210,000 660 5793 Stormwater Projects 210,000 660 5795 Water: 210,000 660 5795 Stormwater Projects 210,000 660 5795 Water: 250,000 660 5795 Water Projects 250,000 660 5825 General Repair & Maintenance Services 250,000 660 5825 General Repair & Maintenance Services 50,000 660 5825 General Repair & Maintenance Services 50,000 6709 Sub-total General Repair & Maint. Services 63,000 6800 Sub-total General Repair & Maint. Services 63,000 740 6650 Machinery and Equipment <			Materials and Services (620 - 660)		
620 4540 CSO Modeling 55,000 620 4540 Water System Master Plan 150,000 620 4540 Water Rights 5,000 Sub-total Professional Services 210,000 660 5790 Sewer Rights 250,000 660 5790 Sewer Projects 250,000 660 5793 Stormwater: 210,000 660 5793 Stormwater Projects 210,000 660 5795 Water: 210,000 660 5795 Stormwater Projects 210,000 660 5795 Water: 250,000 660 5795 Water Projects 250,000 660 5825 General Repair & Maintenance Services 250,000 660 5825 General Repair & Maintenance Services 50,000 660 5825 General Repair & Maintenance Services 50,000 6709 Sub-total General Repair & Maint. Services 63,000 6800 Sub-total General Repair & Maint. Services 63,000 740 6650 Machinery and Equipment <	620	1510	Professional Services		
6204540Water System Master Plan150,0006204540Water Rights5,000Sub-total Professional Services210,0006605790Sewer:250,0006605793Stormwater250,0006605793Stormwater:210,0006605793Stormwater:210,0006605793Stormwater Main Rehabilitation / Replacement210,0006605795Water Main Rehabilitation / Replacement250,0006605795Water Main Rehabilitation / Replacement250,0006605825General Repair & Maintenance Services Street Pavement Markings50,0006605825General Repair & Maintenance Services Street Ends (Other Half in Promote Astoria)13,0007406650Machinery and Equipment 3yd Dump/ChlorineTruck (Replace#6031994 Chevrolet) Public Works Shops Roof Shops Mechanics Truck (Replace #522 1989 Dodge) Skid Steer for Drying Bed 4 x 4 Ford Pickup 32,00052,0007406650Machinery and Equipment 3yd Dump/ChlorineTruck (Replace #522 1989 Dodge) Skid Steer for Drying Bed 4 x 4 Ford Pickup 32,200032,000				55 000	
6204540Water Rights Sub-total Professional Services5,000 210,0006605790Sewer Main Rehabilitation Sub-total Sewer Projects250,000 250,0006605793Stormwater: Stormwater Main Rehabilitation / Replacement Sub-total Stormwater Projects210,000 210,0006605793Stormwater Main Rehabilitation / Replacement Sub-total Stormwater Projects210,000 210,0006605795Water: Water Main Rehabilitation / Replacement Sub-total Stormwater Projects250,000 250,0006605795General Repair & Maintenance Services Street Pavement Markings Street Ends (Other Half in Promote Astoria)250,0006605825General Repair & Maint. Services63,0006605825General Repair & Maint. Services63,000670Sub-total General Repair & Maint. Services983,0007406650Machinery and Equipment 3yd Dump/ChlorineTruck (Replace#6031994 Chevrolet) Public Works Shops Roof Shops Mechanics Truck (Replace #522 1989 Dodge) Skid Steer for Drying Bed 4 x 4 Ford Pickup Reservior #3 House Roof14,000				•	
Sub-total Professional Services210,0006605790Sewer Main Rehabilitation Sewer:250,0006605793Stormwater Stormwater Main Rehabilitation / Replacement Sub-total Scomwater Projects210,0006605793Stormwater Main Rehabilitation / Replacement Sub-total Stormwater Projects210,0006605795Water: Water Main Rehabilitation / Replacement Sub-total Stormwater Projects250,0006605795Water Main Rehabilitation / Replacement Sub-total Water Projects250,0006605825General Repair & Maintenance Services Street Pavement Markings Street Pavement Markings50,0006605825General Repair & Maintenance Services Street Pavement Markings50,0007406650Machinery and Equipment 3yd Dump/ChlorineTruck (Replace#6031994 Chevrolet) Shops Mechanics Truck (Replace #522 1989 Dodge) Skid Steer for Drying Bed 4 x 4 Ford Pickup Reservior #3 House Roof14,000			-	•	
6605790Sewer: Sewer: Sub-total Sewer Projects250,000 250,0006605793Stormwater: Stormwater Main Rehabilitation / Replacement Sub-total Stormwater Projects210,0006605793Stormwater Main Rehabilitation / Replacement Sub-total Stormwater Projects210,0006605795Water Main Rehabilitation / Replacement Sub-total Water Projects250,0006605795General Repair & Maintenance Services Street Pavement Markings Street Ends (Other Half in Promote Astoria)50,0006605825General Repair & Maintenance Services Street Ends (Other Half in Promote Astoria)13,0007406650Machinery and Equipment 3yd Dump/ChlorineTruck (Replace#6031994 Chevrolet) Shops Mechanics Truck (Replace #522 1989 Dodge) Shops Mechanics Truck (Replace #522 1989 Dodge) Shops Mechanics Truck (Replace #522 1989 Dodge) Sid Steer for Drying Bed 25,000 4 x 4 Ford Pickup Reservior #3 House Roof50,000	020	1010	•	0,000	210,000
Sewer: Sewer Main Rehabilitation Sub-total Sewer Projects250,000 250,0006605793Stormwater: Stormwater Main Rehabilitation / Replacement Sub-total Stormwater Projects210,000 210,0006605795Water: Water Main Rehabilitation / Replacement Sub-total Stormwater Projects250,000 210,0006605795Water: Water Main Rehabilitation / Replacement Sub-total Water Projects250,000 250,0006605825General Repair & Maintenance Services Street Pavement Markings Street Ends (Other Half in Promote Astoria)50,000 13,0006605825General Repair & Maintenance Services Street Ends (Other Half in Promote Astoria)63,0007406650Machinery and Equipment 3yd Dump/ChlorineTruck (Replace#6031994 Chevrolet) Shops Mechanics Truck (Replace #522 1989 Dodge) Skid Steer for Drying Bed A x 4 Ford Pickup Reservior #3 House Roof52,000 14,000					,
6605790Sewer Main Rehabilitation Sub-total Sewer Projects250,0006605793Stormwater Stormwater Main Rehabilitation / Replacement Sub-total Stormwater Projects210,0006605795Water: Water Main Rehabilitation / Replacement Sub-total Stormwater Projects250,0006605795Water Main Rehabilitation / Replacement Sub-total Water Projects250,0006605825General Repair & Maintenance Services Street Pavement Markings Street Ends (Other Half in Promote Astoria)50,0006605825General Repair & Maintenance Services Street Ends (Other Half in Promote Astoria)13,0007406650Machinery and Equipment 3yd Dump/ChlorineTruck (Replace#6031994 Chevrolet) Shops Mechanics Truck (Replace #522 1989 Dodge)90,0007406650Machinery and Equipment 3yd Dump/ChlorineTruck (Replace #522 1989 Dodge)90,0008kid Steer for Drying Bed 4 x 4 Ford Pickup Reservior #3 House Roof25,00025,000			Repair & Maintenance Services (660)		
Sub-total Sewer Projects250,0006605793Stormwater Main Rehabilitation / Replacement Sub-total Stormwater Projects210,0006605795Water: Water Main Rehabilitation / Replacement Sub-total Water Projects250,0006605825General Repair & Maintenance Services Street Pavement Markings Street Ends (Other Half in Promote Astoria)50,0006605825General Repair & Maintenance Services Street Ends (Other Half in Promote Astoria)50,0007406650Machinery and Equipment 3yd Dump/ChlorineTruck (Replace#6031994 Chevrolet) Shops Mechanics Truck (Replace #522 1989 Dodge) Shops Mechanics Truck (Replace #522 1989 Dodge)52,000 90,0007406650Machinery and Equipment 3yd Dump/ChlorineTruck (Replace #522 1989 Dodge) Shops Mechanics Truck (Replace #522 1989 Dodge) Skid Steer for Drying Bed 4 x 4 Ford Pickup Sz,00025,000 32,000			Sewer:		
Stormwater: 660Stormwater Main Rehabilitation / Replacement Sub-total Stormwater Projects210,000 210,0006605795Water: Water Main Rehabilitation / Replacement Sub-total Water Projects250,000 250,0006605825General Repair & Maintenance Services Street Pavement Markings Street Ends (Other Half in Promote Astoria)50,000 13,0006605825General Repair & Maintenance Services Street Ends (Other Half in Promote Astoria)50,000 13,0006605825General Repair & Maint. Services63,000660Sub-total General Repair & Maint. Services983,0007406650Machinery and Equipment 3yd Dump/ChlorineTruck (Replace#6031994 Chevrolet) Public Works Shops Roof Shops Mechanics Truck (Replace #522 1989 Dodge) 90,000 Skid Steer for Drying Bed 4 x 4 Ford Pickup Reservior #3 House Roof52,000 140,000	660	5790	Sewer Main Rehabilitation	250,000	
6605793Stormwater Main Rehabilitation / Replacement Sub-total Stormwater Projects210,0006605795Water Water Main Rehabilitation / Replacement Sub-total Water Projects250,0006605825General Repair & Maintenance Services Street Pavement Markings Street Ends (Other Half in Promote Astoria)50,0006605825General Repair & Maintenance Services Street Ends (Other Half in Promote Astoria)13,000660Sub-total General Repair & Maint. Services63,000660Sub-total General Repair & Maint. Services63,0007406650Machinery and Equipment 3yd Dump/ChlorineTruck (Replace#6031994 Chevrolet) Public Works Shops Roof Shops Mechanics Truck (Replace #522 1989 Dodge)52,000 90,0007406650Machinery and Equipment 3yd Dump/ChlorineTruck (Replace #522 1989 Dodge)52,000 90,0007406650Machinery and Equipment 3yd Dump/ChlorineTruck (Replace #522 1989 Dodge)52,000 90,0007406650Machinery and Equipment 3yd Dump/ChlorineTruck (Replace #522 1989 Dodge)52,000 90,0007406650Machinery and Equipment 32,00025,000 4 x 4 Ford Pickup 32,000			Sub-total Sewer Projects		250,000
6605793Stormwater Main Rehabilitation / Replacement Sub-total Stormwater Projects210,0006605795Water: Water Main Rehabilitation / Replacement Sub-total Water Projects250,0006605825General Repair & Maintenance Services Street Pavement Markings Street Ends (Other Half in Promote Astoria)50,0006605825General Repair & Maintenance Services Street Ends (Other Half in Promote Astoria)13,000660Sub-total General Repair & Maint. Services63,000660Sub-total General Repair & Maint. Services63,0007406650Machinery and Equipment 3yd Dump/ChlorineTruck (Replace#6031994 Chevrolet) Public Works Shops Roof Shops Mechanics Truck (Replace #522 1989 Dodge)52,000 90,0007406650Machinery and Equipment 3yd Dump/ChlorineTruck (Replace #522 1989 Dodge)52,000 4 x 4 Ford Pickup 32,0007406650Reservior #3 House Roof140,000					
Sub-total Stormwater Projects210,0006605795Water Main Rehabilitation / Replacement Sub-total Water Projects250,0006605825General Repair & Maintenance Services Street Pavement Markings Street Ends (Other Half in Promote Astoria)50,0006605825Sub-total General Repair & Maint. Services63,000660Sub-total General Repair & Maint. Services63,0007406650Machinery and Equipment 3yd Dump/ChlorineTruck (Replace#6031994 Chevrolet) Shops Mechanics Truck (Replace#522 1989 Dodge) Shops Mechanics Truck (Replace #522 1989 Dodge) Skid Steer for Drying Bed 4 x 4 Ford Pickup Reservior #3 House Roof210,000					
6605795Water Main Rehabilitation / Replacement Sub-total Water Projects250,0006605825General Repair & Maintenance Services Street Pavement Markings Street Ends (Other Half in Promote Astoria)50,0006605825General Repair & Maintenance Services Street Ends (Other Half in Promote Astoria)50,000660Sub-total General Repair & Maint. Services63,0006700Sub-total General Repair & Maint. Services63,0006800Sub-total General Repair & Maint. Services983,0007406650Machinery and Equipment 3yd Dump/ChlorineTruck (Replace#6031994 Chevrolet)52,000 140,0007406650Machinery and Equipment 3yd Dump/ChlorineTruck (Replace #522 1989 Dodge)90,000 90,0007406650Machinery and Equipment 32,000 A x 4 Ford Pickup Reservior #3 House Roof32,000	660	5793	•	210,000	
6605795Water Main Rehabilitation / Replacement Sub-total Water Projects250,0006605825General Repair & Maintenance Services Street Pavement Markings Street Ends (Other Half in Promote Astoria)50,0006605825General Repair & Maintenance Services Street Ends (Other Half in Promote Astoria)13,000660Sub-total General Repair & Maint. Services63,000660Sub-total General Repair & Maint. Services983,0007406650Machinery and Equipment 3yd Dump/ChlorineTruck (Replace#6031994 Chevrolet)52,000 140,0007406650Machinery and Equipment 3yd Dump/ChlorineTruck (Replace #522 1989 Dodge)90,000 90,0007406650Machinery and Equipment 3yd Dump/ChlorineTruck (Replace #522 1989 Dodge)90,000 90,0007406650Machinery and Equipment 32,000140,000 32,0007406650Machinery and Equipment 3yd Dump/ChlorineTruck (Replace #522 1989 Dodge)90,000 32,000			Sub-total Stormwater Projects		210,000
6605795Water Main Rehabilitation / Replacement Sub-total Water Projects250,0006605825General Repair & Maintenance Services Street Pavement Markings Street Ends (Other Half in Promote Astoria)50,0006605825General Repair & Maintenance Services Street Ends (Other Half in Promote Astoria)13,000660Sub-total General Repair & Maint. Services63,000660Sub-total General Repair & Maint. Services983,0007406650Machinery and Equipment 3yd Dump/ChlorineTruck (Replace#6031994 Chevrolet)52,000 140,0007406650Machinery and Equipment 3yd Dump/ChlorineTruck (Replace #522 1989 Dodge)90,000 90,0007406650Machinery and Equipment 3yd Dump/ChlorineTruck (Replace #522 1989 Dodge)90,000 90,0007406650Machinery and Equipment 32,000140,000 32,0007406650Machinery and Equipment 3yd Dump/ChlorineTruck (Replace #522 1989 Dodge)90,000 32,000			Matazi		
Sub-total Water Projects250,0006605825General Repair & Maintenance Services Street Pavement Markings50,000 13,000Street Ends (Other Half in Promote Astoria)13,000Sub-total General Repair & Maint. Services63,000Capital Outlay (720 - 740)7406650Machinery and Equipment 3yd Dump/ChlorineTruck (Replace#6031994 Chevrolet)52,000 140,0007406650Machinery and Equipment 3yd Dump/ChlorineTruck (Replace #522 1989 Dodge)90,000 90,000Skid Steer for Drying Bed 4 x 4 Ford Pickup Reservior #3 House Roof25,000 14,000	660	E70E		250.000	
6605825General Repair & Maintenance Services Street Pavement Markings Street Ends (Other Half in Promote Astoria)50,000 13,000Sub-total General Repair & Maint. Services63,000TOTAL MATERIALS & SERVICES983,000Capital Outlay (720 - 740)7406650Machinery and Equipment 3yd Dump/ChlorineTruck (Replace#6031994 Chevrolet)52,000 140,000 Shops Mechanics Truck (Replace #522 1989 Dodge)90,000Skid Steer for Drying Bed 4 x 4 Ford Pickup Reservior #3 House Roof25,000 140,000	000	5795	·	250,000	250.000
Street Pavement Markings50,000 13,000Street Ends (Other Half in Promote Astoria)13,000Sub-total General Repair & Maint. Services63,000TOTAL MATERIALS & SERVICES983,000Capital Outlay (720 - 740)7406650Machinery and Equipment 3yd Dump/ChlorineTruck (Replace#6031994 Chevrolet)52,000 140,000Public Works Shops Roof140,000Shops Mechanics Truck (Replace #522 1989 Dodge)90,000 90,000Skid Steer for Drying Bed 4 x 4 Ford Pickup Reservior #3 House Roof25,000 14,000			Sub-total Water Projects		250,000
Street Pavement Markings50,000 13,000Street Ends (Other Half in Promote Astoria)13,000Sub-total General Repair & Maint. Services63,000TOTAL MATERIALS & SERVICES983,000Capital Outlay (720 - 740)7406650Machinery and Equipment 3yd Dump/ChlorineTruck (Replace#6031994 Chevrolet)52,000 140,000Public Works Shops Roof140,000Shops Mechanics Truck (Replace #522 1989 Dodge)90,000 90,000Skid Steer for Drying Bed 4 x 4 Ford Pickup Reservior #3 House Roof25,000 14,000	660	5825	General Repair & Maintenance Services		
Street Ends (Other Half in Promote Astoria)13,000Sub-total General Repair & Maint. Services63,000TOTAL MATERIALS & SERVICES983,000Capital Outlay (720 - 740)983,0007406650Machinery and Equipment 3yd Dump/ChlorineTruck (Replace#6031994 Chevrolet)52,000 140,0007406650Machinery and Equipment 3yd Dump/ChlorineTruck (Replace #522 1989 Dodge)90,000 25,000 4 x 4 Ford Pickup Reservior #3 House Roof14,000	000	0020		50 000	
Sub-total General Repair & Maint. Services63,000TOTAL MATERIALS & SERVICES983,000Capital Outlay (720 - 740)7406650Machinery and Equipment 3yd Dump/ChlorineTruck (Replace#6031994 Chevrolet)52,000Public Works Shops Roof140,000Shops Mechanics Truck (Replace #522 1989 Dodge)90,000Skid Steer for Drying Bed 4 x 4 Ford Pickup25,000A x 4 Ford Pickup Reservior #3 House Roof32,000			5	•	
TOTAL MATERIALS & SERVICES983,000Capital Outlay (720 - 740)Capital Outlay (720 - 740)7406650Machinery and Equipment 3yd Dump/ChlorineTruck (Replace#6031994 Chevrolet)52,000Public Works Shops Roof140,000140,000Shops Mechanics Truck (Replace #522 1989 Dodge)90,000Skid Steer for Drying Bed25,0004 x 4 Ford Pickup32,000Reservior #3 House Roof14,000				10,000	
TOTAL MATERIALS & SERVICES983,000Capital Outlay (720 - 740)Capital Outlay (720 - 740)7406650Machinery and Equipment 3yd Dump/ChlorineTruck (Replace#6031994 Chevrolet)52,000Public Works Shops Roof140,000140,000Shops Mechanics Truck (Replace #522 1989 Dodge)90,000Skid Steer for Drying Bed25,0004 x 4 Ford Pickup32,000Reservior #3 House Roof14,000			Sub-total General Repair & Maint, Services		63.000
Capital Outlay(720 - 740)7406650Machinery and Equipment 3yd Dump/ChlorineTruck (Replace#6031994 Chevrolet)52,000 140,000 Shops Mechanics Truck (Replace #522 1989 Dodge)90,000Skid Steer for Drying Bed 4 x 4 Ford Pickup Reservior #3 House Roof25,000 32,000					,
7406650Machinery and Equipment 3yd Dump/ChlorineTruck (Replace#6031994 Chevrolet)52,000Public Works Shops Roof140,000Shops Mechanics Truck (Replace #522 1989 Dodge)90,000Skid Steer for Drying Bed25,0004 x 4 Ford Pickup32,000Reservior #3 House Roof14,000			TOTAL MATERIALS & SERVICES		983,000
7406650Machinery and Equipment 3yd Dump/ChlorineTruck (Replace#6031994 Chevrolet)52,000Public Works Shops Roof140,000Shops Mechanics Truck (Replace #522 1989 Dodge)90,000Skid Steer for Drying Bed25,0004 x 4 Ford Pickup32,000Reservior #3 House Roof14,000					
3yd Dump/ChlorineTruck (Replace#6031994 Chevrolet)52,000Public Works Shops Roof140,000Shops Mechanics Truck (Replace #522 1989 Dodge)90,000Skid Steer for Drying Bed25,0004 x 4 Ford Pickup32,000Reservior #3 House Roof14,000			<u>Capital Outlay</u> (720 - 740)		
3yd Dump/ChlorineTruck (Replace#6031994 Chevrolet)52,000Public Works Shops Roof140,000Shops Mechanics Truck (Replace #522 1989 Dodge)90,000Skid Steer for Drying Bed25,0004 x 4 Ford Pickup32,000Reservior #3 House Roof14,000					
Public Works Shops Roof140,000Shops Mechanics Truck (Replace #522 1989 Dodge)90,000Skid Steer for Drying Bed25,0004 x 4 Ford Pickup32,000Reservior #3 House Roof14,000	740	6650			
Shops Mechanics Truck (Replace #522 1989 Dodge)90,000Skid Steer for Drying Bed25,0004 x 4 Ford Pickup32,000Reservior #3 House Roof14,000				,	
Skid Steer for Drying Bed25,0004 x 4 Ford Pickup32,000Reservior #3 House Roof14,000			•	•	
4 x 4 Ford Pickup32,000Reservior #3 House Roof14,000				•	
Reservior #3 House Roof 14,000			, ,	•	
			I I I I I I I I I I I I I I I I I I I	•	
Sub Total Machinery and Equipment 353,000			······································	14,000	252 222
			Sub Total Machinery and Equipment		353,000
TOTAL CAPITAL OUTLAY 353,000			TOTAL CAPITAL OUTLAY		353,000

PUBLIC WORKS IMPROVEMENT FUND (176 0000)

		Debt Service	(810)		
810 810	6910 6915	IFA L04001 Principal Interest	Skyline Water Tank Loan	66,250 28,850	
810 810	6920 6925	IFA S08003 Principal Interest	Reservoir Covers	160,150 18,500	
810 810	6930 6935	IFA Y10002 Principal Interest	Bear Cr Dam - Waterline Replacement	29,900 20,150	
810 810	6947 6949	Principal -	WW Treatment Plant Construction Y12006 WWTP Construction Y12006 WWTP Construction	25,700 12,850	
810 810	6950 6951	Street Sweepe Principal Interest	er (Five Year) Lease	61,000 -	
			et Service - Principal et Service - Interest		343,000 80,350
		TOTAL DEBT	SERVICE		423,350
850	7546	Public Works	<u>ther Funds (850)</u> s Capital Reserve Fund pital Projects	300,000	
		Sub-total of Tr	ansfer to Other Funds		300,000
910	8020	Contingent Ex Contingency	<u>xpenditures</u> (910)	159,370	
		Sub-total Cont	lingency		159,370
		Ending Fund	Balance (950)		
950	8520	Unappropriate	d Ending Fund Balance	-	
		Sub-total Endi	ng Fund Balance		-
		TOTAL PUBL	IC WORKS IMPROVEMENT FUND		2,218,720

FYE 6/30/20

FUND: PUBLIC WORKS CAPITAL RESERVE FUND # 178

Basic Objectives

This fund was established by the adoption of City Council Resolution No. 13-04 on January 22, 2013. The purpose of this fund is to provide a reserve for transfers from the Public Works Improvement Fund that will address long term capital financial acquisitions and replacements for Public Works functions. Large capital purchases require that funds be set aside to accumulate a balance sufficient for the purchase. This fund will be used only for the set aside of funds from the annual Public Works Improvement Fund budget for future capital purchases/projects. Expenditures from this fund will be reviewed as part of the budget process and appropriated in the year that the capital acquisition is made.

An amount of \$ 300,000 is transferred to this fund from the Public Works Improvement Fund for Capital Project reserves with the most recent project being the Slow Sand Filter Project which began in FY 17-18.

Staffing

The Public Works Director provides the oversight for the activities of this fund. The Finance Department provides accounting services to this fund.

PUBLIC WORKS CAPITAL RESERVE FUND # 178

				Budget for	Fiscal Year 7/1/	19 - 6/30/20
	Historical Data <u>Actual Data</u> FYE 6/30/17 FYE 6/30/18		Resources and Requirements	Proposed by Budget Officer	Approved by Budget Committee	Adopted by Governing Body
			Resources			
801,613 9,027 - 4,664	1,015,304 14,352 1,340	286,100 1,960 -	Beginning Fund Balance Interest Earnings Miscellaneous Transfer from Other Fund	922,100 12,400 -	922,100 12,400 -	922,100 12,400 -
200,000	200,000	300,000	Public Works Improvement Fund	300,000	300,000	300,000
1,015,304	1,230,996	588,060	Total Resources	1,234,500	1,234,500	1,234,500
			Requirements			
		<u> </u>	Materials and Services Professional Services	50,000	50,000	50,000
-	-	-	Total Materials and Services	50,000	50,000	50,000
<u> </u>	513,875	460,000	Capital Outlay PW Capital Projects	761,640	761,640	761,640
-	513,875	460,000	Total Capital Outlay	761,640	761,640	761,640
		100,000	Contingency	100,000	100,000	100,000
-	513,875	560,000	Total Expenditures	911,640	911,640	911,640
1,015,304	717,121	28,060	Ending Fund Balance	322,860	322,860	322,860
1,015,304	1,230,996	588,060	Total Requirements	<u> 1,234,500</u>	1,234,500	1,234,500

2019 / 20 Budget Detail Information

PUBLIC WORKS CAPITAL RESERVE FUND (178 0000)

620	4540	Materials & Services Professional Services	50,000	50,000
730	6500	Capital Outlay PW Capital Projects	761,640	761,640
910	8020	Contingency	100,000	100,000
950	8520	Ending Fund Balance	322,860	322,860
		TOTAL PUBLIC WORKS CAPITAL RESERVE FUND	1,234,500	1,234,500

_

FUND: COMBINED SEWER OVERFLOW (CSO) PROJECTS FUND # 184

Basic Objectives

Fund # 184 resources and appropriations are for the purpose of completing the 16th Street CSO separation project. This project started in June 2014. The project was completed in the fall of 2016. The project was funded by a grant of \$525,000 and loan of \$6,510,476 from the State of Oregon Infrastructure Finance Authority (IFA) at an interest rate of 2.09%, for 25 years. This fund was closed in FY 16-17 and the budget is presented for historical reference.

Staffing

This budget provides for no staff positions. The Public Works Director oversees the planning of improvements and programs funded by this budget. The City Engineer and the Engineering staff provide engineering, design and contract administration services. Construction is accomplished by contract work and, in part, by the Public Works shops staff. The Finance Department provides expenditure and fund balance oversight.

COMBINED SEWER OVERFLOW (CSO) 16th STREET SEPARATION FUND # 184

Historical Data				Budget for Fiscal Year 7/1/19- 6/30/20		
<u>Historica</u> <u>Actual</u> FYE 6/30/17		Adopted Budget FYE 6/30/19	Resources and Requirements	Proposed by Budget Officer	Approved by Budget Committee	Adopted by Governing Body
			Resources			
(357,780) 1,352,476 297,576 28	(357,780) 1,352,476 297,576 28		Beginning Fund Balance Loan Proceeds Intergovernmental Revenue Interest on Investments Miscellaneous Revenue	-		-
1,292,300	1,292,300	<u> </u>	Total Resources			
			<u>Requirements</u>			
80,499	80,499	<u> </u>	Materials and Services: Professional Services	<u> </u>		
80,499	80,499	-	Total Materials and Services	-	-	-
1,193,693	1,193,693		Capital Outlay: Improvements Other Than Bldgs		-	-
-	-		Contingency			
18,108	18,108		Transfer to Other Funds - CSO Debt Service			
1,292,300	1,292,300	-	Total Expenditures	-	-	-
<u> </u>			Ending Fund Balance		<u> </u>	
1,292,300	1,292,300	<u> </u>	Total Requirements			
1,292,300	1,292,300		Total Requirements			

2019 / 20 Detail Budget Information

COMBINED SEWER OVERFLOW (CSO) 16th STREET SEPARATION FUND #184

620	4540	<u>Materials and Services</u> (515 - 660) Professional Services	-
730	6500	<u>Capital Outlay</u> (730) Improvements Other Than Buildings CSO 16th Street Separation	
		TOTAL CSO 16th STREET SEPARATION FUND	-

FUND: WATERFRONT BRIDGES REPLACEMENT PROJECT FUND # 190

Basic Objectives

This fund was established by the adoption of City Council Resolution No. 18-04 on February 26, 2018. Where the City numbered streets between 6th and 11th Streets meet the Columbia River, a short bridge connects the solid-ground road to the over-water pier structure. These waterfront bridge structures are of utmost importance to the City as they provide access to critical portions of our waterfront. In September 2014, the City entered into an Intergovernmental Agreement with the Oregon Department of Transportation (ODOT) for the design phase of the Waterfront Bridges Replacement Project to replace these six structures. In February 2017, Council authorized City staff to apply for Ioan funding from Business Oregon Infrastructure Finance Authority (IFA) for the City match and expenses not covered by the project during construction. The projected Ioan amount of \$1,655,561 will be paid back using the City's future Surface Transportation Program (STP) funds. Construction of the odd numbered street structures (6th St, 8th St and 10th St) are set to begin after September, 2019.

Staffing

The Public Works Director provides the oversight for the activities of this fund. The Finance Department provides accounting services for this fund.

WATERFRONT BRIDGES REPLACEMENT PROJECT FUND # 190

				Budget for	Budget for Fiscal Year 7/1/19 - 6/30/20		
<u>Historic</u> <u>Actual</u> FYE 6/30/17		Adopted Budget FYE 6/30/19	Resources and Requirements	Proposed by Budget Officer	Approved by Budget Committee	Adopted by Governing Body	
			Resources				
	- 1,028,028 <u>6</u>	- 505,561 1,000	Beginning Fund Balance Loan Proceeds Interest on Investments	- 621,935 17,000	- 621,935 17,000	- 621,935 17,000	
	1,028,034	506,561	Total Resources	638,935	638,935	638,935	
			<u>Requirements</u>				
-	1,026,113	499,461	Capital Outlay: Improvements Other Than Bldgs	621,935	621,935	621,935	
-		7,100	Debt Service: Principal Interest	17,000	- 17,000	17,000	
-	-	7,100	Total Debt Service	17,000	17,000	17,000	
-	-	-	Contingency	-	-	-	
-	1,026,113	499,461	Total Expenditures	638,935	638,935	638,935	
<u> </u>	1,921	7,100	Ending Fund Balance				
	1,028,034	506,561	Total Requirements	638,935	638,935	638,935	

2019 / 20 Detail Budget Information

WATERFRONT BRIDGES REPLACEMENT PROJECT FUND # 190

730	6500	Capital Outlay (730) Improvements Other Than Buildings	621,935
810	6880	Debt Service (810) Interest	17,000
		Contingency	_
		Ending Fund Balance	
		TOTAL WATERFRONT BRIDGES REPLACEMENT PROJECT FUND	638,935

FUND: LOCAL IMPROVEMENT DEBT SERVICE # 250

Basic Objectives

This fund was established to account for debt service requirements of a bond issue made for the financing of several local improvement projects. The fund, as such, has closed the local improvement loans and retains a small balance from those transactions. The fund is the repository of the refund the City received for the Wauna Mill tax dispute with Clatsop County tax authorities. This amount has been held to offset the amount of the City's share of Clatsop County issued bonds, as a result of the settlement with the Wauna Mill. Annually funds are transferred to the General Fund to make up for the property tax withheld by the County for Astoria's share of the bond repayment. The bonds continue through 2022.

Beginning funds reserved as a Due to Other Fund liability in the amount of \$ 250,800 will be reduce PERS increases in the General Fund for \$ 79,490 and in Public Works Fund for \$ 48,960. The remaining Due to Other Fund liability will be \$ 122,350.

<u>Staffing</u>

This budget provides for no staff positions. The Finance Department monitors the collection of assessments, expenditures and fund balance.

City of Astoria, Oregon Budget Document

LOCAL IMPROVEMENT DEBT SERVICE FUND # 250

				Budget for	Fiscal Year 7/1/19	- 6/30/20
<u>Historic</u> <u>Actual</u> FYE 6/30/17		Adopted Budget FYE 6/30/19	Resources and Requirements	Proposed by Budget Officer	Approved by Budget Committee	Adopted by Governing Body
	1 12 0,00,10			0		200)
			Resources			
202,785	184,927	200,150	Beginning Fund Balance	127,900	127,900	127,900
4,142	6,540	7,500	Resources due to other funds	128,450 7,500	128,450 7,500	128,450 7,500
4,142	0,540	7,500	Interest Earnings	7,500	7,500	7,500
206,927	191,467	207,650	Total Resources	263,850	263,850	263,850
			<u>Requirements</u>			
			Transfer to Other Funds			
22,000	22,000	50,000	General Fund	101,490	101,490	101,490
	-		Public Works Fund	48,960	48,960	48,960
-	-	-	Total Transfers	150,450	150,450	150,450
<u> </u>		20,000	Contingency	20,000	20,000	20,000
-	-	20,000	Total Expenditures	170,450	170,450	170,450
206,927	191,467	187,650	Ending Fund Balance	93,400	93,400	93,400
206,927	191,467	187,160	Total Requirements	263,850	263,850	263,850

2019 / 20 Budget Detail Information

LOCAL IMPROVEMENT DEBT SERVICE FUND (250 0000)					
		Transfers to Other Funds			
850	7567	General Fund	101,490		
850	7550	Public Works Fund	48,960		
		TOTAL TRANSFERS TO OTHER FUND	s	150,450	
910	8020	Contingency		20,000	
950	8520	Ending Fund Balance	_	93,400	
		TOTAL LOCAL IMPROVEMENT DEBT	SERVICE FUND	263.850	

FUND: EAST ASTORIA WATERLINE DEBT SERVICE # 265

Basic Objectives

This fund was established by the adoption of Resolution No. 98-42 which was adopted on December 7, 1998. This fund accounts for the debt service requirements of a State of Oregon Economic Development Department loan used to finance waterline improvements serving the Tongue Point industrial area and the Blue Ridge and Emerald Heights housing areas located on the eastern edge of the City. Fund resources are derived from installment payments made by benefited property owners as assessed by Ordinance No. 98-12, adopted by the City Council on August 3, 1998 and interest earnings.

The final payment on IFA Loan # G97005 was made December 1, 2017 with the close out of the fund in FY 2018-19. The budget is presented for historical reference.

Staffing

This budget provides for no staff positions. The Finance Department monitors the collection of assessments, expenditures and fund balance.

City of Astoria, Oregon Budget Document

EAST ASTORIA WATERLINE DEBT SERVICE FUND # 265

Historical Data Adopted Budget Proposed by Budget Approved by Budget Approved by Budget Adopted by Budget Adop					Budget for	Fiscal Year 7/1/19	9 - 6/30/20
Resources 49,503 26,129 14,750 Beginning Fund Balance - 4,166 1,595 66 Interest Earnings - 3,370 4,000 - Public Works Improvement Fund - 35,446 52,497 - Miscellaneous - - 93,085 84,221 14,816 Total Resources - - - 93,085 66,038 - Principal - - - 60,503 66,038 - Principal - - - 66,956 69,405 - Total Debt Service - - - - - 14,816 Total Debt Service - - - - - 14,816 Total Period Service - - - - - 14,816 Total Transfer to Other Funds - - - - - 14,816 Total Transfer to Other Funds - - -	Actual	Data			Budget	Budget	Governing
49,503 26,129 14,750 Beginning Fund Balance - 4,166 1,595 66 Interest Earnings - 3,970 4,000 - Public Works Improvement Funds - 3,970 4,000 - Public Works Improvement Fund - 3,970 4,000 - Public Works Improvement Fund - 3,970 84,221 14,816 Total Resources - - 93,085 84,221 14,816 Total Resources - - - 60,503 66,038 - Principal - - - - 66,956 69,405 - Total Debt Service - - - - - - 14,816 Total Debt Service - </th <th>FYE 6/30/17</th> <th>FYE 6/30/18</th> <th>FYE 6/30/19</th> <th>Resources and Requirements</th> <th>Officer</th> <th>Committee</th> <th>Body</th>	FYE 6/30/17	FYE 6/30/18	FYE 6/30/19	Resources and Requirements	Officer	Committee	Body
4,166 1,595 66 Interest Earnings Transfer from Other Funds - 3,970 4,000 - Public Works Improvement Fund - 35,446 52,497 - Miscellaneous - - 93,085 84,221 14,816 Total Resources - - - 93,085 84,221 14,816 Total Resources - - - 60,503 66,038 - Principal - - - 66,956 69,405 - Total Debt Service - - - - - 14,816 Total Debt Service - - - - - - 14,816 Total Debt Service - - - - - - 14,816 Total Transfer to Other Funds - - - - - - 14,816 Total Transfer to Other Funds - - - - - - - Contingency - - - - - -				Resources			
3,970 4,000 - Transfer from Other Funds -					-		
3,970 4,000 - Public Works Improvement Fund -	4,166	1,595	66		-		
35,446 52,497 - Miscellaneous - <td>0.070</td> <td>4 000</td> <td></td> <td></td> <td></td> <td></td> <td></td>	0.070	4 000					
93,085 84,221 14,816 Total Resources - <			-		-	_	-
Requirements 60,503 66,038 - Principal - <td< td=""><td>00,110</td><td>02,101</td><td></td><td>Miscellaneous</td><td></td><td></td><td></td></td<>	00,110	02,101		Miscellaneous			
60,503 66,038 - Principal -	93,085	84,221	14,816	Total Resources			
60,503 66,038 - Principal -				<u>Requirements</u>			
6,453 3,367 - Interest -				Debt Service			
66,956 69,405 - Total Debt Service - - - - - 14,816 Transfer to Other Funds - - - - - - 14,816 Total Transfer to Other Funds - - - - - - 14,816 Total Transfer to Other Funds - - - - - 14,816 Total Transfer to Other Funds - - - - - Contingency - - - - 66,956 69,405 14,816 Total Expenditures - - - 26,129 14,816 - Ending Fund Balance - - -			-		-	-	-
Transfer to Other Funds -	6,453	3,367		Interest			
- - 14,816 Transfer to General Fund -	66,956	69,405		Total Debt Service			<u> </u>
- - 14,816 Total Transfer to Other Funds -				Transfer to Other Funds			
Contingency - - - 66,956 69,405 14,816 Total Expenditures - - - 26,129 14,816 - Ending Fund Balance - - - -			14,816	Transfer to General Fund	-	-	-
66,956 69,405 14,816 Total Expenditures -	-	-	14,816	Total Transfer to Other Funds	-	-	-
26,129 14,816 - Ending Fund Balance	-	-	-	Contingency	-	-	-
	66,956	69,405	14,816	Total Expenditures	-	-	-
<u>93,085</u> <u>84,221</u> <u>14,816</u> Total Requirements <u>-</u> <u>-</u> <u>-</u>	26,129	14,816	<u> </u>	Ending Fund Balance			
	93,085	84,221	14,816	Total Requirements			

2019 / 20 Detail Budget Information

EAST ASTORIA WATERLINE DEBT SERVICE FUND (265 0000)

		Transfer to Other Funds	
850	7555	Transfer to General Fund	_
		TOTAL TRANSFER TO OTHER FUNDS	<u> </u>
		Contingency	-
		Ending Fund Balance	-
		TOTAL E ASTORIA WATERLINE DEBT SERVICE FUND	-

FUND: 7th STREET DOCK LOCAL IMPROVEMENT DEBT SERVICE # 267

Basic Objectives

This fund was established by the adoption of Resolution No. 99-21 which was adopted by the City Council on July 6, 1999. The fund accounts for debt service requirements of a State of Oregon Economic Development Department loan utilized to finance the reconstruction of the 7th Street Dock, the main access to two businesses on the waterfront. Fund resources are derived from installment payments made by benefited property owners as assessed by Ordinance No. 99-10, adopted by the City Council on May 17, 1999 and interest earnings.

IFA Loan # L98005 was retired December 1, 2017 with the close out of the fund in FY 2018-19. The budget is presented for historical reference.

Staffing

This budget provides for no staff positions. The Finance Department monitors the collection of assessments, expenditures and fund balance.

City of Astoria, Oregon Budget Document

7th STREET DOCK LOCAL IMPROVEMENT DEBT SERVICE FUND # 267

				Budget for	Fiscal Year 7/1/19	9 - 6/30/20
<u>Historica</u>	<u>Il Data</u>			Descarding	A	A dam ta di bu
Actual	Data	Adopted Budget		Proposed by Budget	Approved by Budget	Adopted by Governing
FYE 6/30/17	FYE 6/30/18	FYE 6/30/19	Resources and Requirements	Officer	Committee	Body
			Resources			
60,175	51,471	395	Beginning Fund Balance	-	-	-
516	255	-	Interest Earnings	-	-	-
4.860	24.000		Transfer from Other Funds			
4,860	31,990		Public Works Improvement Fund			
65,551	83,716	395	Total Resources			
			Requirements			
			Debt Service			
8,834	78,605	-	Principal	-	-	-
5,246	4,716		Interest			
14,080	83,321	<u> </u>	Total Debt Service	<u> </u>	<u> </u>	<u> </u>
			Transfer to Other Funds			
	-	395	Transfer to General Fund	-	-	-
-	-	395	Total Transfer to Other Funds	-	-	-
-	-	-	Contingency	-	-	-
14,080	83,321	395	Total Expenditures	-	-	-
51,471	395		Ending Fund Balance			
65,551	83,716	395	Total Requirements			

2019 / 20 Detail Budget Information

	7th STREET DOCK DEBT SERVICE FUND (267 0000)				
		Transfer to Other Funds			
850	7555	Transfer to General Fund	-		
		TOTAL TRANSFER TO OTHER FUNDS			
		Contingency		-	
		Ending Fund Balance			
		TOTAL 7th STREET DOCK DEBT SERVICE FUND		-	

FUND: COMBINED SEWER OVERFLOW DEBT SERVICE FUND # 270

Basic Objectives

This fund was established by Resolution No. 03-05 which was adopted by the City Council on March 17, 2003. This fund accounts for the debt service on loans used to finance the combined sewer overflow projects. This multi-million dollar project is mandated by the Oregon Department of Environmental Quality to reduce the amount of contaminated water being discharged into the Columbia River. The resources of this fund are derived from a surcharge on the sewer portion of City of Astoria utility bills beginning in July of 2002.

Loan Description	Rate Term	Payments	Last Pmt
OR DEQ Loan # R11790	3.14% 20 year	semi-annual	6/1/2026
OR DEQ Loan # R11791	3.06% 20 year	semi-annual	12/1/2027
OR DEQ Loan # R11792	2.85% 20 year	semi-annual	12/1/2029
OR DEQ Loan # R11793	2.95% 20 year	semi-annual	6/31/2031
OR DEQ Loan # R06117	0.00% 20 year	semi-annual	6/1/2031
IFA Loan # Y12004	1.94% 25 year	annual	12/1/2038
IFA Loan # Y14006	2.09% 25 year	annual	12/1/2042

Staffing

This budget provides for no staff positions. The Finance Department provides expenditure and fund balance oversight.

City of Astoria, Oregon Budget Document

COMBINED SEWER OVERFLOW (CSO) DEBT SERVICE FUND # 270

				Budget for	Fiscal Year 7/1/19	- 6/30/20
<u>Historica</u> <u>Actual</u> FYE 6/30/17		Adopted Budget FYE 6/30/19	Resources and Requirements	Proposed by Budget Officer	Approved by Budget Committee	Adopted by Governing Body
			Resources			
1,028,050 1,627,650 8,572	1,195,034 1,825,137 12,901	750,000 1,939,400 9,600	Beginning Fund Balance Charges for Service Interest Earnings Transfer from Other Fund	658,800 1,938,400 16,000	658,800 1,938,400 16,000	658,800 1,938,400 16,000
18,108			To Close CSO Project Fund #184			
2,682,380	3,033,072	2,699,000	Total Resources	2,613,200	2,613,200	2,613,200
			<u>Requirements</u>			
			Materials & Services:			
56,471	52,498	48,430	Professional Services	44,300	44,300	44,300
56,471	52,498	48,430	Total Materials & Services	44,300	44,300	44,300
			Debt Service			
1,012,292	1,037,385	1,264,190	Principal	1,294,930	1,294,930	1,294,930
418,583	676,183	503,820	Interest	473,080	473,080	473,080
1,430,875	1,713,568	1,768,010	Total Debt Service	1,768,010	1,768,010	1,768,010
			Transfer to Other Funds			
-	75,000	75,000	Public Works Improvement Fund	75,000	75,000	75,000
	75,000	75,000	Public Works Fund	75,000	75,000	75,000
	150,000	150,000	Total Transfer to Other Funds	150,000	150,000	150,000
-	-	50,000	Contingency	50,000	50,000	50,000
1,487,346	1,916,066	2,016,440	Total Expenditures	2,012,310	2,012,310	2,012,310
1,195,034	1,117,006	682,560	Ending Fund Balance	600,890	600,890	600,890
2,682,380	3,033,072	2,699,000	Total Requirements	2,613,200	2,613,200	2,613,200

C	OMBINE	D SEWER OVERFLOW (CSO) DEBT SERV	/ICE FUND (270	0000)
		Materials and Services (620)		
620	4560	Professional Services DEQ Administrative Fees	44,300	
			44,000	
		Sub-total of Materials & Services		44,300
		TOTAL MATERIALS & SERVICES		44,300
		Debt Service (810)		
810	6940	Principal-CSO Loan #11790	203,430	
810	6945	Interest-CSO Loan #11790	47,610	
810	6950	Principal-CSO Loan #11791	144,270	
810	6955	Interest-CSO Loan #11791	41,070	
810	6960	Principal-CSO Loan #11792	237,790	
810	6965	Interest-CSO Loan #11792	71,150	
810	6936	Principal-CSO Loan #11793	168,110	
810	6938	Interest-CSO Loan #11793	69,040	
810	6934	Principal-CSO Loan #R06117 ARRA	100,000	
810	6984	Principal-CSO Loan IFA #Y12004	236,180	
810	6985	Interest-CSO Loan IFA #Y12004	112,330	
810	6986	Principal-CSO Loan IFA #Y14006	205,150	
810	6987	Interest-CSO Loan IFA #Y14006	131,880	
		TOTAL DEBT SERVICE		1,768,010
		Transfer to Other Funds (850)		
850	7557	Public Works Improvement Fund	75,000	
850	7550	Public Works Fund	75,000	
		Sub-total of Transfer to Other Funds		150,000
		Contingent Expenditures (910)		
910	8020	Contingency	50,000	
		Sub-total of Contingent Expenditures		50,000

COMBINED SEWER OVERFLOW (CSO) DEBT SERVICE FUND (270 0000)						
		Ending Fund Balance (950)				
950	8520	Ending Unencumbered Fund Balance	600,890			
		Sub-total of Ending Fund Balance		600,890		
		TOTAL CSO DEBT SERVICE FUND		2,613,200		



(This page intentionally left blank)

ENTERPRISE FUNDS

The Public Works Fund was established by City Council Resolution No. 77-07, adopted on March 7, 1977, to account for the costs associated with operating and maintaining the City's streets, water, and sewer systems.

The following pages contain summary information of resources and expenditures for the departments of the Public Works Fund. Those departments are:

Engineering Shop and Yard Streets Sanitation Stormwater Sewer Water

The Public Works Fund is an enterprise fund. It operates as a business and no property taxes are received as revenue by the fund. Resources are generated from ratepayer fees for water and sewer services and transfers in from other funds such as the gas tax funded State Tax Street Fund.

This fund accounts for the activities involved in providing water and sewer services to the residents of the City, and for maintaining City streets, streetlights and miscellaneous street-related property.

<u>Staffing</u>

The Public Works staff is under the oversight of the Public Works Director. Management staff includes the Public Works Superintendent, the Assistant Public Works Superintendent, the City Engineer and the Mechanic Supervisor. Other staff positions include: five engineering staff; nineteen utility workers; and, three clerical support staff. Temporary workers are hired, as needed.

Actual employee time is charged to each department based on type of work done and amount of time spent on it. On any given day, an employee may show time worked for one or for several departments.

City of Astoria, Oregon Budget Document

PUBLIC WORKS FUND # 301

Historical Data				Budget for Fiscal Year 7/1/19 - 6/30/20		
<u>Actual [</u> YE 6/30/17		Adopted Budget FYE 6/30/19	Resources & Requirements	Proposed by Budget Officer	Approved by Budget Committee	Adopted by Governing Body
			Resources			
46,282,294	46,295,831 65,179	855,000	Beginning Fund Balance Prior Period Adjustments Charges for Services:	1,000,000	1,000,000	1,000,000
8,801	31,156	-	Engineering	-	-	
2,825,606	3,042,235	3,539,520	Water	3,724,533	3,724,533	3,724,533
1,317,498 -	1,470,469	2,020,470	Sewer Streets	2,059,092	2,059,092	2,059,092
4,151,905	4,543,860	5,559,990	Total Charges for Services	5,783,625	5,783,625	5,783,625
			Transfers from Other Funds:			
449,500	424,500	615,000	State Tax Street Fund	635,000	635,000	635,000
30,475	30,667	40,000	General Fund	40,000	40,000	40,000
-	-	-	Local Improvement Debt Service Fund	48,960	48,960	48,960
	75,000	75,000	CSO Debt Service Fund	75,000	75,000	75,000
8,409 33,485	13,916 52,879	12,000 75,000	Interest Miscellaneous	12,000 75,000	12,000 75,000	12,000 75,000
50,956,068	51,501,832	7,231,990	Total Resources	7,669,585	7,669,585	7,669,58
			<u>Requirements</u>			
			Expenditures by Department:			
995,904	996,042	1,106,860	Engineering	1,212,990	1,212,990	1,212,99
430,492	462,032	568,150	Shop and Yard	614,100	614,100	614,10
470,739	459,328	616,920	Streets	639,740	639,740	639,74
26,358	30,953 894,154	87,080	Sanitation Sewer	86,720	86,720	86,72
920,891 152,263	148,157	1,204,370 221,010	Stormwater	1,310,050 256,880	1,310,050 256,880	1,310,05 256,88
1,331,208	1,312,314	1,606,950	Water	1,716,680	1,716,680	1,716,68
-	-	141,230	Contingency	153,005	153,005	153,00
4,327,855	4,302,980	5,552,570	Total Expenditures by Department	5,990,165	5,990,165	5,990,16
			Transfers to Other Departments			
-	-	6,200	Emergency Communications	6,200	6,200	6,20
-	-	1,258,620	Public Works Improvement Fund	1,258,620	1,258,620	1,258,62
379,000	414,600	414,600	General Fund	414,600	414,600	414,60
379,000	414,600	1,679,420	Total Transfers to Other Departments	1,679,420	1,679,420	1,679,420
4,706,855	4,717,580	7,231,990	Total Expenditures	7,669,585	7,669,585	7,669,58
(255,706)	1,340,238		Accrual Adjustments for: Depreciation			
(200,700)	74,473	-	Loss on Sale/Disposal	-	-	
224,141	444,415	_	Capitalized Expenditures-GASB 68	-	-	
(15,053)	240,602	-	Net OPEB Obligations	-	-	
46,295,831	44,684,524	<u> </u>	Ending Fund Balance	<u> </u>	<u> </u>	
		7,231,990				

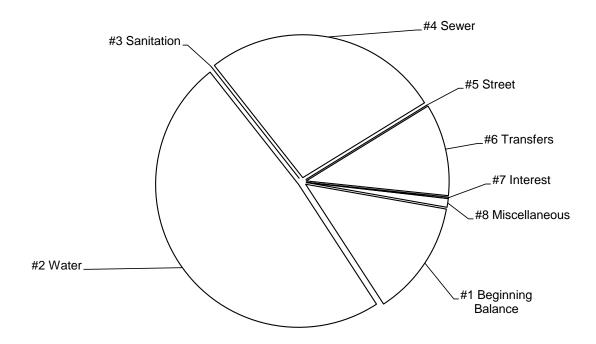
NOTE: Generally Accepted Accounting Principles (GAAP) require a business-type fund to maintain its budgetary fund balance on a full accrual basis. The fund balances for the June 30, 2017 and 2018 actual data include cash, inventory, accounts receivable and fixed assets. Cash for the Public Works Fund at June 30, 2017 was \$ 941,274 and at June 30, 2018 was \$ 1,064,293.

City of Astoria, Oregon Public Works Fund Resources Year Beginning July 1, 2019

Segment #	Resources	Amount	Percentage
1	Beginning Fund Balance	1,000,000	13.04%
2	Charges for Water Services	3,724,533	48.56%
3	Charges for Sanitation Services	0	0.00%
4	Charges for Sewer Services	2,059,092	26.85%
5	Charges for Street Services	0	0.00%
6	Transfers from Other Funds	798,960	10.42%
7	Interest Earnings	12,000	0.16%
8	Miscellaneous	75,000	<u>0.98%</u>
	Total Resources	7,669,585	<u>100.00%</u>

This display shows the nature of the resources for the Public Works Fund.

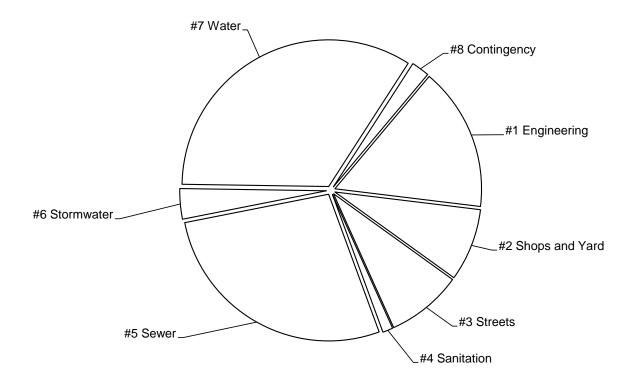
\$ 475,000 is transferred in from the State Tax Street Fund, which receives State of Oregon gas tax revenues. This transfer subsidizes the cost of maintaining City streets.



City of Astoria, Oregon Public Works Fund Requirements Year Beginning July 1, 2019

Segment #	Requirements	Amount	Percentage
1	Engineering	1,212,990	15.82%
2	Shops and Yard	614,100	8.01%
3	Streets	639,740	8.34%
4	Sanitation	86,720	1.13%
5	Sewer	2,108,300	27.49%
6	Stormwater	256,880	3.35%
7	Water	2,597,850	33.87%
8	Contingency	153,005	<u>4.68%</u>
	Total Requirements	7,669,585	<u>100.00%</u>

This display shows the relationships of the budget appropriations for the Public Works Fund. These requirements are addressed, specifically, in the individual budget narratives.



City of Astoria, Oregon Budget Document **PUBLIC WORKS FUND #301**

Summary of Expenditures

Historica	l Data			Budget for	Fiscal Year 7/1/19	- 6/30/20
Actual	Data	Adopted Budget	Desciments	Proposed by Budget Officer	Approved by Budget	Adopted by Governing
FYE 6/30/17	FYE 6/30/18	FYE 6/30/19	Requirements	Officer	Committee	Body
			Personnel Services:			
900,474	918,795	1,009,900	Engineering	1,098,290	1,098,290	1,098,29
316,787	370,933	433,540	Shop & Yard	460,190	460,190	460,19
215,791	219,109	300,170	Streets	316,790	316,790	316,79
6,815	4,717	48.020	Sanitation	50,960	50,960	50,96
520,379	511,643	600,770	Sewer	636,050	636,050	636,05
76,121	87,029	102,060	Stormwater	111,930	111,930	111,93
880,953	896,408	996,190	Water	1,054,280	1,054,280	1,054,28
2,917,320	3,008,634	3.490.650	Total Personnel Services	3,728,490	3,728,490	3,728,49
29.9	32.7	35.5	FTEs	35.7	35.7	35.
			Materials & Services:			
82,293	66,488	89,460	Engineering	109,700	109,700	109,70
110,064	89.600	127,110	Shop & Yard	140,510	140,510	140,51
254,948	240,219	315,250	Streets	319,250	319,250	319,25
19,543	26,236	39,060	Sanitation	35,760	35,760	35.76
388,339	378,011	587,600	Sewer	656,900	656,900	656,90
74,634	61,128	118,950	Stormwater	121,450	121,450	121,45
420,813	406,564	574,060	Water	613,900	613,900	613,90
1,350,634	1,268,246	1,851,490	Total Materials & Services	1,997,470	1,997,470	1,997,47
			Capital Outlay:			
13,137	10,759	7,500	Engineering	5,000	5,000	5,00
3,641	1,499	7,500	Shop & Yard	13,400	13,400	13,40
· -	-	1,500	Streets	3,700	3,700	3,70
-	-	-	Sanitation	-	-	-,
12,173	4,500	16,000	Sewer	17,100	17,100	17,10
1,508	-	-	Stormwater	23,500	23,500	23,50
29,442	9,342	36,700	Water	48,500	48,500	48,50
59,901	26,100	69,200	Total Capital Outlay	111,200	111,200	111,20
			Transfers to Other Funds:			
			Emergency Communications	6,200	6,200	6,20
		1,258,620	Public Works Improvement Fund	1,258,620	1,258,620	1,258,62
379,000	414,600	414,600	General Fund	414,600	414,600	414,60
379,000	414,600	1,673,220	Total Transfers to Other Funds	1,679,420	1,679,420	1,673,22
<u> </u>	-	181,770	Contingency	153,005	153.005	153.00
4,706,855	4,717,580	7,266,330	Total Expenditures	7,669,585	7,669,585	7,663,38



(This page intentionally left blank)

Department: Engineering #3700

Basic Objectives

The Engineering Department oversees design and construction associated with City infrastructure that supports the City and its citizens. The department designs and inspects projects to repair and improve City facilities such as street, sewer, storm and water lines. The department maintains map records of city infrastructure. This department serves as the City's administrator of city-owned real property by managing easements, vacations, licenses, and sales of City property. Engineering provides services to other City Departments such as management of design and construction of community development projects, including docks and walkways. The department also handles traffic, tree, sidewalk, junk, and hazard complaints lodged by citizens.

City of Astoria, Oregon Budget Document PUBLIC WORKS FUND

Expenditures (by department) ENGINEERING # 3700

.....

7/4/40 0

Lliotorios	Data			Budget for	Fiscal Year 7/1/19	- 6/30/20
<u>Historica</u> <u>Actual</u>		Adopted Budget		Proposed by Budget	Approved by Budget	Adopted by Governing
FYE 6/30/17	FYE 6/30/18	FYE 6/30/19	Requirements	Officer	Committee	Body
			Personnel Services:			
602,169	615,033	641,340	Regular Salaries	678,700	678,700	678,700
85	-	2,050	Overtime	2,070	2,070	2,07
8,040	2,183	4,580	Extra Help	12,000	12,000	12,00
45,526	45,926	49,570	FICA Taxes	53,000	53,000	53,00
121,411	139,484	187,900	Insurance	188,940	188,940	188,94
95,331	105,530	112,480	Retirement Contributions	151,650	151,650	151,65
27,912	10,639	11,980	Workers' Compensation	11,930	11,930	11,93
900,474	918,795	1,009,900	Total Personnel Services	1,098,290	1,098,290	1,098,29
8.0	9.0	9.2	FTEs	9.4	9.4	9.
			Materials and Services:			
5,396	6,579	11,000	Office Supplies	11,000	11,000	11,00
4,116	3,874	4,500	Operating Supplies	4,500	4,500	4,50
1,476	1,332	2,500	Repair & Maintenance Supplies	2,500	2,500	2,50
85	562	1,460	Small Tools & Minor Equipment	1,460	1,460	1,46
3,458	-	1,000	Training	1,000	1,000	1,00
383	1,233	5,000	Conferences, Meetings & Travel	5,000	5,000	5,00
885	910	920	Memberships & Dues	930	930	93
62	230	500	Advertising	750	750	75
44,136	25,660	34,100	Professional Services	44,100	44,100	44.10
2,850	2,182	4,100	Communications	4,100	4,100	4,10
5,012	5,597	7,000	Repair & Maintenance Services	6,130	6,130	6,13
300	190	380	Licenses and Permits	380	380	38
-	-	-	Miscellaneous	-	-	
14,134	18,139	17,000	Technology Services	27,850	27,850	27,85
82,293	66,488	89,460	Total Materials and Services	109,700	109,700	109,70
			Capital Outlay:			
13,137	10,759	7,500	Machinery & Equipment	5,000	5,000	5,00
13,137	10,759	7,500	Total Capital Outlay	5,000	5,000	5,00
995,904	996,042	1,106,860	Total Expenditures	1,212,990	1,212,990	1,212,99

		PUBLIC WORKS FUND (301	1)		
ENGINEE	RING (37	· · · · · · · · · · · · · · · · · · ·	· /		
	、	Personnel Services (410 - 415)			
410 410	2020 2045	Straight Time - Regular Overtime		678,700 2,070	
410	2045	Extra Help		12,000	
410	2090	Extra Help - Overtime		52.000	
415 415	2220 2225	FICA FICA -Medicare		53,000	
415	2230	Insurance		188,940	
415 415	2235 2240	Retirement Contributions Workers' Compensation		151,650 11,930	
					1 009 200
		TOTAL PERSONNEL SERVICES	FTEs	9.4	1,098,290
		Materials and Services (510 - 685)			
510	3045	General Office Supplies		11,000	
	0010	Sub-total of Office Supplies		11,000	11,000
					11,000
515 515	3120 3180	Books / Periodicals Fuel, Oil, Lubricants		500 3,000	
515	3310	General Operating Supplies		1,000	
		Sub-total of Operating Supplies			4,500
525	3525	Motor Vehicle Repair Parts		2,500	,
		Sub-total of Repair & Maintenance Supplies		,	2,500
					2,000
530 530	3720 3730	Small Tools Steel Toe Boots		1,000 460	
000	0/00			-100	
		Sub-total of Small Tools & Minor Equipment			1,460
610	4115	Workshops		1,000	
		Sub-total of Training			1,000
615	4260	Travel, Conference and Meeting Expense		5,000	
		Sub-total of Travel, Conferences & Meetings			5,000
620	4390	Network Maintenance		15,750	
620	4395	Email Hosting		350	
620 620	4540 4541	Professional Services VOIP Cisco / Obsidian Support		25,000 3,000	
020	TUTT	Sub-total of Personnel Services		0,000	44 400
		Sub-lotal of Fersonnel Services			44,100
630 630	4830 4835	American Public Works Association		660 270	
030	4000	American Society of Civil Engineers		210	
		Sub-total of Memberships & Dues			930 Page 86-1

ENGINEERING (3700)

635 635	4920 4922	Cell Phones Conference Calls	3,600 500	
		Sub-total of Communications		4,100
640 640	5020 5022	Advertising - Legal Ads / Notice Advertising - Recruitment	500 250	
		Sub-total of Advertising		750
660 660 660	5660 5785 5805	Engineering Plan Plotter / Scanner (Leases) Motor Vehicles / Auto Body Shop Survey & Other Equipment	3,000 1,500 1,000	
		Sub-total of Repair & Maintenance Services		5,500
665	5860	Copier Lease (1/5 year lease - Engineering Portion)	630	
		Sub-total Rentals/Leasing		630
675	6010	Professional License Renewal	380	
		Sub-total of Miscellaneous		380
685 685 685 685 685	6205 6212 6245 6255 TBD	Computer Software GIS Consulting Computer Hardware Software Maintenance Agreement Radar Reader Sign Annual Fee	1,000 20,000 500 5,600 750	
		Sub-total Technology		27,850
		TOTAL MATERIALS & SERVICES		109,700
		Capital Outlay (740)		
740	6650	Machinery & Equipment Computers 2	5,000	
		Sub-total Machinery & Equipment		5,000
		TOTAL CAPITAL OUTLAY		5,000
		TOTAL ENGINEERING		1,212,990

Department: Shop and Yard # 3800

Basic Objectives

The Shop and Yard Department is responsible for providing support functions for all the Public Works Fund departments. It provides vehicle and equipment maintenance for all City departments. This department maintains and repairs a total of 285 pieces of automotive and mechanized equipment. It also provides for the procurement, warehousing, inventory and issue processes needed to support Public Works services.

City of Astoria, Oregon Budget Document PUBLIC WORKS FUND

Expenditures (by department) SHOP AND YARD # 3800

Historias				Budget for	Fiscal Year 7/1/19	- 6/30/20
<u>Historica</u> <u>Actual</u>	Data	Adopted Budget		Proposed by Budget	Approved by Budget	Adopted by Governing
FYE 6/30/17	FYE 6/30/18	FYE 6/30/19	Requirements	Officer	Committee	Body
			Personnel Services:			
198,381	229,195	251,010	Regular Salaries	259,570	259,570	259,570
51	234	1,800	Overtime	2,000	2,000	2,000
1,885	1,350	4,000	Extra Help	4,000	4,000	4,000
14,509	16,703	20,500	FICA Taxes	21,330	21,330	21,330
61,900	73,640	94,810	Insurance	98,850	98,850	98,850
27,847	39,256	49,600	Retirement Contributions	63,000	63,000	63,000
12,214	10,555	11,820	Workers' Compensation	11,440	11,440	11,440
316,787	370,933	433,540	Total Personnel Services	460,190	460,190	460,190
3.0	4.2	4.7	FTEs	4.7	4.7	4.7
			Materials and Services:			
1,450	1,854	2,100	Office Supplies	2,100	2,100	2,100
3,647	2,779	4,900	Small Tools & Minor Equipment	5,300	5,300	5,300
12,509	12,634	15,300	Operating Supplies	15,500	15,500	15,500
19,119	11,621	22,300	Repair & Maintenance Supplies	24,500	24,500	24,500
2,758	1,271	4,100	Training	8,000	8,000	8,000
350	325	500	Printing & Binding	500	500	500
19,538	17,581	24,130	Professional Services	25,710	25,710	25,710
4,124	4,567	6,000	Communications	7,500	7,500	7,500
19,490	19,649	21,000	Public Utility Services	20,900	20,900	20,900
12,865	11,867	15,400	Repair & Maintenance Services	18,500	18,500	18,500
	-	1,000	Rentals	1,000	1,000	1,000
4,135	410	1,000	Miscellaneous	1,000	1,000	1,000
10,079	5,042	9,380	Technology Services	10,000	10,000	10,000
110,064	89,600	127,110	Total Materials and Services	140,510	140,510	140,510
			Capital Outlay:			
3,641	1,499	7,500	Machinery & Equipment	13,400	13,400	13,400
3,641	1,499	7,500	Total Capital Outlay	13,400	13,400	13,400
430,492	462,032	568,150	Total Expenditures	614,100	614,100	614,100

		PUBLIC WORKS FUND (30	1)		
<u>Shop an</u>	<u>D YARD</u>	(3800)			
		Personnel Services (410 - 415)			
410 410 415 415 415 415 415	2020 2045 2085 2220 2230 2235 2240	Straight Time - Regular Overtime Extra Help FICA Insurance Retirement Contributions Workers' Compensation		259,570 2,000 4,000 21,330 98,850 63,000 11,440	
		TOTAL PERSONNEL SERVICES	FTEs	4.7	460,190
		Materials and Services (510 - 685)			
510 510 510	3030 3040 3045	Paper Printer, Cartridges and Supplies General Office Supplies		500 1,100 500	
		Sub-total of Office Supplies			2,10
515 515 515 515 515 515 515	3120 3125 3140 3180 3265 3310	Books & periodicals Clothing, Uniforms, Boots, Gloves First Aid Supplies Fuel, Oil, Lubricants Custodial Supplies General Operating Supplies		300 2,300 800 8,500 1,800 1,800	
		Sub-total of Operating Supplies			15,50
525 525 525 525 525 525 525 525	3520 3525 3530 3540 3550 3585 3640	Building Materials / Supplies Motor Vehicle Repair Parts Tires Paint & Paint Supplies Electrical Supplies Safety Supplies Other Repair & Maintenance Supplies		4,000 3,500 2,000 1,000 6,000 1,000 7,000	
		Sub-total of Repair & Maintenance Supplies			24,50
530 530	3720 3722	Small Tools Mechanics Contractual Tool Allowance		2,900 2,400	
		Sub-total of Small Tools			5,30
610 610	4085 4115	Travel Expense - Training Workshops		3,500 4,500	
		Sub-total of Training			8,00
620 620 620 620 620 620 620 620	4390 4395 4400 4432 4510 4515 4539 4540	Network Maintenance Email Hosting Internet connectivity Background Checks Drug / Alcohol Testing CDL Physicals VOIP Cisco/Obsidian Support General - Professional Services		$16,360 \\ 350 \\ 250 \\ 500 \\ 500 \\ 3,000 \\ 4,500$	
	ED	Sub-total of Professional Services FYE 6/30/20			25,71 Page 88-

SHOP AND YARD (3800) 635 4920 Cell Phones 4,000 635 4930 Telephone-Century Link 3,400 635 4975 Postage 100 650 5145 General Printing and Binding 500 650 5145 General Printing and Binding 500 655 5304 Electricity - 533 51st - Old Shop 1,700 656 5473 Natural Gas - PW Shops 4,200 657 5520 Sanitation - PW Shops 4,000 660 5745 Janitorial Services 20,900 660 5745 Janitorial Services Agreement 10,000 660 5745 Janitorial Services Agreement 10,000 660 5745 Janitorial Services Agreement 10,000 665 5865 Rentals - Equipment 1,000 665 5865 Rentals - Equipment 1,000 675 6015 Fuel Tank Insurance 2014-2015 100 675 6020 Permits (Tank Assess			PUBLIC WORKS FUND (301)		
635 4930 Telephone-Century Link 3.400 635 4975 Postage 100 Sub-total of Communications 7,500 650 5145 General Printing and Binding 500 655 5304 Electricity - 535 31st - Old Shop 1,700 655 5304 Electricity - 535 30th - Main PW 11,000 656 5473 Natural Gas - PW Shops 4,200 657 6520 Sanitation - PW Shops 4,000 660 5725 Equipment Other Than Vehicles 2,000 660 5725 General Repair and Maintenance Services 6,000 660 5725 General Repair and Maintenance Services 18,500 665 5865 Rentals - Equipment 1,000 575 Motor Vehicles / Auto Body Shop 500 665 5865 Rentals - Equipment 1,000 575 6010 License Renewal - Certifications and CDL 200 675 6015 Fuel Tank Insurance 2014-2015 100 675	SHOP AN	D YARD	(3800)		
635 4930 Telephone-Century Link 3.400 635 4975 Postage 100 Sub-total of Communications 7,500 650 5145 General Printing and Binding 500 655 5304 Electricity - 535 31st - Old Shop 1,700 655 5304 Electricity - 535 30th - Main PW 11,000 656 5473 Natural Gas - PW Shops 4,200 657 6520 Sanitation - PW Shops 4,000 660 5725 Equipment Other Than Vehicles 2,000 660 5725 General Repair and Maintenance Services 6,000 660 5725 General Repair and Maintenance Services 18,500 665 5865 Rentals - Equipment 1,000 575 Motor Vehicles / Auto Body Shop 500 665 5865 Rentals - Equipment 1,000 575 6010 License Renewal - Certifications and CDL 200 675 6015 Fuel Tank Insurance 2014-2015 100 675					
635 4975 Postage 100 Sub-total of Communications 7,500 650 5145 General Printing and Binding 500 655 5304 Electricity - 535 31st - Old Shop 1,700 656 5307 Electricity - 535 30t - Main PW 11,000 656 5473 Natural Gas - PW Shops 4,200 657 5520 Sanitation - PW Shops 4,000 660 5725 Equipment Other Than Vehicles 2,000 660 5725 Equipment Other Than Vehicles 2,000 660 5725 General Repair and Maintenance Services 6,000 660 5825 General Repair and Maintenance Services 10,000 665 5865 Rentals - Equipment 1,000 665 5865 Rentals - Equipment 1,000 675 6010 License Renewal - Certifications and CDL 200 675 6025 Computer Alardware Maintenance 550 575 Golds General - Miscellaneous 150					
Sub-lotal of Communications 7,500 650 5145 General Printing and Binding 500 655 5304 Electricity - 533 31st - Old Shop 1,700 655 5304 Electricity - 533 31st - Old Shop 1,000 656 5473 Natural Gas - PW Shops 4,000 657 5520 Sanitation - PW Shops 4,000 660 5725 Equipment Other Than Vehicles 2,000 660 5725 General Repair and Maintenance Services 2,000 660 5725 General Repair and Maintenance Services 6,000 660 5725 General Repair and Maintenance Services 6,000 660 5785 Motor Vehicles / Auto Body Shop 500 660 5825 General Repair and Maintenance Services 10,000 665 5865 Rentals - Equipment 1,000 575 6010 License Renewal - Certifications and CDL 200 675 6015 Fuel Tank Insurance 2014-2015 100 675 6035 General - Miscell			• •		
650 5145 General Printing and Binding 500 655 5304 Electricity - 533 31st - Old Shop 1,700 655 5307 Electricity - 533 31st - Old Shop 4,200 657 5520 Sanitation - PW Shops 4,000 660 5725 Equipment Other Than Vehicles 20,900 660 5725 Equipment Other Than Vehicles 2,000 660 5745 Janitorial Services Agreement 10,000 660 5725 Equipment Other Than Vehicles 2,000 660 5825 General Repair and Maintenance Services 6,000 500 Sub-total of Repair and Maintenance Services 18,500 675 6010 License Renewal - Certifications and CDL 200 675 6010 License Renewal - Certifications and CDL 200 675 6	035	4975	Postage	100	
Sub-total of Printing and Binding 500 655 5304 Electricity - 535 31st - Old Shop 1,700 655 5307 Electricity - 550 30th - Main PW 11,000 656 5473 Natural Gas - PW Shops 4,200 657 5520 Sanitation - PW Shops 4,200 660 57255 Equipment Other Than Vehicles 2,000 660 5745 Janitraila Services Agreement 10,000 660 5785 Motor Vehicles / Auto Body Shop 500 660 5785 Motor Vehicles / Auto Body Shop 500 665 5865 Rentals - Equipment 10,000 665 5865 Rentals - Equipment 1,000 675 6010 License Renewal - Certifications and CDL 200 675 6020 Permits (Tank Assessments) 150 675 6020 Permits (Tank Assessments) 150 675 6025 Computer Hardware Maintenance 500 685 6235 Computer Hardware Maintenance 500			Sub-total of Communications		7,500
655 5304 Electricity - 535 31st - Old Shop 1,700 655 5307 Electricity - 550 30th - Main PW 11,000 656 5473 Natural Gas - PW Shops 4,200 657 5520 Sanitation - PW Shops 4,000 Sub-total of Public Utility Services 20,900 660 5725 Equipment Other Than Vehicles 2,000 660 5725 Equipment Other Than Vehicles 2,000 660 5725 Equipment Other Than Vehicles 2,000 660 5725 General Repair and Maintenance Services 6,000 660 5825 General Repair and Maintenance Services 18,500 665 5865 Rentals - Equipment 1,000 Sub-total of Rentals 1,000 100 675 6015 Fuel Tank Insurace 2014-2015 100 675 6020 Permits (Tank Assessments) 150 675 6035 General - Miscellaneous 550 Sub-total of Miscellaneous 1,000 685 6245 Computer Ha	650	5145	General Printing and Binding	500	
655 5307 Electricity - 550 30th - Main PŴ 11,000 656 5473 Natural Gas - PW Shops 4,200 657 5520 Sanitation - PW Shops 4,000 660 5725 Equipment Other Than Vehicles 2,000 660 5725 Equipment Other Than Vehicles 2,000 660 5745 Janitorial Services Agreement 10,000 660 5745 Janitorial Services Agreement 10,000 660 5825 General Repair and Maintenance Services 6,000 Sub-total of Repair and Maintenance Services 18,500 665 5865 Rentals - Equipment 1,000 675 6010 License Renewal - Certifications and CDL 200 675 6015 Fuel Tank Insurance 2014-2015 100 675 6035 General - Miscellaneous 550 576 Sub-total of Miscellaneous 550 585 Computer Hardware Maintenance 500 685 6245 Computer Hardware Maintenance 5,000 <td< td=""><td></td><td></td><td>Sub-total of Printing and Binding</td><td></td><td>500</td></td<>			Sub-total of Printing and Binding		500
655 5307 Electricity - 550 30th - Main PŴ 11,000 656 5473 Natural Gas - PW Shops 4,200 657 5520 Sanitation - PW Shops 4,000 660 5725 Equipment Other Than Vehicles 2,000 660 5725 Equipment Other Than Vehicles 2,000 660 5745 Janitorial Services Agreement 10,000 660 5745 Janitorial Services Agreement 10,000 660 5825 General Repair and Maintenance Services 6,000 Sub-total of Repair and Maintenance Services 18,500 665 5865 Rentals - Equipment 1,000 675 6010 License Renewal - Certifications and CDL 200 675 6015 Fuel Tank Insurance 2014-2015 100 675 6035 General - Miscellaneous 550 576 Sub-total of Miscellaneous 550 585 Computer Hardware Maintenance 500 685 6245 Computer Hardware Maintenance 5,000 <td< td=""><td>655</td><td>5304</td><td>Electricity - 535 31st - Old Shop</td><td>1.700</td><td></td></td<>	655	5304	Electricity - 535 31st - Old Shop	1.700	
656 5473 Natural Gas - PW Shops 4,200 657 5520 Sanitation - PW Shops 4,000 Sub-total of Public Utility Services 20,900 660 5725 Equipment Other Than Vehicles 2,000 660 5725 Equipment Other Than Vehicles 2,000 660 5745 Motor Vehicles / Auto Body Shop 500 660 5785 Motor Vehicles / Auto Body Shop 500 660 5785 Motor Vehicles / Auto Body Shop 500 660 5785 Rental Services Agreement 1,000 665 5865 Rentals - Equipment 1,000 665 5865 Rentals - Equipment 1,000 675 6010 License Renewal - Certifications and CDL 200 675 6010 License Renewal - Certifications and CDL 200 675 6010 License Renewal - Certifications and CDL 200 675 6035 General - Miscellaneous 150 675 6035 General - Miscellaneous 1,000				,	
Sub-total of Public Utility Services 20,900 660 5725 Equipment Other Than Vehicles 2,000 660 5745 Janitorial Services Agreement 10,000 660 5785 Motor Vehicles / Auto Body Shop 500 660 5785 General Repair and Maintenance Services 6,000 665 5865 Rentals - Equipment 1,000 665 5865 Rentals - Equipment 1,000 675 6010 License Renewal - Certifications and CDL 200 675 6010 License Renewal - Certifications and CDL 200 675 6010 Fuel Tank Insurance 2014-2015 100 675 6035 General - Miscellaneous 150 675 6035 General - Miscellaneous 1,000 685 6205 Computer Software 500 685 6235 Computer Hardware Maintenance 500 685 6255 Software Maintenance Agreement 4,000 740 6650 Gutters Lower Shop	656	5473		4,200	
660 5725 Equipment Other Than Vehicles 2,000 660 5745 Janitorial Services Agreement 10,000 660 5785 Motor Vehicles / Auto Body Shop 500 660 5825 General Repair and Maintenance Services 6,000 660 5825 General Repair and Maintenance Services 6,000 665 5865 Rentals - Equipment 1,000 665 5865 Rentals - Equipment 1,000 675 6010 License Renewal - Certifications and CDL 200 675 6010 License Renewal - Certifications and CDL 200 675 6010 License Renewal - Certifications and CDL 200 675 6010 License Renewal - Certifications and CDL 200 675 6035 General - Miscellaneous 150 675 6035 General - Miscellaneous 1,000 685 6205 Computer Mardware 500 685 6255 Software Maintenance Agreement 4,000 Sub-total of Technology Services<	657	5520	Sanitation - PW Shops	4,000	
660 5745 Janitorial Services Agreement 10,000 660 5785 Motor Vehicles / Auto Body Shop 500 660 5825 General Repair and Maintenance Services 6,000 660 5825 General Repair and Maintenance Services 6,000 665 5865 Rentals - Equipment 1,000 665 5865 Rentals - Certifications and CDL 200 675 6010 License Renewal - Certifications and CDL 200 675 6010 License Renewal - Certifications and CDL 200 675 6010 Eicense Renewal - Certifications and CDL 200 675 6015 Fuel Tank Insurance 2014-2015 100 675 6020 Permits (Tank Assessments) 150 675 6035 General - Miscellaneous 500 5865 Computer Software 500 685 6245 Computer Hardware 500 685 6255 Software Maintenance Agreement 4,000 580 Sub-total of Technology Services			Sub-total of Public Utility Services		20,900
660 5745 Janitorial Services Agreement 10,000 660 5785 Motor Vehicles / Auto Body Shop 500 660 5825 General Repair and Maintenance Services 6,000 660 5825 General Repair and Maintenance Services 6,000 665 5865 Rentals - Equipment 1,000 665 5865 Rentals - Certifications and CDL 200 675 6010 License Renewal - Certifications and CDL 200 675 6010 License Renewal - Certifications and CDL 200 675 6010 Eicense Renewal - Certifications and CDL 200 675 6015 Fuel Tank Insurance 2014-2015 100 675 6020 Permits (Tank Assessments) 150 675 6035 General - Miscellaneous 500 5865 Computer Software 500 685 6245 Computer Hardware 500 685 6255 Software Maintenance Agreement 4,000 580 Sub-total of Technology Services	660	5725	Equipment Other Than Vehicles	2 000	
660 5785 Motor Vehicles / Auto Body Shop 500 660 5825 General Repair and Maintenance Services 6,000 Sub-total of Repair and Maintenance Services 18,500 665 5865 Rentals - Equipment 1,000 575 6010 License Renewal - Certifications and CDL 200 675 6010 License Renewal - Certifications and CDL 200 675 6010 Fuel Tank Insurance 2014-2015 100 675 6020 Permits (Tank Assessments) 150 675 6035 General - Miscellaneous 550 Sub-total of Miscellaneous 500 1,000 685 6205 Computer Software 500 685 6255 Software Maintenance 500 685 6255 Software Maintenance Agreement 4,000 580 5255 Software Maintenance Agreement 4,000 580 5255 Software Software 5,000 685 6255 Software Software 3,200 740 <td></td> <td></td> <td></td> <td></td> <td></td>					
Sub-total of Repair and Maintenance Services 18,500 665 5865 Rentals - Equipment 1,000 Sub-total of Rentals 1,000 1,000 675 6010 License Renewal - Certifications and CDL 200 675 6010 Fuel Tank Insurance 2014-2015 100 675 6020 Permits (Tank Assessments) 150 675 6035 General - Miscellaneous 550 Sub-total of Miscellaneous 500 500 685 6205 Computer Software 500 685 6255 Software Maintenance 500 685 6255 Software Maintenance Agreement 4,000 885 6255 Software Maintenance Agreement 4,000 740 6650 Gutters Lower Shop Shop Garage Doors 3,200 1740 6650 Gutters Lower Shop Shop Garage Doors 3,200 1740 Fotal CAPITAL OUTLAY 13,400					
665 5865 Rentals - Equipment 1,000 Sub-total of Rentals 1,000 675 6010 License Renewal - Certifications and CDL 200 675 6010 Fuel Tank Insurance 2014-2015 100 675 6020 Permits (Tank Assessments) 150 675 6035 General - Miscellaneous 550 Sub-total of Miscellaneous 500 500 685 6235 Computer Software 500 685 6245 Computer Hardware Maintenance 500 685 6255 Software Maintenance Agreement 4,000 685 6255 Software Maintenance Agreement 4,000 740 6650 Gutters Lower Shop 3,200 1nventory Racks 4,500 3,200 1nventory Racks 4,500 3,200	660	5825	General Repair and Maintenance Services	6,000	
Sub-total of Rentals 1,000 675 6010 License Renewal - Certifications and CDL 200 675 6015 Fuel Tank Insurance 2014-2015 100 675 6020 Permits (Tank Assessments) 150 675 6035 General - Miscellaneous 550 675 6035 General - Miscellaneous 1,000 685 6205 Computer Software 500 685 6235 Computer Hardware Maintenance 500 685 6245 Computer Hardware 5,000 685 6255 Software Maintenance Agreement 4,000 500 Sub-total of Technology Services 10,000 Capital Outlay (730 - 740) 740 6650 Gutters Lower Shop 3,200 Inventory Racks 4,500 3,200 TOTAL CAPITAL OUTLAY			Sub-total of Repair and Maintenance Services		18,500
675 6010 License Renewal - Certifications and CDL 200 675 6015 Fuel Tank Insurance 2014-2015 100 675 6020 Permits (Tank Assessments) 150 675 6035 General - Miscellaneous 550 675 6035 General - Miscellaneous 500 685 6205 Computer Software 500 685 6235 Computer Hardware Maintenance 500 685 6245 Computer Hardware Maintenance Agreement 4,000 685 6255 Software Maintenance Agreement 4,000 Capital Outlay (730 - 740) 740 6650 Gutters Lower Shop Shop Garage Doors Inventory Racks 4,000 TOTAL CAPITAL OUTLAY 13,400	665	5865	Rentals - Equipment	1,000	
675 6015 Fuel Tank Insurance 2014-2015 100 675 6020 Permits (Tank Assessments) 150 675 6035 General - Miscellaneous 550 Sub-total of Miscellaneous 500 1,000 685 6205 Computer Software 500 685 6235 Computer Hardware Maintenance 500 685 6245 Computer Hardware 5,000 685 6255 Software Maintenance Agreement 4,000 Sub-total of Technology Services 10,000 140,510 Capital Outlay (730 - 740) 740 6650 Gutters Lower Shop 3,200 Inventory Racks 4,500 3,200 Inventory Racks 4,500 3,200			Sub-total of Rentals		1,000
675 6015 Fuel Tank Insurance 2014-2015 100 675 6020 Permits (Tank Assessments) 150 675 6035 General - Miscellaneous 550 Sub-total of Miscellaneous 500 1,000 685 6205 Computer Software 500 685 6235 Computer Hardware Maintenance 500 685 6245 Computer Hardware 5,000 685 6255 Software Maintenance Agreement 4,000 Sub-total of Technology Services 10,000 140,510 Capital Outlay (730 - 740) 740 6650 Gutters Lower Shop 3,200 Inventory Racks 4,500 3,200 Inventory Racks 4,500 3,200	675	6010	License Renewal - Certifications and CDL	200	
6756035General - Miscellaneous550Sub-total of Miscellaneous1,0006856205Computer Software5006856235Computer Hardware Maintenance5006856255Computer Hardware Maintenance Agreement4,0006856255Software Maintenance Agreement4,000Capital Outlay (730 - 740)7406650Gutters Lower Shop Shop Garage Doors Inventory Racks4,000TOTAL CAPITAL OUTLAYTOTAL CAPITAL OUTLAY13,400					
Sub-total of Miscellaneous1,0006856205Computer Software Computer Hardware Maintenance500 5006856245Computer Hardware Maintenance Software Maintenance Agreement5,0006856255Software Maintenance Agreement4,000TOTAL MATERIALS & SERVICES10,000Capital Outlay (730 - 740)7406650Gutters Lower Shop Shop Garage Doors Inventory Racks4,000 3,200 			Permits (Tank Assessments)	150	
6856205Computer Software5006856235Computer Hardware Maintenance5006856245Computer Hardware5,0006856255Software Maintenance Agreement4,000Sub-total of Technology Services10,000Capital Outlay (730 - 740)7406650Gutters Lower Shop Shop Garage Doors Inventory Racks4,0003,200 4,500TOTAL CAPITAL OUTLAY13,400	675	6035	General - Miscellaneous	550	
685 6856235 6245Computer Hardware Maintenance Computer Hardware Software Maintenance Agreement500 5,0006856255Software Maintenance Agreement4,000Sub-total of Technology Services10,000TOTAL MATERIALS & SERVICES7406650Gutters Lower Shop Shop Garage Doors Inventory Racks4,000 3,200 4,500TOTAL CAPITAL OUTLAY74013,400			Sub-total of Miscellaneous		1,000
685 6856235 6245Computer Hardware Maintenance Computer Hardware Software Maintenance Agreement500 5,0006856255Software Maintenance Agreement4,000Sub-total of Technology Services10,000TOTAL MATERIALS & SERVICES7406650Gutters Lower Shop Shop Garage Doors Inventory Racks4,000 3,200 4,500TOTAL CAPITAL OUTLAY74013,400	685	6205	Computer Software	500	
685 6856245 6255Computer Hardware Software Maintenance Agreement5,000 4,000Sub-total of Technology Services10,000TOTAL MATERIALS & SERVICES140,510Capital Outlay (730 - 740)7406650Gutters Lower Shop Shop Garage Doors Inventory Racks4,000 3,200 4,500TOTAL CAPITAL OUTLAY13,400					
6856255Software Maintenance Agreement4,000Sub-total of Technology Services10,000TOTAL MATERIALS & SERVICES140,5107406650Gutters Lower Shop Shop Garage Doors Inventory Racks4,000 3,200 4,500TOTAL CAPITAL OUTLAY13,400					
TOTAL MATERIALS & SERVICES 140,510 740 6650 Gutters Lower Shop 4,000 Shop Garage Doors 3,200 3,200 Inventory Racks 4,500 13,400			1		
Capital Outlay (730 - 740)7406650Gutters Lower Shop4,000Shop Garage Doors3,200Inventory Racks4,500TOTAL CAPITAL OUTLAY13,400			Sub-total of Technology Services		10,000
Capital Outlay (730 - 740)7406650Gutters Lower Shop4,000Shop Garage Doors3,200Inventory Racks4,500TOTAL CAPITAL OUTLAY13,400			TOTAL MATERIALS & SERVICES		140 510
7406650Gutters Lower Shop Shop Garage Doors Inventory Racks4,000 3,200 4,500TOTAL CAPITAL OUTLAY13,400					140,010
Shop Garage Doors3,200Inventory Racks4,500TOTAL CAPITAL OUTLAY13,400			<u>Capital Outlay</u> (730 - 740)		
Inventory Racks 4,500 TOTAL CAPITAL OUTLAY 13,400	740	6650	Gutters Lower Shop	4,000	
TOTAL CAPITAL OUTLAY 13,400					
			Inventory Racks	4,500	
TOTAL SHOP & YARD 614,100			TOTAL CAPITAL OUTLAY		13,400
			TOTAL SHOP & YARD		614,100

Department: Streets # 3900

Basic Objectives

The Street Department is responsible for the operations, maintenance, repair and improvement of City roads, streets, street ends, bridges and trails. The provision of street signs, signals, street patching, sanding/deicing, and brush cutting along rights-of way are also provided through this Department.

City of Astoria, Oregon Budget Document PUBLIC WORKS FUND

Expenditures (by department) STREETS # 3900

7/4/40

1 1/

				Budget for	Fiscal Year 7/1/19	- 6/30/20
Historica	II Data			Proposed by	Approved by	Adopted by
Actual	Data	Adopted Budget		Budget	Budget	Governing
FYE 6/30/17	FYE 6/30/18	FYE 6/30/19	Requirements	Officer	Committee	Body
112 0/30/17	112 0/30/10	112 0/30/13	Requirements	Onicer	Committee	Douy
			Personnel Services:			
119,772	124,254	167,340	Regular Salaries	173,040	173,040	173,040
2,364	324	2,000	Overtime	2,000	2,000	2,000
5,316	8,410	13,000	Extra Help	12,000	12,000	12,000
9,714	9,844	13,670	FICA Taxes	14,220	14,220	14,220
50,257	45,733	63,210	Insurance	65,900	65,900	65,900
20,283	23,476	33,070	Retirement Contributions	42,000	42,000	42,000
8,085	7,068	7,880	Workers' Compensation	7,630	7,630	7,630
215,791	219,109	300,170	Total Personnel Services	316.790	316,790	316,790
2.3	2.5	3.2	FTEs	3.2	3.2	3.2
			Materials and Services:			
276	379	1.000	Small Tools & Minor Equipment	1,000	1.000	1.000
9,105	7,536	11,800	Operating Supplies	11,800	11,800	11,800
63,278	58,590	81,000	Repair & Maintenance Supplies	89,000	89,000	89,000
10	50,590	300	Training	300	300	300
5,067	- 810	8,300	Professional Services	9,800	9,800	9,800
148,250	147,607	152,150	Public Utility Services	9,800 152,150	9,800 152,150	9,800 152,150
28,962	25,175	55,500	Repair & Maintenance Services	50,000	50,000	50,000
20,902	25,175	,	Rentals	,	,	,
-	122	4,000 1,200		4,000 1,200	4,000 1,200	4,000 1,200
<u> </u>	122	1,200	Miscellaneous	1,200	1,200	1,200
254,948	240,219	315,250	Total Materials and Services	319,250	319,250	319,250
			Capital Outlay:			
<u> </u>	-	1,500	Machinery & Equipment	3,700	3,700	3,700
-	-	-	Total Capital Outlay	-	-	-
470,739	459,328	616,920	Total Expenditures	639,740	639,740	639,740

		PUBLIC WORKS FUND (301)		
<u>STREETS</u>	(3900)				
		Personnel Services (410 - 415)			
410 410 415 415 415 415 415	2020 2045 2085 2220 2230 2235 2240	Straight Time - Regular Overtime Extra Help FICA Insurance Retirement Contributions Workers' Compensation		173,040 2,000 12,000 14,220 65,900 42,000 7,630	
		TOTAL PERSONNEL SERVICES	FTEs	3.2	316,790
		Materials and Services (515 - 675)	1123	5.2	
515 515 515 515 515	3120 3125 3180 3310	Books and Periodicals Clothing, Uniforms, Boots, Gloves Fuel, Oil, Lubricants General Operating Supplies		100 500 11,000 200	
		Sub-total of Operating Supplies			11,800
525 525 525 525 525 525 525 525 525 525	3525 3530 3540 3550 3578 3580 3585 3590 3593 3595 3640	Motor Vehicle Repair Parts Tires Paint and Paint Supplies Electrical Supplies Road Maintenance Materials Signs Safety Supplies Cold Patch De-Icer Rock Other Repair and Maintenance Supplies		$\begin{array}{c} 17,000\\ 4,000\\ 27,000\\ 5,000\\ 5,000\\ 13,000\\ 2,500\\ 3,000\\ 3,500\\ 3,000\\ 6,000\end{array}$	
		Sub-total of Repair and Maintenance Supplies			89,000
530	3720	Small Tools		1,000	
		Sub-total of Small Tools			1,000
610 610	4085 4115	Travel Expense - Training Workshops		150 150	
		Sub-total of Training			300
620 620 620 620	4460 4510 4515 4540	Hazardous Tree Removal Drug / Alcohol Testing CDL Physicals General - Professional Services		3,000 150 150 6,500	
		Sub-total of Professional Services			9,800
655 657	5310 5541	Electricity - Street Lights Sanitation		152,000 150	
		Sub-total of Public Utility Services			152,150
ADOPTE	=D	FYE 6/30/20			Page 90-1

		PUBLIC WORKS FUND (301)		
STREETS	<u>6</u> (3900)			
660 660 660 660 660 660	5725 5785 5815 5820 5825 5826	Equipment Other Than Vehicles Motor Vehicles / Auto Body Shop Equipment with Operator Paving, Street Repair, Concrete General Repair and Maintenance Services Street Sweeping Disposal	1,500 5,000 2,500 18,000 15,000 8,000	
		Sub-total of Repair & Maintenance Services		50,000
665 665	5865 5875	Rentals - Equipment General - Rentals	1,500 2,500	
		Sub-total of Rentals		4,000
675 675 675	6005 6010 6035	Licenses and Permits License Renewal General - Miscellaneous	100 100 1,000	
		Sub-total of Miscellaneous		1,200
		TOTAL MATERIALS & SERVICES		319,250
740	6650	Capital Outlay (740) Machinery & Equipment Two Rotory Hammers and Bits Cut Off Saw	2,000 1,700	
			1,700	
		TOTAL CAPITAL OUTLAY		3,700
		TOTAL STREETS		639,740

Department: Sanitation # 5400

Basic Objectives

The Sanitation Department is responsible for maintenance and monitoring of the Landfill leachate and gas produced from the City's closed Landfill.

City of Astoria, Oregon Budget Document PUBLIC WORKS FUND

Expenditures (by department) SANITATION # 5400

-1.V.

7/4/40 0

Llisterios	Data			Budget for	Fiscal Year 7/1/19	- 6/30/20
<u>Historica</u> Actual		Adopted Budget		Proposed by Budget	Approved by Budget	Adopted by Governing
FYE 6/30/17	FYE 6/30/18	FYE 6/30/19	Requirements	Officer	Committee	Body
			Personnel Services:			
3,488	1,968	27,890	Regular Salaries	28,840	28,840	28,840
134	348	500	Extra Help	500	500	500
273	174	2,280	FICA Taxes	2,370	2,370	2,370
1,085	730	10,530	Insurance	10,980	10,980	10,980
490	318	5,510	Retirement Contributions	7,000	7,000	7,000
1,345	1,179	1,310	Worker Compensation	1,270	1,270	1,270
6,815	4,717	48,020	Total Personnel Services	50,960	50,960	50,960
0.1	0.1	0.5	FTEs	0.5	0.5	0.5
			Materials and Services:			
-	259	450	Operating Supplies	450	450	450
370	6	4,500	Repair & Maintenance Supplies	3,500	3,500	3,500
210	210	210	Memberships & Dues	210	210	210
-	-	50	Advertising	50	50	50
17,597	25,397	28,300	Professional Services	26,000	26,000	26,000
214	214	350	Public Utility Services	350	350	350
-	-	3,050	Repair & Maintenance Services	3,050	3,050	3,050
-	-	1,000	Rentals	1,000	1,000	1,000
1,152	150	1,150	Miscellaneous	1,150	1,150	1,150
19,543	26,236	39,060	Total Materials and Services	35,760	35,760	35,760
			Capital Outlay			
-	-		Machinery and Equipment	<u> </u>		<u> </u>
-	-	-	Total Capital Outlay	-	-	-
26,358	30,953	87,080	Total Expenditures	86,720	86,720	86,720

PUBLIC WORKS FUND (301)					
SANITAT	<u>ON</u> (5400))			
		<u>Personnel Services</u> (410 - 415)			
410 410 415 415 415 415 415	2020 2085 2220 2230 2235 2240	Straight Time - Regular Extra Help FICA Insurance Retirement Contributions Workers' Compensation		28,840 500 2,370 10,980 7,000 1,270	
		TOTAL PERSONNEL SERVICES	FTEs	0.5	50,960
		Materials and Services (515 - 675)			
515 515	3275 3310	Laboratory Supplies General Operating Supplies		150 300	
		Sub-total of Operating Supplies			450
525 525 525	3525 3610 3640	Motor Vehicle Repair Parts Drainage Ditch Supplies Other Repair and Maintenance Supplies		1,000 1,000 1,500	
		Sub-total of Repair and Maintenance Supplies			3,500
620 620	4520 4540	Lab Testing Professional Services-General		5,000 21,000	
		Sub-total of Professional Services			26,000
630	4850	Association of Oregon Recyclers		210	
		Sub-total of Membership's and Dues			210
640	5030	Advertising - Public Notices		50	
		Sub-total of Advertising			50
655 657	5367 5538	Electricity - Transfer Station Sanitation - Downtown Litter Baskets		250 100	
		Sub-total of Public Utility Services			350
660 660 660	5725 5785 5815	Equipment Other Than Vehicles Motor Vehicles / Auto Body Shop Equipment with Operator		50 500 2,500	
		Sub-total of Repair & Maintenance Services			3,050
665	5865	Rentals - Equipment		1,000	
		Sub-total of Rentals			1,000

PUBLIC WORKS FUND (301)						
SANITAT	<u>ION</u> (5400	0)				
675 675	6020 6035	Permits General - Miscellaneous	150 1,000			
		Sub-total of Miscellaneous		1,150		
		TOTAL MATERIALS & SERVICES		35,760		
		<u>Capital Outlay</u> (730 - 740)				
740	6650	Machinery & Equipment	-			
		Sub-total Machinery & Equipment		-		
		TOTAL SANITATION		86,720		

Department: Sewer # 5600

Basic Objectives

This department operates, maintains and improves the City's sewer collection and treatment systems and sewage pumping stations. Staff maintains, repairs and monitors ten City sewage pumping stations. This department fulfills all Environmental Protection Agency and other Federal and State requirements for monitoring, testing, inspecting and reporting on wastewater collection and treatment.

City of Astoria, Oregon Budget Document PUBLIC WORKS FUND

Expenditures (by department) SEWER # 5600

Historica	I Data		Budget for	Fiscal Year 7/1/19	- 6/30/20	
Historical Data <u>Actual Data</u> FYE 6/30/17 FYE 6/30/18		Adopted Budget FYE 6/30/19	Requirements	Proposed by Budget Officer	Approved by Budget Committee	Adopted by Governing Body
			Personnel Services:			
320,049	310,006	334,680	Regular Salaries	346,090	346,090	346,09
6,622	1,524	4,000	Overtime	4,000	4,000	4,00
11,700	18.134	21,450	On Call	21,480	21,480	21.48
1,511	3,664	5,000	Extra Help	5,000	5,000	5,00
25,821	24,763	27,330	FICA Taxes	28,440	28,440	28,44
90,758	84.834	126.420	Insurance	131,790	131,790	131,79
47,842	54,546	66,140	Retirement Contributions	84,000	84,000	84,00
16,076	14,172	15,750	Workers' Compensation	15,250	15,250	15,25
520,379	511,643	600,770	Total Personnel Services	636,050	636,050	636.05
5.5	5.8	6.3	FTEs	6.3	6.3	6
			Materials and Services:			
979	576	1,150	Office Supplies	1.150	1.150	1.15
56,330	44,697	77,150	Operating Supplies	82,650	82,650	82,65
91,597	91,774	125,000	Repair & Maintenance Supplies	137,000	137,000	137,00
1,325	1.168	3,000	Small Tools & Minor Equipment	4,000	4,000	4.00
2,947	3,816	3,000	Training	4,000	4,000	4,00
		53,150	Professional Services	54,350	- /	- / -
25,122	21,713				54,350	54,35
677	760	700 5.000	Memberships & Dues Communications	800	800 4.500	80 4.50
2,915	1,276	-)		4,500)	,
211	1,101	1,500	Advertising	1,500	1,500	1,50
6,492	6,554	7,800	Printing & Binding	7,800	7,800	7,80
133,334	153,185	162,450	Public Utility Services	186,450	186,450	186,4
48,182	32,184	105,000	Repair & Maintenance Services	106,000	106,000	106,0
1,860	85	2,000	Rentals	2,000	2,000	2,00
8,069	8,721	8,500	Licenses and Permits	9,000	9,000	9,0
-	-	-	Credit Card Fees	23,100	23,100	23,10
1,457	770	4,500	Miscellaneous	3,000	3,000	3,00
6,842	9,631	18,600	Technology Services	20,600	20,600	20,60
388,339	378,011	587,600	Total Materials and Services	656,900	656,900	656,90
			Capital Outlay:			
12,173	4,500	16,000	Machinery & Equipment	17,100	17,100	17,10
12,173	4,500	16,000	Total Capital Outlay	17,100	17,100	17,10
			Transfers to Other Funds:			
-	-	3,100	Emergency Communications	3,100	3,100	3,10
-	-	629,310	Public Works Improvement Fund	629,310	629,310	629,31
151,600	165,840	165,840	General Fund	165,840	165,840	165,84
151,600	165,840	798,250	Total Transfer to Other Funds	798,250	798,250	798,25
1,072,491	1,059,994	2,002,620	Total Expenditures	2,108,300	2,108,300	2,108,30

PUBLIC WORKS FUND (301)					
<u>SEWER</u>	(5600)				
		<u>Personnel Services</u> (410 - 415)			
410 410 410 415 415 415 415 415	2020 2045 2047 2085 2220 2230 2235 2240	Straight Time - Regular Overtime On Call Extra Help FICA Insurance Retirement Contributions Workers' Compensation		346,090 4,000 21,480 5,000 28,440 131,790 84,000 15,250	
		TOTAL PERSONNEL SERVICES			636,050
			FTEs	6.3	
		Materials and Services (510 - 685)			
510 510 510	3030 3040 3045	Paper Printer, Cartridges and Supplies General Office Supplies		250 400 500	
		Sub-total of Office Supplies			1,150
515 515 515 515 515 515 515 515 515 515	3120 3125 3180 3265 3275 3280 3281 3282 3283 3310	Books & periodicals Clothing, Uniforms, Boots, Gloves Fuel, Oil, Lubricants Custodial Supplies Laboratory Supplies Chlorine Dechlorinating Chemical pH Adjustment Pro Biotic Scrubber General Operating Supplies		$\begin{array}{c} 200\\ 3,500\\ 14,000\\ 250\\ 5,600\\ 14,000\\ 27,000\\ 3,000\\ 13,000\\ 2,100\end{array}$	
		Sub-total of Operating Supplies			82,650
525 525 525 525 525 525 525 525 525 525	3520 3525 3530 3540 3550 3585 3590 3595 3600 3615 3640	Building Materials / Supplies Motor Vehicle Repair Parts Tires Paint & Paint Supplies Electrical Supplies Safety Supplies Cold Patch Rock Sewer Supplies Pump Station Repair Parts Other Repair and Maintenance Supplies		5,000 12,000 5,000 1,500 6,000 4,500 2,500 5,500 35,000 37,000 23,000	
		Sub-total of Repair and Maintenance Supplies			137,000
530	3720	Small Tools		4,000	
		Sub-total of Small Tools			4,000
610 610	4085 4115	Travel Expense - Training Workshops		6,000 7,000	
ADOP		Sub-total of Training FYE 6/30/20			13,000 Page 94-1

		PUBLIC WORKS FUND (301)		
<u>SEWER</u>	(5600)			
620 620 620 620 620 620	4400 4510 4515 4520 4525 4540	Internet Connectivity Drug / Alcohol Testing CDL Physicals Lab Testing Locate Requests General - Professional Services	3,400 500 700 9,500 250 40,000	
		Sub-total Professional Services		54,350
630	4855	Association of Clean Water Agencies	800	
		Sub-total of Memberships & Dues		800
635 635	4920 4975	Cell Phones Postage	2,000 2,500	
		Sub-total of Communications		4,500
640 640	5022 5030	Advertising - Recruitment Advertising - Public Notices	500 1,000	
		Sub-total of Advertising		1,500
650 650	5140 5145	Utility Bills, CCR, Meter Slips General Printing and Binding	7,500 300	
		Sub-total of Printing and Binding		7,800
655 655 655 655 655 655 655 655 655 655	5370 5373 5376 5379 5382 5385 5385 5388 5391 5394 5397 5529	Electricity - 4665 Birch #1 Electricity - 2165 Duane #3 Electricity - 175 W. Marine Dr. Electricity - 580 W. Marine Dr. Electricity - 1090 Olney #2 Electricity - 5555 Lagoon Rd/WW Electricity - 5250 Ash #2 Electricity - 5340 Alder #3 Electricity - 5324 52nd Alderbrook Electricity - 2700 Marine Drive Sanitation - Sewer/Dry Bed	50,000 16,000 6,000 7,000 3,000 90,000 1,100 500 300 550 12,000	
		Sub-total of Public Utility Services		186,450
660 660 660 660 660	5725 5785 5815 5820 5825	Equipment Other Than Vehicles Motor Vehicles / Auto Body Shop Equipment with Operator Paving, Street Repair, Concrete General Repair and Maintenance Services	30,000 4,000 12,000 16,000 44,000	
		Sub-total of Repair and Maintenance Services		106,000
665	5865	Rentals - Equipment	2,000	
		Sub-total of Rentals		2,000

		PUBLIC WORKS FUND (301)		
SEWER (5600)			
675 675	5925 6005	Credit Card Fees Licenses and Permits	23,100 8,500	
675 675	6010 6035	License Renewal General - Miscellaneous	500 3,000	
		Sub-total of Miscellaneous		35,100
685 685	6205 6207	Computer Software Non-Contract IT Services	4,000 2,000	
685 685	6245 6255	Computer Hardware Software Maintenance Agreement	6,600 8,000	
		Sub-total of Technology Services		20,600
		TOTAL MATERIALS & SERVICES		656,900
		<u>Capital Outlay</u> (730 - 740)		
740	6650	Machinery & Equipment		
		Confined Space Rescue//Training/Safety/ Equipment RTU PS#4 Primary/Secondary SCADA Gas Detector	7,000 4,500 4,500 1,100	
		Sub-total of Machinery & Equipment	,	17,100
		TOTAL CAPITAL OUTLAY		17,100
		Transfer to Other Funds (850)		
850 850 850	7555 7525 7557	General Fund Emergency Communications Fund Public Works Improvement Fund	165,840 3,100 629,310	
		Sub-total Transfers to Other Funds		798,250
		TOTAL SEWER		2,108,300



(This page intentionally left blank)

FUND: PUBLIC WORKS

Department: Stormwater # 7400

Basic Objectives

The Stormwater Department is responsible for the operation, inspection, maintenance, repairs and improvements of the stormwater system which includes catch basins, stormwater manholes, surface water runoff, culverts, and field inlets.

City of Astoria, Oregon Budget Document PUBLIC WORKS FUND

Expenditures (by department) STORMWATER # 7400

				Budget for Fi	scal Year 7/1/1	19 - 6/30/20
<u>Historica</u>	al Data			Proposed by	Approved by	Adopted by
Actual	Data	Adopted Budget		Budget	Budget	Governing
FYE 6/30/17	FYE 6/30/18	FYE 6/30/19	Requirements	Officer	Committee	Body
			Personnel Services:			
42,845	47,579	55,780	Regular Salaries	57,680	57,680	57,680
520	593	2,000	Overtime	2,000	2,000	2,000
1,813	4,383	5,000	Extra Help	9,000	9,000	9,000
3,420	3,975	4,560	FICA Taxes	4,740	4,740	4,740
17,648	18,732	21,070	Insurance	21,970	21,970	21,970
7,181	9,409	11,020	Retirement Contributions	14,000	14,000	14,000
2,694	2,358	2,630	Workers' Compensation	2,540	2,540	2,540
76,121	87,029	102,060	Total Personnel Services	111,930	111,930	111,930
1.0	1.0	1.1	FTEs	1.1	1.1	1.1
			Materials and Services:			
179	631	1,000	Small Tools & Minor Equipment	1,500	1,500	1,500
1,562	3,279	7,550	Operating Supplies	7,550	7,550	7,550
41,811	33,431	57,500	Repair & Maintenance Supplies	56,000	56,000	56,000
-	-	400	Training	3,400	3,400	3,400
-	142	5,300	Professional Services	5,300	5,300	5,300
6,642	7,874	7,500	Communications	8,000	8,000	8,000
3,537	3,358	4,000	Public Utility Services	4,000	4,000	4,000
19,768	12,293	34,000	Repair & Maintenance Services	34,000	34,000	34,000
1,000	12,200	1,000	Rentals	1,000	1,000	1,000
1,000	-	200	Licenses and Permits	200	200	200
135	120	500	Miscellaneous	500	500	500
74,634	61,128	118,950	Total Materials and Services	121,450	121,450	121,450
1,508	-	<u>-</u>	Capital Outlay:	23,500	23,500	23,500
,						
1,508	-	-	Total Capital Outlay	23,500	23,500	23,500
152,263	148,157	221,010	Total Expenditures	256,880	256,880	256,880

		PUBLIC WORKS FUND (301)		
STORMW	ATER (74	00)			
	•				
		<u>Personnel Services</u> (410 - 415)			
410	2020	Straight Time - Regular		57,680	
410 410	2045 2085	Overtime Extra Help		2,000 9,000	
415	2000	FICA		4,740	
415	2230	Insurance		21,970	
415	2235	Retirement Contributions		14,000	
415	2240	Workers' Compensation		2,540	
		TOTAL PERSONNEL SERVICES			111,930
			FTEs	1.1	
		Materials and Services (510 - 685)			
515	3120	Books & Periodicals		50	
515	3120	Clothing, Uniforms, Boots, Gloves		500	
515	3180	Fuel, Oil, Lubricants		6,500	
515	3310	General Operating Supplies		500	
		Sub-total of Operating Supplies			7,550
525	3520	Building Materials/Supplies		500	
525	3525	Motor Vehicle Repair Parts		10,000	
525	3530	Tires		1,000	
525 525	3550 3585	Electrical Supplies Safety Supplies		500 2,500	
525	3590	Cold Patch		1,000	
525	3595	Rock		2,500	
525	3605	Stormwater Maintenance Supplies		18,000	
525	3640	Other Repair and Maintenance Supplies		20,000	
		Sub-total of Repair and Maintenance Supplies			56,000
530	3720	Small Tools		1,500	
		Sub-total of Small Tools			1,500
610	4085	Travel Expense		1,000	
610	4115	Workshops		2,400	
		Sub-total of Training			3,400
620	4510	Drug / Alcohol Testing		150	
620	4515	CDL Physicals		150	
620	4540	General Professional Services		5,000	
		Sub-total Professional Services			5,300
635	4982	CSO AT&T Mobility		8,000	
		Sub-total of Communications			8,000

		PUBLIC WORKS FUND (301)		
STORMW	ATER (74	00)		
655	5397	Electricity - Denver Storage	4,000	
		Sub-total of Public Utility Services		4,000
660 660 660 660 660 660	5725 5785 5815 5820 5825 5826	Equipment Other Than Vehicles Motor Vehicles / Auto Body Shop Equipment with Operator Paving, Street Repair, Concrete General Repair & Maintenance Street Sweeping Disposal	4,500 1,500 3,000 5,000 10,000 10,000	
		Sub-total of Repair and Maintenance Services		34,000
665	5865	Rentals - Equipment	1,000	
		Sub-total of Rentals		1,000
675 675	6010 6035	License Renewal General - Miscellaneous	200 500	
		Sub-total of Miscellaneous		700
		TOTAL MATERIALS & SERVICES		121,450
		<u>Capital Outlay</u> (730 - 740)		
740	6650	Machinery & Equipment Confined Space Rescue/Training/Equipment/Safety Truck Mounted Fall Arrest CSO Verizion Modums and Related Equipment	7,000 7,500 9,000	
		Sub-total of Machinery & Equipment		23,500
		TOTAL CAPITAL OUTLAY		23,500
		TOTAL STORMWATER		256,880

FUND: PUBLIC WORKS

Department: Water # 8100

Basic Objectives

The Water Department provides safe, ample and quality supply of water to the citizens of Astoria and five outlying water Districts and Associations. This department oversees and protects the City's 3,700 acre Watershed. The Watershed is located about thirteen miles east of Astoria. Water is treated via a slow sand filter, piped to Astoria and held in short term storage at various points before entering the distribution system. This department operates, maintains, repairs and improves the City's water treatment and distribution system. It also administers the provision of water service; including starts, metering, servicing and testing.

City of Astoria, Oregon Budget Document PUBLIC WORKS FUND

Expenditures (by department) WATER # 8100

11.0				Budget for	Fiscal Year 7/1/19	- 6/30/20
<u>Historica</u>	<u>al Data</u>			Proposed by	Approved by	Adopted by
Actual	Data	Adopted Budget		Budget	Budget	Governing
FYE 6/30/17	FYE 6/30/18	FYE 6/30/19	Requirements	Officer	Committee	Body
112 0/30/17	112 0/30/10	112 0/30/13	Requirements	Onicer	Committee	Douy
			Personnel Services:			
532,074	517,136	557,800	Regular Salaries	576,800	576,800	576,80
7,092	7,473	13,500	Overtime	10,000	10,000	10,00
3,600	8,055	7,150	On Call	10,000	10,000	10,00
15,785	19,039	25,000	Extra Help	25,000	25,000	25,0
41,903	42,486	45,550	FICA Taxes	47,410	47,410	47,4
169,808	174,960	210,690	Insurance	219,650	219,650	219,6
84,024	103,711	110,240	Retirement Contributions	140,000	140,000	140,0
26,667	23,548	26,260	Workers' Compensation	25,420	25,420	25,4
880,953	896,408	996,190	Total Personnel Services	1,054,280	1.054.280	1,054,28
10.0	10.1	10.5	FTEs	10.5	10.5	1,004,20
			Materials and Services:			
857	752	1,350	Office Supplies	1,350	1,350	1,3
3,598	3,685	6,500	Small Tools & Minor Equipment	6,500	6,500	6,5
58,852	52,383	69,450	Operating Supplies	68,550	68,550	68,5
213,340	189,722	268,500	Repair & Maintenance Supplies	270,500	270,500	270,5
2,468	7,407	13,600	Training	14,000	14,000	14,0
2,270	2,555	2,600	Memberships & Dues	2,600	2,600	2,6
630	361	1,000	Advertising	1,000	1,000	1,0
10,178	83	13,000	Printing & Binding	13,000	13,000	13,0
3,478	1,892	10,000	Rentals	10,000	10,000	10,0
38,942	37,131	53,030	Professional Services	55,400	55,400	55,4
5,450	2,493	7,200	Communications	6,200	6,200	6,2
21,550	30,941	23,900	Public Utility Services	25,000	25,000	25,0
51,742	63,442	84,000	Repair & Maintenance Services	95,000	95,000	95,0
2,455	472	4,200	Licenses and Permits	4,000	4,000	4,0
-	-	-	Credit Card Fees	23,100	23,100	23,1
962	985	3,000	Miscellaneous	2,000	2,000	2,0
4,041	12,260	12,730	Technology Services	15,700	15,700	15,7
420,813	406,564	574,060	Total Materials and Services	613,900	613,900	613,9
			Capital Outlay:			
29,442	9,342	36,700	Machinery & Equipment	48,500	48,500	48,5
29,442	9,342	36,700	Total Capital Outlay	48,500	48,500	48,50
			Transfer to Other Funds:			
-	-	3,100	Emergency Communications	3,100	3,100	3,1
-	-	629,310	Public Works Improvement Fund	629,310	629,310	629,3
227,400	248,760	248,760	General Fund	248,760	248,760	248,7
227,400	248,760	881,170	Total Transfer to Other Funds	881,170	881,170	881,1
1,558,608	1,561,074	2,488,120	Total Expenditures	2,597,850	2,597,850	2,597,8

		PUBLIC WORKS FUND (30	1)		
WATER	(8100)				
		<u>Personnel Services</u> (410 - 415)			
410 410 410 410 415 415 415 415 415	2020 2045 2047 2085 2220 2230 2235 2240	Straight Time - Regular Overtime On Call Extra Help FICA Insurance Retirement Contributions Workers' Compensation		576,800 10,000 25,000 47,410 219,650 140,000 25,420	
		TOTAL PERSONNEL SERVICES	FTEs	10.5	1,054,280
		Materials and Services (510 - 685)	1123	10.0	
510 510 510 510 510 510	3020 3025 3030 3040 3045	Forms Stationery, Envelopes Paper Printer, Cartridges and Supplies General Office Supplies		100 50 400 500 300	
		Sub-total of Office Supplies			1,350
515 515 515 515 515 515 515 515 515	3120 3125 3180 3265 3270 3275 3280 3285 3310	Books & Periodicals Clothing, Uniforms, Boots, Gloves Fuel, Oil, Lubricants Custodial Supplies Chemicals Laboratory Supplies Chlorine Fluoride General Operating Supplies		$\begin{array}{r} 300 \\ 4,000 \\ 34,000 \\ 250 \\ 6,000 \\ 8,000 \\ 7,500 \\ 7,000 \\ 1,500 \end{array}$	
		Sub-total of Operating Supplies			68,550
525 525 525 525 525 525 525 525 525 525	3520 3525 3530 3540 3550 3585 3590 3595 3605 3640	Building Materials / Supplies Motor Vehicle Repair Parts Tires Paint & Paint Supplies Electrical Supplies Safety Supplies Cold Patch Rock Water Maintenance Supplies Other Repair and Maintenance Supplies		$\begin{array}{c} 23,000\\ 20,000\\ 5,000\\ 2,500\\ 15,000\\ 4,500\\ 2,500\\ 18,000\\ 150,000\\ 30,000\end{array}$	
		Sub-total of Repair & Maintenance Supplies			270,500
530	3720	Small Tools		6,500	
		Sub-total Small Tools			6,500

WATER (8100) 610 4085 Travel Expense - Training 610 4115 Workshops Sub-total of Training 620 4510 Drug / Alcohol Testing	6,000 8,000 450 700 8,000 250 30,000	14,000
6104085Travel Expense - Training6104115WorkshopsSub-total of Training6204510Drug / Alcohol Testing	8,000 450 700 8,000 250 30,000	14,000
620 4510 Drug / Alcohol Testing	700 8,000 250 30,000	14,000
0 0	700 8,000 250 30,000	
6204515CDL Physicals6204520Lab Testing6204525Locate Requests6204535Water Meter Reading / Green Card6204540General - Professional Services	16,000	
Sub-Total of Professional Services		55,400
6304865Association of State Dam Safety Officials6304870American Waterworks Association6304875OCCIRS - Cross Connections	2,050 350 200	
Sub-Total of Memberships & Dues		2,600
6354920Cell Phones6354930Telephone - Qwest6354975Postage	2,000 700 3,500	
Sub-total of Communications		6,200
640 5030 Advertising - Public Notices	1,000	
Sub-total of Advertising		1,000
6505140Utility Bills, CCR, Meter Slips6505145General Printing and Binding	12,000 1,000	
Sub-total of Printing & Binding		13,000
6555400Electricity - 6th and Lexington6555403Electricity - RR2 Box 8126555406Electricity - Watershed Equipment6555409Electricity - Pipeline Res #36555412Electricity - Niagara Pump Station6555415Electricity - 1499 Madison6555424Electricity - 1597 James St.6555427Electricity - Skyline Pump House6555430Electricity - Bear Creek Reservoir6555433Electricity - Headworks Rd	$\begin{array}{c} 1,000\\ 500\\ 2,400\\ 4,000\\ 1,000\\ 4,100\\ 3,200\\ 3,000\\ 5,000\\ 800\end{array}$	
Sub-total of Public Utility Services		25,000
6605725Equipment Other Than Vehicles6605785Motor Vehicles / Auto Body Shop6605815Equipment with Operator6605820Paving, Street Repair, Concrete6605825General Repair and Maintenance ServicesSub-total of Repair and Maintenance Services	7,000 6,000 12,000 35,000 35,000	95,000

		PUBLIC WORKS FUND (301)		
<u>WATER</u> ((8100)			
665 665	5865 5875	Equipment General Rentals	5,000 5,000	
		Sub-total of Rentals		10,000
675 675 675 675	5925 6005 6010 6035	Credit Card Fees Licenses and Permits License Renewal General - Miscellaneous	23,100 3,000 1,000 2,000	
		Sub-total of Miscellaneous		29,100
685 685 685 685	6205 6207 6245 6255	Computer Software Non-Contract IT Services Computer Hardware Software Maintenance Agreement	1,500 2,000 5,000 7,200	
		Sub-total of Technology Services		15,700
		TOTAL MATERIALS & SERVICES		613,900
		Capital Outlay		
740	6650	Machinery & Equipment Influent On-Line Turbidity Meter Confined Space Rescue/Training/Safety/Equipment Rosemont Chlorine pH Analyzer Primary/ Secondary SCADA LabTurbidity Meter Bear Creek Open Channel Meter Influent pH Meters Slow Sound Filter Water Quality Outbldg Move Remote Telemetry Unit Skyline Headworks Lab Lights Gas Dector with Docking Station	4,500 7,000 5,000 4,500 3,600 8,000 4,400 2,500 4,500 1,500 3,000	49.500
		TOTAL CAPITAL OUTLAY		48,500
850 850 850	7555 7525 7557	<u>Transfer to Other Funds</u> (850) General Fund Emergency Communications Fund (911 Subscription) Public Works Improvement Fund	248,760 3,100 629,310	
		Sub-total Transfers to Other Funds		881,170
		TOTAL WATER		2,597,850



(This page intentionally left blank)

FUND: CEMETERY # 325

Basic Objectives

The Cemetery related functions were consolidated in the Parks Operation Fund (# 158) as of FYE June 30, 2012, pursuant to City Council Resolution 12-07, adopted on June 4, 2012.

The remaining balance of the Cemetery Fund represents the corpus balance from the sale of the caretaker house, less capital improvement expenditures. The remainder is appropriated to provide for capital improvements at the cemetery.

Staffing

This budget provides for no staff positions. The Parks and Recreation Director provides oversight for the capital improvements funded by this budget. The Finance Department provides expenditure and fund balance oversight.

CEMETERY FUND # 325

Llistorias	Data			Budget for	Fiscal Year 7/1/	19 - 6/30/20
Historica Actual FYE 6/30/17		Adopted Budget FYE 6/30/19	Resources and Requirements	Proposed by Budget Officer	Approved by Budget Committee	Adopted by Governing Body
			Resources			
477,308 -	471,297	38,826	Beginning Fund Balance Miscellaneous	38,826	38,826 	38,826
477,308	471,297	38,826	Total Resources	38,826	38,826	38,826
			<u>Requirements</u>			
-	-	- 38,826	Capital Outlay Buildings Improvements Other than Buildings	- 38,826	- 38,826	38,826
-	-		Total Capital Outlay			
-	-	-	Contingency	-	-	
6,011	13,461	<u> </u>	Accrual Adjustments for: Depreciation	<u> </u>		
6,011	13,461	38,826	Total Expenditures	38,826	38,826	38,826
471,297	457,836		Ending Fund Balance			
477,308	471,297	38,826	Total Requirements	38,826	38,826	38,826

NOTE: Generally Accepted Accounting Principles (GAAP) require a business-type fund to maintain its budgetary fund balance on a full accrual basis. The fund balance for the June 30, 2017 and 2018 actual data includes cash, inventory, accounts receivable and fixed assets. Cash for the Cemetery Fund at June 30, 2017 and 2018 was \$ 38,826 and \$ 38,826.

2019 / 20 Budget Detail Information

		CEMETERY FUND (325 8500)		
		Capital Outlay (730)		
730	6500	Improvements Other Than Buildings	38,826	
		Total Capital Outlay		38,826
910	8020	Contingent Expenditures		-
950	8520	Ending Fund Balance		<u> </u>
		TOTAL CEMETERY FUND		38,826

FUND: 17TH STREET DOCK # 330

Basic Objectives

The Maritime Park Fund was renamed 17th Street Dock Fund with the adoption of Resolution No. 96-31, May 6, 1996. The 17th Street Dock Fund was established to receive payments for moorage at and provide maintenance for the 17th Street dock and other sources as appropriate for dock activities. This fund accounts for payments made by the U. S. Coast Guard to lease dock space for two local Coast Guard vessels. These lease payments are the major resource of the fund and amount to approximately \$210,000 per year. The fund also receives moorage fees from several tour boats mooring regularly at the 17th Street Dock Facilities. The City has rebuilt the facility using a Connect Oregon III grant and a loan from the State of Oregon Infrastructure Finance Authority (IFA). The project was completed in the summer of 2013. The loan with IFA will be repaid from the Coast Guard dock lease which is executed for a one year lease with nineteen (19), one (1) year renewal terms beginning October 1, 2013 and ending September 30, 2033.

Long Term Debt

IFA Loan # B11002 for Dock Construction and is a 25 year loan with an interest rate of 4.00%. Payments, beginning December, 2014, are made annually with the final payment due December, 2039. As funds have been available additional principal payments are made on the loan to align the payoff with the anticipated ending date of the Coast Guard dock lease.

Staffing

This budget provides for no staff positions. Staff assistance provided by the Public Works Department is charged to this fund. The Finance Department monitors expenditures and fund balance.

17TH STREET DOCK FUND # 330

				Budget for	Fiscal Year 7/1/1	9 - 6/30/20
<u>Actua</u> FYE 6/30/17	<u>Historical Data</u> al Data FYE 6/30/18	Adopted Budget FYE 6/30/19	Resources and Requirements	Proposed by Budget Officer	Approved by Budget Committee	Adopted by Governing Body
			Resources			
3,738,751 -	3,621,461 (72)	495,300	Beginning Fund Balance Prior Period Adjustment	533,700	533,700	533,700
238,657	250,320	222,950	Intergovernmental	226,190	226,190	226,190
66,492	37,288	65,000	Charge for Services	70,000	70,000	70,000
5,712	8,102	8,400	Interest on Investments	10,700	10,700	10,700
-		<u> </u>	Miscellaneous			
4,049,612	3,917,099	791,650	Total Resources	840,590	840,590	840,590
			<u>Requirements</u>			
			Personnel Services:			
17,245	17,748	35,000	Interfund Wages	35,000	35,000	35,000
0.17	0.17	0.33	FTEs	0.33	0.33	0.33
			Materials and Services:			
5,917	620	10,000	Repair & Maintenance Supplies	10,000	10,000	10,000
13,154	11,305	17,250	Public Utility Services	18,110	18,110	18,110
1,897	15,416 9,875	32,750 20,000	Professional Services Repair & Maintenance Services	74,890 20,000	74,890 20,000	74,890 20,000
	9,015	20,000		20,000	20,000	20,000
20,968	37,216	80,000	Total Materials and Services	123,000	123,000	123,000
			Capital Outlay:			
-	- 102,249	230,000	Improvements Other Than Bldgs Loss on Sale/Conversion of Asset	347,000	347,000	347,000
-	102,249	230,000	Total Capital Outlay	347,000	347,000	347,000
			Debt Service			
-	-	87,550	Principal	93,800	93,800	93,800
50,210	46,810	47,950	Interest	41,770	41,770	41,770
50,210	46,810	135,500	Total Debt Service	135,570	135,570	135,570
			Transfer to Other Funds			
76,500	76,500	76,500	Transfer to Capital Improvement Fund	76,500	76,500	76,500
70,000	70,000	70,000	Transfer to Parks Operation Fund	70,000	70,000	70,000
146,500	146,500	146,500	Total Transfer to Other Funds	146,500	146,500	146,500
-	-	30,950	Contingency	50,000	50,000	50,000
			Accrual Adjustment for:			
193,228	177,701		Depreciation			
428,151	528,224	657,950	Total Expenditures	837,070	837,070	837,070
3,621,461	3,388,875	- 133,700	Unappropriated Ending Fund Balance Reserved for Future Capital Requirements	3,520	3,520	- 3,520
3,621,461	3,388,875	133,700	Total Fund Balance	3,520	3,520	3,520
	3,917,099	791,650	Total Requirements	840,590	840,590	840,590

NOTE: Generally Accepted Accounting Principles (GAAP) require a business-type fund to maintain its budgetary fund balance on a full accrual basis. The fund balances for the June 30, 2017 and 2018 actual data include cash, inventory, accounts receivable and fixed assets. Cash for the 17th Street Dock Fund at June 30, 2017 was \$ 569,747 and at June 30, 2018 was \$ 534,851

		17TH STREET DOCK FUND (330 0000)		
		Personal Services (412 - 415)		
412	2095	Interfund Wages	35,000	
		TOTAL PERSONAL SERVICES FTE	0.33	35,000
		Materials & Services (525 - 660)	0.00	
525	3640	Other Repair & Maintenance Supplies	10,000	
		Sub-total of Repair & Maintenance Supplies		10,000
620	4540	Professional Services	72,000	
		Sub-total of Professional Services		72,000
655 657	5297 5544	Electricity - 17th StreetDock Sanitation - 17th Street Dock	3,675 14,435	
		Sub-total of Public Utilities		18,110
660	5825	General - Repair & Maintenance Services	20,000	
		Sub-total of Repair & Maintenance Services		20,000
665	5875	Dock Lease/Rental	2,890	
		Sub-total of Lease/Rental		2,890
		TOTAL MATERIALS & SERVICES		123,000
		Capital Outlay (730)		
730	6500	Improvements Other than Buildings Parking Lot Floating Dock	230,000 100,000	
		Sub-total Improvements Other than Buildings		330,000
740	6650	Machinery and Equipment	17,000	
		Sub-total Machinery and Equipment		17,000
		TOTAL CAPITAL OUTLAY		347,000

		17TH STREET DOCK FUND (330 0000)		
810 810	6977 6979	<u>Debt Service</u> (810) Oregon Economic Development Department 17th Street Dock Loan #IFA B11002 / Pmt 4 of 25 / Scheduled payoff 12/1/2034 Principal IFA Loan Interest IFA Loan	93,800 41,770	
		Sub-total Debt Service		135,570
		Transfer to Other Fund (850) Transfer to Capital Improvement Fund (Pumper Truck 6 or Transfer to Parks Operation Fund Sub-total Transfer to Other Fund	76,500 70,000	146,500
		Contingent Expenditures (910)		
910	8020	Contingency	50,000	
		Sub-total of Contingency <u>Ending Fund Balance</u> (950)		50,000
950	8520	Unappropriated Ending Fund Balance Reserved for Future Capital Requirements	3,520	
		Sub-total Ending Fund Balance		3,520
		TOTAL 17TH STREET DOCK FUND		840,590



(This page intentionally left blank)

FIDUCIARY FUNDS

FUND: AQUATIC FACILITY TRUST # 401

Basic Objectives

The Aquatic Facility Trust Fund was established by City Council Resolution No. 00-12, adopted on March 20, 2000. This is an expendable trust. The resources are used for the purpose intended by the donor such as aquatic center improvements or equipment purchases and free swim programs. The ending fund balance represents prior year donations made to assist with installing an energy efficient cover for the pool.

During 2010 collections were gathered by Friends of the Aquatic Center to purchase a cover for the pool. Donations were submitted to the City and added to by a donation made in memory of Freda Englund. The total funds restricted for purchase of pool covers is \$ 6,390.

<u>Staffing</u>

The Parks & Community Services Director administers this fund. The Finance Department provides accounting services to this fund.

AQUATIC FACILITY TRUST FUND # 401

Historia	al Data			Budget for	Fiscal Year 7/1/19	- 6/30/20
<u>Historic</u> <u>Actual</u> FYE 6/30/17		Adopted Budget FYE 6/30/19	Resources and Requirements	Proposed by Budget Officer	Approved by Budget Committee	Adopted by Governing Body
			Resources			
6,982	7,051	7,140 500	Beginning Fund Balance	7,300	7,300	7,300
69	109	<u>80</u>	Gifts and Bequests Interest Earnings	- 150	<u>150</u>	- 150
7,051	7,160	7,720	Total Resources	7,450	7,450	7,450
			<u>Requirements</u>			
		1 000	Materials & Services:	4 000	1 000	4 000
	<u>-</u> _	1,330	Fee & Charge Programs	1,060	1,060	1,060
-	-	1,330	Total Expenditures	1,060	1,060	1,060
7,051	7,160	6,390	Ending Fund Balance	6,390	6,390	6,390
7,051	7,160	7,720	Total Requirements	7,450	7,450	7,450

2019/20 Budget Detail Information

	AQUATIC FACILITY TRUST FUND (401 0000)							
670	5895	Materials & Services: Aquatic Facility Fee & Charge	1,060					
		TOTAL MATERIALS & SERVICES		1,060				
950	8520	Ending Fund Balance	—	6,390				
		TOTAL AQUATIC FACILITY TRUST FUND		7,450				

FUND: ASTORIA PUBLIC LIBRARY ENDOWMENT TRUST # 403

Basic Objectives

This fund was established by the adoption of City Council Resolution No. 00-13 on April 17, 2000. The fund accounts for the gift given to the City by Mr. Don A. Goodall who wished to establish an endowment fund in memory of his parents, Harris Allen and Mabel Mae Goodall. The intent was to establish a resource which would grow and provide an additional source of revenue for library needs.

On March 7, 2005, the City Council adopted Resolution No. 05-05 to transfer the assets from the Astor Library Far East, the Library Memorial and the Dorothy Whitney Trust Funds to the Astoria Public Library Endowment Trust Fund. The assets of these fund accounts are utilized in accordance with the original guidelines established by donors.

<u>Staffing</u>

The Library Director administers this fund for the Library. The Finance Department provides accounting services to this fund.

ASTOR PUBLIC LIBRARY ENDOWMENT TRUST FUND # 403

Historica	al Data			Budget for	Fiscal Year 7/1/1	9 - 6/30/20
				Proposed by	Approved by	Adopted by
Actual		Adopted Budget		Budget	Budget	Governing
FYE 6/30/17	FYE 6/30/18	FYE 6/30/19	Resources and Requirements	Officer	Committee	Body
			Resources			
147,072	149,223	146,600	Beginning Fund Balance	146,800	146,800	146,800
1,446	1,859	500	Gifts and Bequests	500	500	500
705	2,286	2,000	Interest Earnings	2,000	2,000	2,000
149,223	153,368	149,100	Total Resources	149,300	149,300	149,300
			<u>Requirements</u>			
			Materials & Services:			
-	-	3,000	Dorothy Whitney Trust Fund	2,000	2,000	2,000
	1,450	34,180	Books Purchased from Endowment	30,380	30,380	30,380
-	1,450	37,180	Total Materials & Services	32,380	32,380	32,380
	3,275	<u> </u>	Capital Outlay	5,000	5,000	5,000
-	4,725	37,180	Total Expenditures	37,380	37,380	37,380
149,223	148,643	111,920	Ending Fund Balance	111,920	111,920	111,920
149,223	153,368	149,100	Total Requirements	149,300	149,300	149,300

2019 / 20 Budget Detail Information

ASTORIA PUBLIC LIBRARY ENDOWMENT FUND (403 0000)					
		Materials and Services (520)			
520	3460	Dorothy Whitney Trust Fund	2,000		
520	3465	Books Purchased with Endowment	30,380		
		TOTAL MATERIALS & SERVICES		32,38	
740	6650	CAPITAL OUTLAY		5,00	
950	8500	ENDING FUND BALANCE	_	111,92	
	TOTAL /	ASTORIA PUBLIC LIBRARY ENDOWMENT FUNI)	149,30	

FUND: CEMETERY IRREDUCIBLE # 408

Basic Objectives

The Cemetery Irreducible Fund was created to receive a portion of each grave sale and is a nonexpendable trust fund. It is governed by City Code section 1.340. The resources of this fund accumulate to provide for perpetual care at the Oceanview Cemetery once all graves have been sold. Interest earned by this fund is used for the operations budgeted in the Maintenance Department of the Parks Operation Fund (#158).

Staffing

This budget provides for no staff positions. The Finance Department monitors fund activity.

CEMETERY IRREDUCIBLE FUND # 408

Budget for Fiscal Year 7/1/19 - 6/						
<u>Historica</u>	al Data					
Astual	Data	Adapte d Dudaat		Proposed by	Approved by	Adopted by
<u>Actual</u> FYE 6/30/17	Data FYE 6/30/18	Adopted Budget FYE 6/30/19	Resources and Requirements	Budget Officer	Budget Committee	Governing Body
FTE 0/30/17	FTE 0/30/10	FTE 0/30/19	Resources and Requirements	Officer	Committee	Бойу
			Resources			
864,354	868,854	885,770	Beginning Fund Balance	893,800	893,800	893,800
4,479	14,918	10,000	Sale of Graves	10,000	10,000	10,000
21			Interest Earnings		<u> </u>	
868,854	883,772	895,770	Total Resources	903,800	903,800	903,800
			<u>Requirements</u>			
868,854	883,772	895,770	Ending Fund Balance	903,800	903,800	903,800
868,854	883,772	895,770	Total Requirements	903,800	903,800	903,800
		<u>.</u>	•			
			2019 / 20 Budget Detail Information			
-			CEMETERY IRREDUCIBLE FUND (408	0000)		
			Ending Fund Balance (950)			
	0.50					
	950	8520	Ending Fund Balance		000 000	
			Reserved for Perpetual Care		903,800	
-			TOTAL CEMETERY IRREDUCIBLE FUND)	903,800	

FUND: PROMOTE ASTORIA # 410

Basic Objectives

The Promote Astoria Fund was established by the adoption of City Council Resolution No. 81-36, on September 8, 1981. This fund was originally created to receive a portion of the transient room tax as required to be paid on the rental of short-term lodging within the City. City Code restricts use of the funds for activities which promote Astoria as a tourist destination. In 1993-94, the City Council approved changing the concept of this fund to promoting the region as a tourist destination.

In accordance with ORS 320.300 and as recognized by Council on June 7, 2004, 46.1% of collected motel taxes are being deposited into the Promote Astoria Fund to promote tourism and tourism facilities as defined by Oregon Laws 2003, Chapter 818.

City Council approved a 2% increase to the Transient Lodging Tax rate from 9% to 11%, beginning January, 2018 with adoption of Ordinance 17-11. HB 2267 placed restrictions on new or increased local lodging taxes so that 70% of new or increased taxes must be used for tourism promotion or tourism related facilities and 30% is unrestricted in use. Ordinance 18-03 provided for distribution of 70% of the 2% increase to Promote Astoria for the purpose of supporting Tourist related facilities maintained and operated by City Parks Departments.

Staffing

This fund provides for no staff positions. The Finance Department monitors expenditures and fund balance.

PROMOTE ASTORIA FUND #410

Historica	al Data			Budget for	Fiscal Year 7/1	/19 - 6/30/20
<u>Actual</u> FYE 6/30/17	Data	Adopted Budget FYE 6/30/19	Resources and Requirements	Proposed by Budget Officer	Approved by Budget Committee	Adopted by Governing Body
			Resources			
873,786	908,334	804,000	Beginning Fund Balance	1,252,000	1,252,000	1,252,000
	107,856	-	Gifts Bequests and Grants	4,000	4,000	4,000
898,146	1,058,745	1,230,100	Motel Tax	1,269,200	1,269,200	1,269,200
19,636	-	-	Intergovernmental Revenues	-	-	
8,010	14,136	12,600	Interest Earnings	25,000	25,000	25,000
-	4	4,000	Miscellaneous	2,550	2,550	2,550
1,799,578	2,089,075	2,050,700	Total Resources	2,552,750	2,552,750	2,552,750
			<u>Requirements</u>			
			Materials & Services			
-	547	5,500	Credit Card Fees	10,000	10,000	10,000
78,047	12,606	25,000	Tourism Promotion	25,000	25,000	25,000
-	35,000	40,000	Astoria Downtown Historic District Association	40,000	40,000	40,000
12,261	668	22,000	Downtown District Parking Enforcement	22,000	22,000	22,000
47,200	50,000	50,000	Arts and Cultural Promotion	63,550	63,550	63,550
5,732	-	-	Citizens Helping in Parks (CHIPS)	-	-	
			Astoria/Warrenton Chamber of Commerce			
125,000	125,000	137,370	Visitor Services	161,930	161,930	161,930
180,750	180,750	198,640	Astoria/Warrenton Chamber LCTC	234,160	234,160	234,160
138,020	134,849	174,650	Tourism Related Facilities	185,680	185,680	185,680
587,010	539,420	653,160	Total Materials & Services	742,320	742,320	742,320
			Capital Outlay			
-	13,000	13,000	Riverwalk - Street Ends	13,000	13,000	13,000
156,518	271,943	350,000	Riverwalk - Track and Trestles	560,000	560,000	560,000
156,518	284,943	363,000	Total Capital Outlay	573,000	573,000	573,000
			Debt Service			
146,248	-	-	Heritage Square Principal Payment	-	-	
1,468		<u> </u>	Heritage Square Interest Payment	<u> </u>		
147,716	-	-	Total Debt Service	-	-	
			Transfers Out			
	116,700	360,350	Parks Operations - Tourist Facilities	320,200	320,200	320,200
-	116,700	360,350	Total Transfers Out	320,200	320,200	320,200
		200,000	Contingent Expenditures	350,000	350,000	350,000
891,244	941,063	1,576,510	Total Expenditures	1,985,520	1,985,520	1,985,520
908,334	1,148,012	474,190	Ending Fund Balance	567,230	567,230	567,230
1,799,578	2,089,075	2,050,700	Total Requirements	2,552,750	2,552,750	2,552,750

		PROMOTE ASTORIA FUND (410 0000)		
		Materials & Services		
675	5925	Credit Card Fees	10,000	
678	6085	Tourism Promotion Tourism Advertising Tourism Promotion Miscellaneous	5,000 20,000	10,000
		Sub-total Tourism Promotion		25,000
678	6086	Downtown District Parking Enforcement		22,000
678	6087	Arts and Cultural Community Grants		63,550
678	6089	Astoria Downtown Historic District Assoc		40,000
678	6090	Astoria/Warrenton Chamber of Commerce Visitor Services		161,930
678	6095	Astoria/Warrenton Chamber of Commerce Lower Columbia Tourism Committee		234,160
678	6091	Tourism Related Facilities Mowing, Care & Maint Mowing, Care & Maint - Riverwalk Mowing, Care & Maint - Smith Point Mowing, Care & Maint - Portal Parks Mowing, Care & Maint - People Park Mowing, Care & Maint - Fort Astoria Park Mowing, Care & Maint - 9th & Astor Park Mowing, Care & Maint - 15th St Triangle Mowing, Care & Maint - 15th St Triangle Mowing, Care & Maint - 11th St, Doughboy, Shivley & 39th - Alderbrook on Riverwalk Mowing, Care & Maint - 8th, 17th, 6th St Pier and West Bond Triangle	29,770 22,050 12,130 8,820 8,820 7,720 6,620 0 25,830 0 13,230	
678 678 678 678 678 678 678	6092 6093 6094 6098 6096 6097 6097	 Electricity for Tourism Related Facilities Electricity - 16th Street Electricity - Coxcomb Hill Column Electricity - 1153 Duane / Heritage Square Electricity - Other Rest Room Maintenance Services Downtown and Doughboy Restrooms Tapiola and Evergreen Restrooms 9th & Astor, 15th & Marine Temp Restrooms 	3,800 4,725 3,400 9,345 15,120 7,000 7,300	
		Sub-total for Tourism Related Facilities		185,680

		Sub-total Materials and Services		742,320
730 730	6500 6500	<u>Capital Outlay</u> Improvements Other than Buildings Riverwalk, Track & Trestles Riverwalk Street Ends Capital	560,000 13,000	
		Sub-total Capital Outlay		573,000
850	7542	<u>Transfers Out</u> To Parks Operations - Tourist Facilities	320,200	
		Sub-total Transfer Out		320,200
		Contingent Expenditures		
910	8020	Contingent Expenditures	350,000	
		Sub-total of Contingent Expenditures		350,000
		Ending Fund Balance		
950	8520	Ending Fund Balance	567,230	
		Sub-total of Ending Fund Balance		567,230
		TOTAL PROMOTE ASTORIA FUND		2,552,750

Arts and Cultural Community Grants:

Organization	Requests	Subcommittee Recommendations
Astoria Arts and Movement	3,000	3,000
Astoria Ferry Group	7,500	7,500
Astoria Regatta Association	15,000	15,000
Astoria Scandinavian Heritage Association	5,000	5,000
Astor Street Opry	5,000	5,000
Astoria Visual Arts	3,500	3,500
Little Ballet Theatre	4,200	4,200
Lower Columbia Q Center	5,000	5,000
Partners for the Performing Arts Center	6,500	6,500
Pier Pressure Productions	5,000	5,000
Tillicum Foundation/KMUN	3,850	3,850
	63,550	63,550

FUND: LOGAN MEMORIAL LIBRARY TRUST # 412

Basic Objectives

The Logan Memorial Library Trust was established by City Council Resolution No. 98-18, adopted on June 1, 1998 to account for the proceeds from the Lorens F. Logan Estate and any other contributions. The City of Astoria was a longstanding beneficiary of the Lorens F. Logan estate. Mr. Logan was the grandson of former Astoria Mayor Dr. W. C. Logan. During FYE June 30, 1999, the last living beneficiary of the trust died and the assets distributed to beneficiaries. The City received a bequest of stock and investments valued at approximately \$620,000. Under Oregon State Law, municipalities cannot hold stock or be shareholders in private companies, so the assets were liquidated. The bequest was specifically designated for future library construction.

During FYE June 30, 2010, legal action was taken through the "cy pres" process to modify the trust for use of extensive remodeling of the current Astoria library building. The remodeling of the library shall be accompanied by a renaming of the library to "Logan Memorial Library".

Staffing

The Library Director administers this fund. The Finance Department provides accounting services to this fund.

LOGAN MEMORIAL LIBRARY TRUST FUND # 412

Historia	al Data			Budget for	Fiscal Year 7/1/1	9- 6/30/20
<u>Historic</u> <u>Actual</u> FYE 6/30/17		Adopted Budget FYE 6/30/19	Resources and Requirements	Proposed by Budget Officer	Approved by Budget Committee	Adopted by Governing Body
			Resources			
867,452	875,966	887,770	Beginning Fund Balance Gifts and Bequests	908,200	908,200	908,200
8,514	13,542	15,980	Interest Earnings	18,200	18,200	18,200
875,966	889,508	903,750	Total Resources	926,400	926,400	926,400
			<u>Requirements</u>			
		903,750	Capital Outlay	926,400	926,400	926,400
		<u> </u>	Contingency	<u> </u>	<u> </u>	
-	-	903,750	Total Expenditures	926,400	926,400	926,400
875,966	889,508	<u> </u>	Ending Fund Balance	<u> </u>	<u> </u>	<u> </u>
875,966	889,508	903,750	Total Requirements	926,400	926,400	926,400

2019 / 20 Budget Detail Information

 LOGAN MEMORIAL LIBRARY TRUST FUND (412 0000)							
		Materials and Services					
730	6500	CAPITAL OUTLAY	926,400				
910	8020	CONTINGENCY	-				
950	8520	ENDING FUND BALANCE					
		TOTAL LOGAN MEMORIAL TRUST FUND	926,400				

FUND: LIBRARY RENOVATION FUND # 414

Basic Objectives

The Library Renovation Fund was established by City Council Resolution No. 15-02, adopted on January 5, 2015 as an expendable trust fund for gifts designated for renovation of the Astoria Public Library. \$7,400 was received from the Estate of Ruth Jensen who was a dedicated friend of the public library and a school librarian devoted to the success of children everywhere to read well and succeed in school and in life. The Jensen bequest was specifically designated for furnishing the children's area in the renovated library.

Staffing

The Library Director administers this fund. The Finance Department provides accounting services to this fund.

Historia	al Data			Budget for Fiscal Year 7/1/19 - 6/30/20		
<u>Historical Data</u> <u>Actual Data</u> FYE 6/30/17 FYE 6/30/18		Adopted Budget FYE 6/30/19	Resources and Requirements	Proposed by Budget Officer	Approved by Budget Committee	Adopted by Governing Body
			Resources			
7,415	7,488	7,590	Beginning Fund Balance Gifts and Bequests	7,800	7,800	7,800
73	116	140	Interest Earnings	200	200	200
7,488	7,604	7,730	Total Resources	8,000	8,000	8,000
			<u>Requirements</u>			
		7,730	Capital Outlay	8,000	8,000	8,000
<u>-</u>			Contingency			
-	-	7,730	Total Expenditures	8,000	8,000	8,000
7,488	7,604	<u> </u>	Ending Fund Balance	<u> </u>	<u> </u>	<u> </u>
7,488	7,604	7,730	Total Requirements	8,000	8,000	8,000

LIBRARY RENOVATION FUND # 414

2019 / 20 Budget Detail Information

LIBRARY RENOVATION FUND (414 0000)						
		Materials and Services				
730	6500	CAPITAL OUTLAY	8,000			
910	8020	CONTINGENCY	-			
950	8520	ENDING FUND BALANCE				
	8,000					

DETAIL & STATISTICAL SECTION

		Summa	/ of Astoria, Oregon ry of Interfund Transfers 3eginning July 1, 2019		
Transfers From:			Transfers To:		
General Fund Non & Interdepartmental Unemployment Fund UAP Transfer to PW Emergency Communications Fund Parks/Aquatic Fund Special Police Projects Fund	6,000 10,000 443,912 1,111,110 1,400		General Fund From Building Inspection Fund From Emergency Communication Fund From Local Improvement Debt Service Fund From Public Works Fund	20,800 25,000 101,490 414,600	
Public Works Fund Subtotal General Fund	30,000	1,602,422	Subtotal General Fund		561,890
			Linear laws of Fund		0.000
Building Inspection Fund		20,800	Unemployment Fund		6,000
Emergency Communication Fund Local Improvement Debt Service Fund General Fund Public Works	101,490 48,960	25,000	Capital Improvement Fund From 17th Street Dock Fund Subtotal Capital Improvement Fund	76,500	76,500
	40,900	450.450			70,000
Subtotal General Fund State Tax Street Fund	625 000	150,450	Emergency Communications Fund From General Fund From Public Works Fund	443,912 6,200	
Public Works Fund - Streets Subtotal State Tax Street Fund	635,000	635,000	Subtotal Emergency Communications Fund		450,112
Public Works Improvement Fund Public Works Capital Reserve Fund Subtotal Public Works Improvement Fund	300,000	300,000	Special Police Project Fund Parks Operation Fund From General Fund From 17th Street Dock From Promote Astoria	1,111,110 70,000 320,200	1,400
Combined Sewer Overflow (CSO) Debt Service Fund Public Works Improvement Fund Public Works Fund Sanitation Subtotal CSO Debt Service Fund	75,000 75,000	150,000	Subtotal Parks Operations Fund Public Works Improvement Fund From CSO Debt Service Fund From PW Sewer From PW Water	75,000 629,310 629,310	1,501,310
Public Works Fund Sewer Water	798,250 881,170		Subtotal Public Works Improvement Fund		1,333,620
Subtotal Public Works Fund		1,679,420	Public Works Capital Reserve Fund		300,000
17th Street Dock Parks Operation Fund Capital Improvement Fund Subtotal 17th Street Dock Promote Astoria	70,000 76,500	146,500	Public Works Fund Public Works Sewer Surcharge Trsfr Public Works Fund Sanitation Public Works Fund Utility Assistance Program Public Works Fund Streets Local Improvement Debt Service Fund	75,000 30,000 10,000 635,000 48,960	
Parks Operation Fund	320,200				
Subtotal Promote Astoria	-	320,200	Subtotal Public Works		798,960
TOTAL TRANSFERS FROM:		5,029,792	TOTAL TRANSFERS TO:		5,029,792

City of Astoria, Oregon

Schedule of Tax Levies Imposed

Estimated 2019-20	<u>\$ 6,633,985</u>	\$ 6,633,985	
Actual 2018-19	\$ 6,441,585	\$ 6,441,585	
Actual 2017-18	\$ 6,193,985	\$ 6,193,985	
Levy Description	General Fund	Total	

property values by the permanent tax rate. In order to project a property tax revenue for 2019-20, a projected the City of Astoria. The tax to be imposed on tax payers in Astoria is calculated by multiplying the assessed assessed value of \$ 819,456,119 was used. The assessed value for 2018-19 was \$ 786,104,584. The 2019-20 In the property tax system, the Oregon Department of Revenue calculated a permanent tax rate of \$8.1738 for value represents a 3 % increase to the posted County valuation for FY 2018-19.

The budget committee authorized a levy of the full permanent rate of \$8.1738.

City of Astoria, Oregon Property Tax Levies and Collections Last Ten Fiscal Years

		Current	Percentade	Delinauent	Total	Percentage of Total Tax	Percentage of Total Tax Outstanding	Percentage of Delinguent
Year	Total	Тах	of Tax Levy		Тах	Collections	Delinquent	Taxes to
Ended	Tax Levy	Collections	Collected	Collections	Collections	to Tax Levy	Taxes	Tax Levy
6/30/08	5,914,715	5,463,408	92.37%	218,104	5,081,512	90.06%	167,106	2.83%
6/30/10	6,154,012	5,643,969	91.71%	255,330	5,899,299	95.86%	226,515	3.68%
6/30/11	6,055,905	5,573,151	92.03%	309,818	5,882,969	97.14%	253,737	4.19%
6/30/12	6,206,944	5,724,294	92.22%	234,786	5,959,080	96.01%	334,157	5.38%
6/30/13	6,241,010	5,770,406	92.46%	246,299	6,016,705	96.41%	352,030	5.64%
6/30/14	6,218,028	5,790,305	93.12%	339,363	6,129,668	98.58%	302,144	4.86%
6/30/15	6,490,166	6,072,483	93.56%	291,161	6,363,644	98.05%	256,195	3.95%
6/30/16	6,774,006	6,362,786	93.93%	261,398	6,624,184	97.79%	231,912	3.42%
3/30/17	7,094,036	6,673,006	94.07%	223,670	6,896,676	97.22%	237,536	3.35%
6/30/18	7,402,292	6,973,552	94.21%	226,326	7,199,878	97.27%	222,137	3.00%

Source: Clatsop County Tax Assessor

APPENDIX

THE BUDGET PROCESS

The budget for the City of Astoria is implemented on July 1 of each year. The process begins in December, when the Finance Department distributes preliminary budget estimate forms to each department. Each department head prepares and submits estimated budget figures for the coming year, and submits them to the City Manager.

After budget estimates are prepared, the Finance Department enters the figures on Detail Budget sheets. Each department head meets with the City Manager and Finance Director to review and answer questions about specific line items. Budgeted amounts are refined during these meetings.

In the next step, the finalized expense figures are transferred to the Proposed Budget Document pages in a spreadsheet format. They are combined with projected revenue and resource information to obtain the Proposed Budget, which is presented to the Budget Committee.

By state law, the Budget Committee is comprised of the five members of the City Council (the governing body) and an equal number of citizens at large. Members of the Budget Committee are provided with background and supplemental information to assist them during the process.

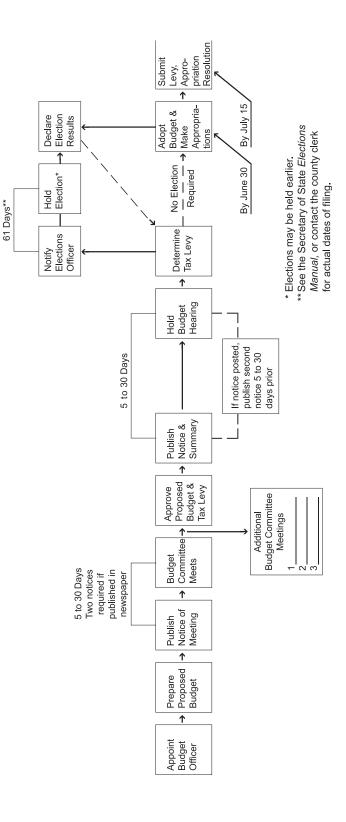
The first formal meeting of the Budget Committee includes a public hearing. Anyone wishing to present ideas or programs for which City funding is sought may make a presentation to the Budget Committee. The Committee sets several work sessions to review and/or revise the figures as presented in the Proposed Budget.

After the Budget Committee approves the Proposed Budget, a summary of the Approved Budget is published in the newspaper. Copies of the complete Approved Budget document are made available to the public at City Hall. Published legal notices also notify the public of the date on which the Approved Budget is submitted to the City Council for consideration at a public hearing. After the hearing, the City Council considers a resolution which adopts the budget, makes appropriations and levies taxes or sets a tax rate to cover the cost of the budgeted items. After this resolution is adopted by the City Council, the budget is filed with the County Clerk, and the County Tax Assessor.

During the year, the City Council may authorize transfers of appropriations within a fund by resolution. This allows for contingency or other unexpended funds to be used for unexpected expenses. With a few strictly-controlled exceptions, if extra revenue is received or needed, a supplemental budget must be adopted. This requires that the normal budget process be followed, with publication notices and a hearing before the City Council. A supplemental budget must be filed in the same manner as the regular budget.

The following graphic illustrates the flow of the budget process. Following the graphic is the City's budget calendar for the 2018-19 budget preparation process that shows the dates used to meet each step of the process graphic:

The Budget Process





(This page intentionally left blank)

Glossary of the Division of Accounts

The following definitions are found in alphabetical order under four separate headings for: Personal Services; Materials & Services; Capital Outlay; and Other.

PERSONAL SERVICES:

Personal Services includes expenditures for salaries, wages and related employee benefits provided for all persons employed by the City:

Extra Help

Includes expenditures for wages provided to all persons employed by the City on a part-time or temporary basis.

FICA Taxes

Includes employer's share of social security taxes paid on the total compensation earned by each person employed by the City. The current rate is 7.65%.

FLSA Overtime

The Federal Fair Labor Standards Act (FLSA) requires the payment of overtime when an employee works more than 40 hours per week. Astoria firefighters work a 24-hour shift schedule which requires the payment of FLSA overtime.

Holiday Pay

Includes expenditures for overtime, provided for all public safety personnel, in lieu of time off on a holiday.

Holiday Pay Overtime

Includes expenditures for overtime, provided for some personnel required to work overtime on a holiday in lieu of time off.

Insurance

Includes employer contributions for medical, dental, life and long-term disability insurance provided for all persons employed full-time.

Interfund Wages

Includes expenditures in all funds except Public Works, for all personal services, provided by persons employed by Public Works, for other funds of the City.

Overtime

Includes all compensation paid for work in excess of 8 hours in a day or 40 hours in a week, or for call back time, to all persons employed by the City.

Regular Salaries

Includes expenditures for salaries and wages of all regular full and part-time employees of the City.

Retirement Contributions

Includes employer contributions and employee mandatory contributions for all regular full- and part-time employees after 6 months and 600 hours of employment. Temporary employees may be covered if they meet PERS membership criteria for hours worked in a period of time.

Workers' Compensation

Includes employer contributions for workers' compensation insurance on all persons employed by the City.

MATERIALS & SERVICES

The Materials & Services section of the budget contains amounts to be spent for goods and services used in day-to-day operations and activities.

Advertising

Expenses for the cost of advertising in newspapers, etc.

Conferences, Meetings & Travel

Expenses incurred by employees who attend conferences and meetings related to their work duties. Also includes motor pool charges, freight and express charges, and messenger service charges.

Communication

Telephone and postage expenses.

Fee & Charge Programs

Expenses incurred for Parks & Recreation recreational and cultural special events, such as trips to plays outside of the Astoria area. The cost of each trip is generally borne by the participants who pay a fee that includes the event ticket and transportation. Also includes special programs at the Astoria Aquatic Center.

Insurance

All insurance other than that related to Personal Services. This includes liability and property insurance.

Memberships & Dues

Membership fees and dues for professional and associate groups.

Miscellaneous

Court costs and investigations, judgments and damages, information and credit services, taxes, laundry and other contractual services not otherwise classified above.

Office Supplies

Office stationery, forms, maps and other common office supplies.

Operating Supplies

Agricultural supplies, chemicals, drugs, medicines, laboratory supplies, cleaning and sanitation supplies, feed for animals, food for human consumption, fuel, oil, and lubricants, household and industrial supplies, clothing, books and computer software.

Printing & Binding

The cost of printing and binding items required to maintain operations. This may include forms, brochures, manuals and other documents such as the budget and annual report.

Professional Services

Accounting and auditing, management consulting, engineering and architectural services, special legal services, medical, dental and hospital and other professional services.

Projects Funded by Grants

Funds are budgeted here for projects that will be accomplished if anticipated grant monies are received.

Public Utility Services

Natural gas, electric and refuse service.

Rentals

Rental of land, buildings, or machinery and equipment.

Repair & Maintenance Services

Repair and maintenance of buildings, structures, improvements and equipment which is <u>not</u> done by City employees.

Repair & Maintenance Supplies

Building materials and supplies, paints and painting supplies, structural steel, iron and related metals, plumbing supplies, electrical supplies, motor vehicle repair materials and supplies, and other repair and maintenance supplies.

Small Tools & Minor Equipment

Items of small tools and equipment which would not be consumed or materially altered when used, but which cost less than \$100, excluding electronic equipment which must be included in Capital Outlay.

Training

Schools and workshops that enhance or maintain skills or knowledge which employees need to remain current in the technology of their position requirements.

CAPITAL OUTLAY:

Capital Outlay includes outlays that result in the acquisition of or addition to fixed assets. They are classified as follows:

Buildings Improvements other than buildings Land Machinery and equipment costing more than \$100

OTHER CLASSIFICATIONS:

Some funds may have one or more of the following account categories:

Beginning Fund Balance – Prior Year Actual Basis

A fund balance that may include the net available of cash, fixed assets, value of inventory, accounts receivable and liabilities of the fund as stated in the financial statements according to Generally Accepted Accounting Principles.

Beginning Fund Balance – Budgetary Basis

All funds are proposed with the estimated cash balance in the fund at the beginning of a fiscal year. This cash balance may differ significantly from the prior year actual ending fund balance.

Contingent Expenditures

An undesignated appropriation to accommodate unanticipated expenditures that become known after the budget is adopted. Funds are transferred to the appropriate department/fund by resolution of the City Council.

Debt Service

Expenditures for repayment of principal and interest on bonds and loans.

Ending Fund Balance

The appropriation budgeted to remain in a fund at June 30. This amount is carried over as the Beginning Fund Balance for the next fiscal year to allow for continued operations until budgeted revenues are received.

Loan Disbursements

The loan of grant proceeds to qualified owners of low income property to make improvements to maintain and improve the housing stock available to low income residents.

Special Payments

Extraordinary expenses not normally associated with fund budgeting. Specifically, these include payments from a revolving loan program to local businesses for improvement projects.

Transfers to Other Funds

Funds transferred from one fund to another to pay for the cost of services provided by the receiving fund.